

US00D688539S

(12) **United States Design Patent**
Kassouni

(10) **Patent No.:** **US D688,539 S**

(45) **Date of Patent:** **** Aug. 27, 2013**

(54) **GARDEN PLANT SUPPORT**

(76) Inventor: **Van M. Kassouni**, Grand Rapids, MI
(US)

(**) Term: **14 Years**

(21) Appl. No.: **29/424,527**

(22) Filed: **Jun. 13, 2012**

(51) **LOC (9) Cl.** **11-02**

(52) **U.S. Cl.**
USPC **D8/1; D6/403**

(58) **Field of Classification Search**
USPC D6/403-405, 556-558; D8/1;
D11/143-156, 164; D19/77, 80, 81, 84;
D25/100; D26/9-11, 16, 19; D34/1, 2, 4-6;
D99/5, 19; 47/17, 32.4, 32.5, 33, 39, 41.01,
47/41.1, 41.11-41.15, 44-47, 65, 65.5, 65.9,
47/66.1, 66.6, 66.7, 67-71

See application file for complete search history.

(56) **References Cited**

U.S. PATENT DOCUMENTS

527,911	A	10/1894	Watkins	
3,805,340	A	4/1974	Bush et al.	
4,005,548	A	2/1977	Nahon	
4,110,951	A	9/1978	Padrun	
4,483,098	A	11/1984	Anderson	
D285,409	S *	9/1986	Lemkin et al.	D8/1
4,655,000	A	4/1987	Swick et al.	
5,056,198	A	10/1991	Viglione	
5,253,768	A	10/1993	Traversa et al.	
5,473,796	A	12/1995	Fusillo	
D378,439	S *	3/1997	Gary et al.	D8/1
5,640,802	A	6/1997	Elliott	
D402,396	S	12/1998	Protz, Jr.	
5,913,477	A	6/1999	Dean	
6,234,444	B1	5/2001	Haddad	
6,718,691	B2	4/2004	Taylor	
7,188,448	B2	3/2007	Sedlacek	
D666,021	S *	8/2012	Tremblay	D6/405
2004/0068925	A1	4/2004	Puspurs	
2005/0039391	A1	2/2005	Morse	

2007/0266627	A1	11/2007	Shelton
2010/0313472	A1	12/2010	Kassouni
2010/0325950	A1	12/2010	Kassouni

FOREIGN PATENT DOCUMENTS

JP	406335326	12/1994
JP	2001299107	10/2001
JP	03143858	7/2008
KR	2019960004030	5/1996
KR	2019990041593	12/1999

* cited by examiner

Primary Examiner — Garth Rademaker

(74) *Attorney, Agent, or Firm* — Gardner, Linn, Burkhardt & Flory, LLP

(57) **CLAIM**

The ornamental design for a garden plant support, as shown and described.

DESCRIPTION

FIG. 1 is a perspective view of a garden plant support in accordance with the present invention, shown in use between a pair of supports;

FIG. 2 is a perspective view of the garden plant support of FIG. 1;

FIG. 3 is a side elevation of the garden plant support of FIGS. 1 and 2;

FIG. 4 is an opposite side elevation of the garden plant support of FIGS. 1 and 2;

FIG. 5 is an end elevation of the garden plant support of FIGS. 1 and 2;

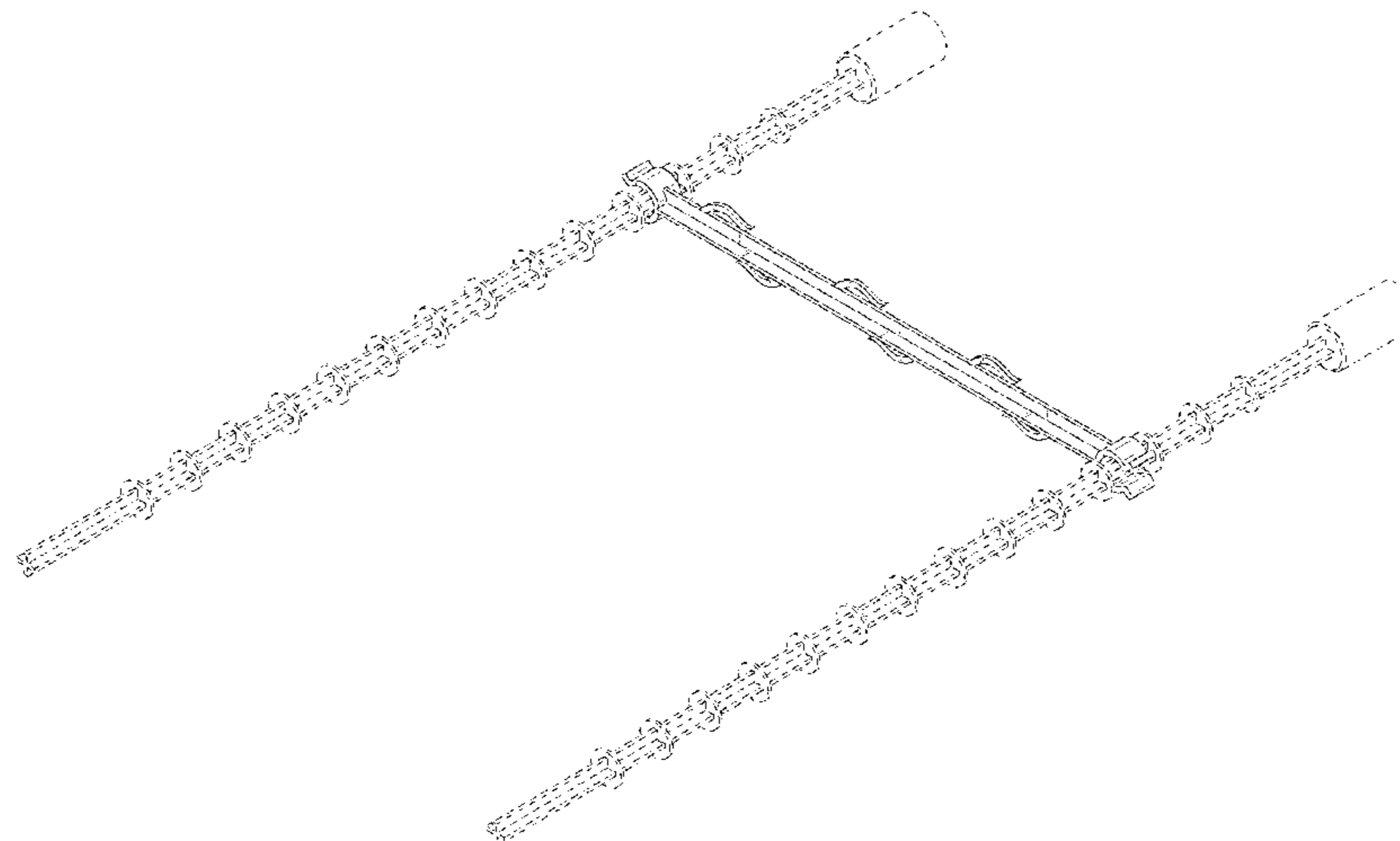
FIG. 6 is an opposite end elevation of the garden plant support of FIGS. 1 and 2;

FIG. 7 is a top plan view of the garden plant support of FIGS. 1 and 2; and,

FIG. 8 is a bottom plan view of the garden plant support of FIGS. 1 and 2.

The broken lines in FIG. 1 depict environmental subject matter only and form no part of the claimed design.

1 Claim, 5 Drawing Sheets



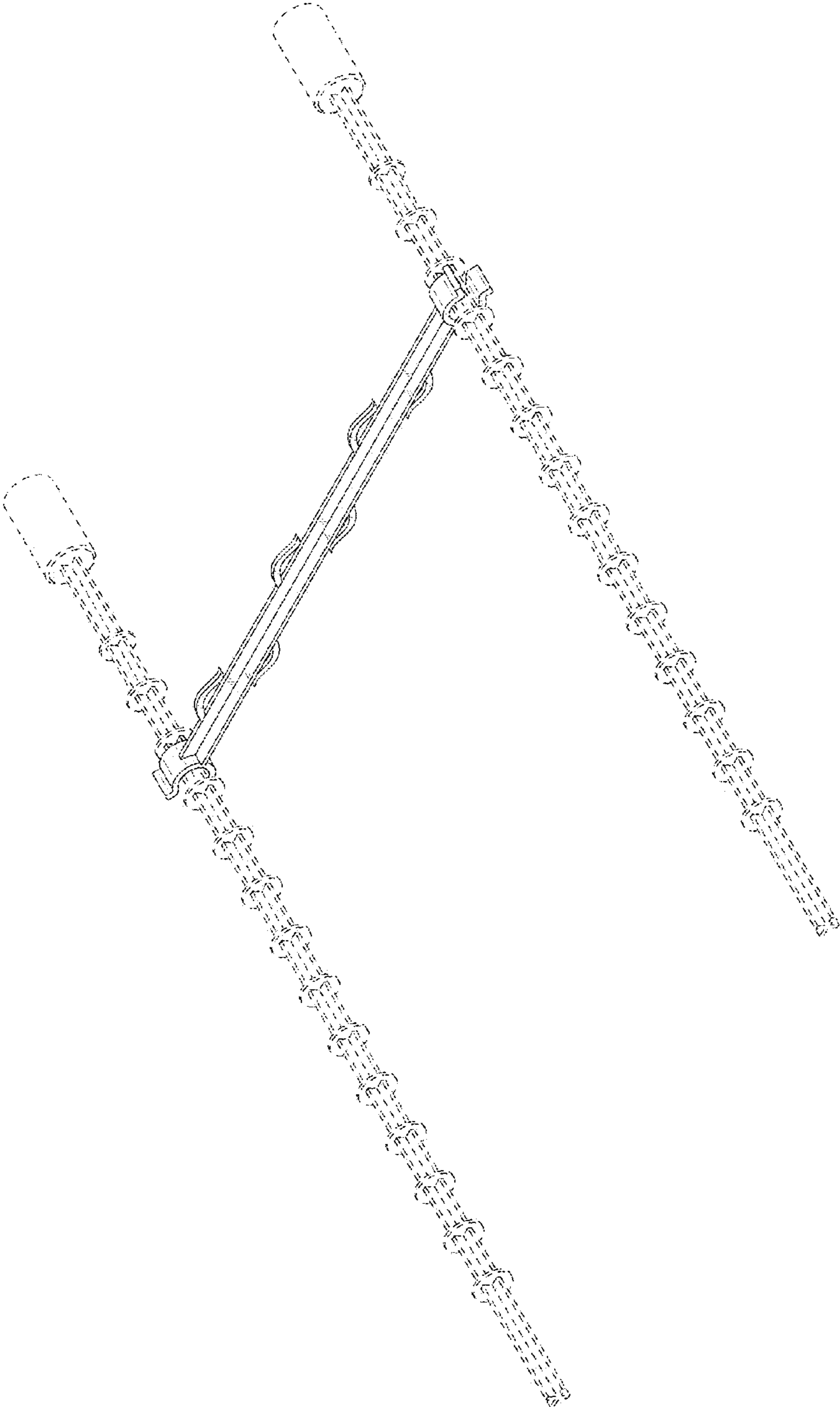


FIG. 1

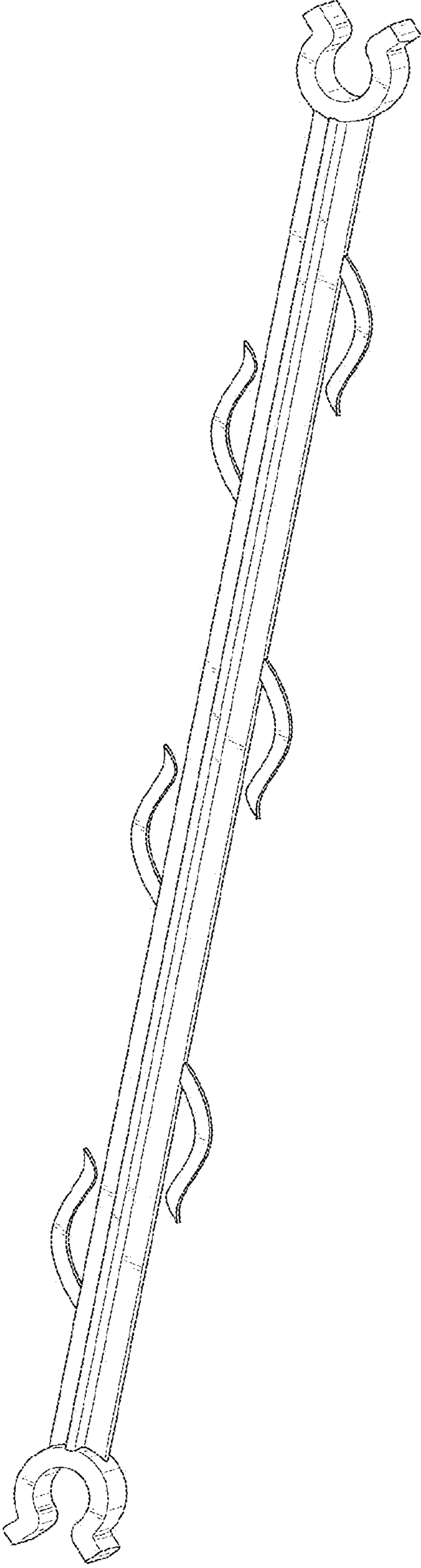


FIG. 2

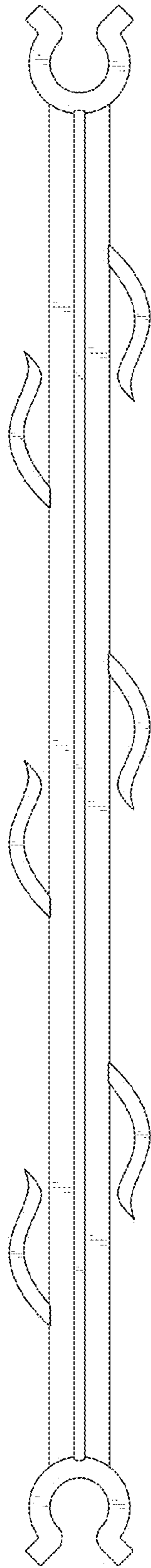


FIG. 3

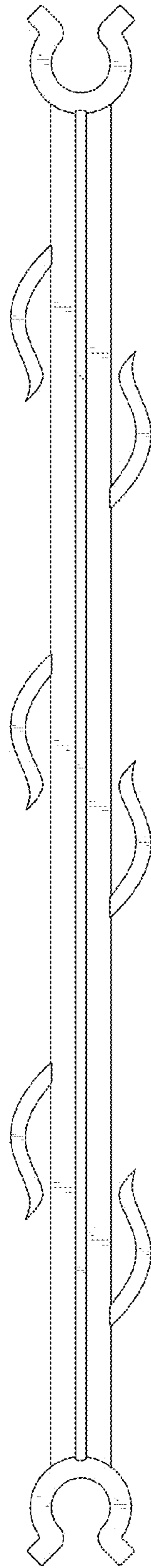


FIG. 4

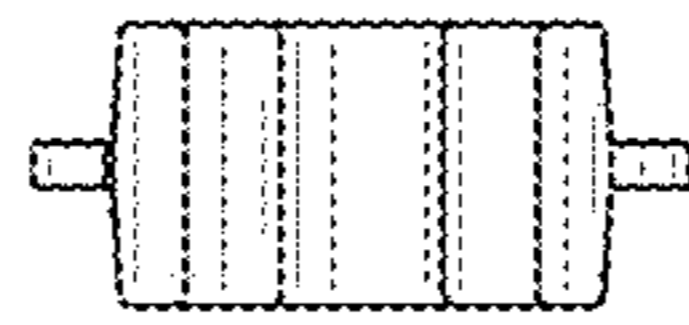


FIG. 6

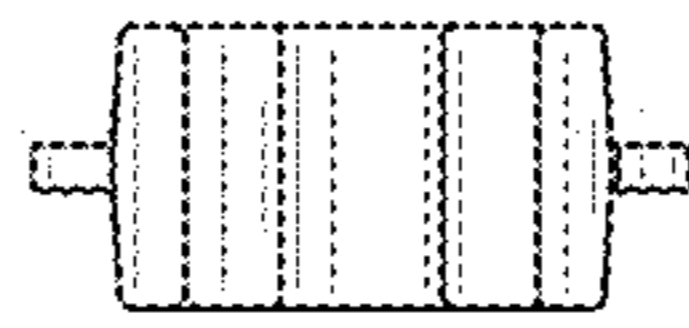


FIG. 5

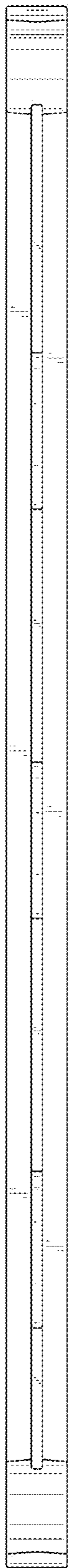


FIG. 7

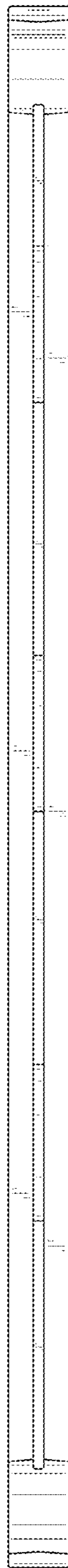


FIG. 8