



US00D688429S

(12) **United States Design Patent**
Meda et al.

(10) **Patent No.:** **US D688,429 S**

(45) **Date of Patent:** **** Aug. 20, 2013**

(54) **DOOR FOR A LAUNDRY APPLIANCE**

(75) Inventors: **Samuele Meda**, Porcia (IT); **Jan Ctvrtnik**, Porcia (IT)

(73) Assignee: **Electrolux Home Products Corporation N.V.** (BE)

(**) Term: **14 Years**

(21) Appl. No.: **29/422,649**

(22) Filed: **May 22, 2012**

(30) **Foreign Application Priority Data**

Nov. 22, 2011 (EM) 001950635-0013
Nov. 22, 2011 (EM) 001950635-0014

(51) **LOC (9) Cl.** **15-05**

(52) **U.S. Cl.**
USPC **D32/25**

(58) **Field of Classification Search**
USPC D32/1, 5-10, 25; 68/3 R, 5 R, 12.01,
68/212; 34/523-524

See application file for complete search history.

(56) **References Cited**

U.S. PATENT DOCUMENTS

D178,004 S * 6/1956 Nadherney D32/6
D191,918 S * 12/1961 Stern D32/8
D477,898 S * 7/2003 Geyer D32/6
D501,966 S 2/2005 Hwang
D506,045 S 6/2005 No et al.
D515,260 S 2/2006 Ha et al.
D517,255 S 3/2006 Kim et al.

D517,257 S 3/2006 Kim et al.
D524,001 S 6/2006 Carey et al.
D542,986 S 5/2007 Crookshanks
D544,157 S 6/2007 Crookshanks
D549,894 S * 8/2007 Wilday D32/6
D563,062 S * 2/2008 Eicher et al. D32/6
D565,809 S * 4/2008 Eicher et al. D32/6
D575,643 S * 8/2008 Florio D9/529
D592,367 S 5/2009 Crookshanks
D613,009 S * 3/2010 DeSalvo et al. D32/6
D616,163 S * 5/2010 Nam et al. D32/25
D618,866 S * 6/2010 Lee D32/6
D618,871 S * 6/2010 DeSalvo et al. D32/25
D622,918 S * 8/2010 Choi et al. D32/25
D653,822 S * 2/2012 Geyer et al. D32/6
D659,307 S * 5/2012 Geyer et al. D32/6

* cited by examiner

Primary Examiner — T. Chase Nelson

Assistant Examiner — Kathleen M Sims

(74) *Attorney, Agent, or Firm* — Banner & Witcoff, Ltd.

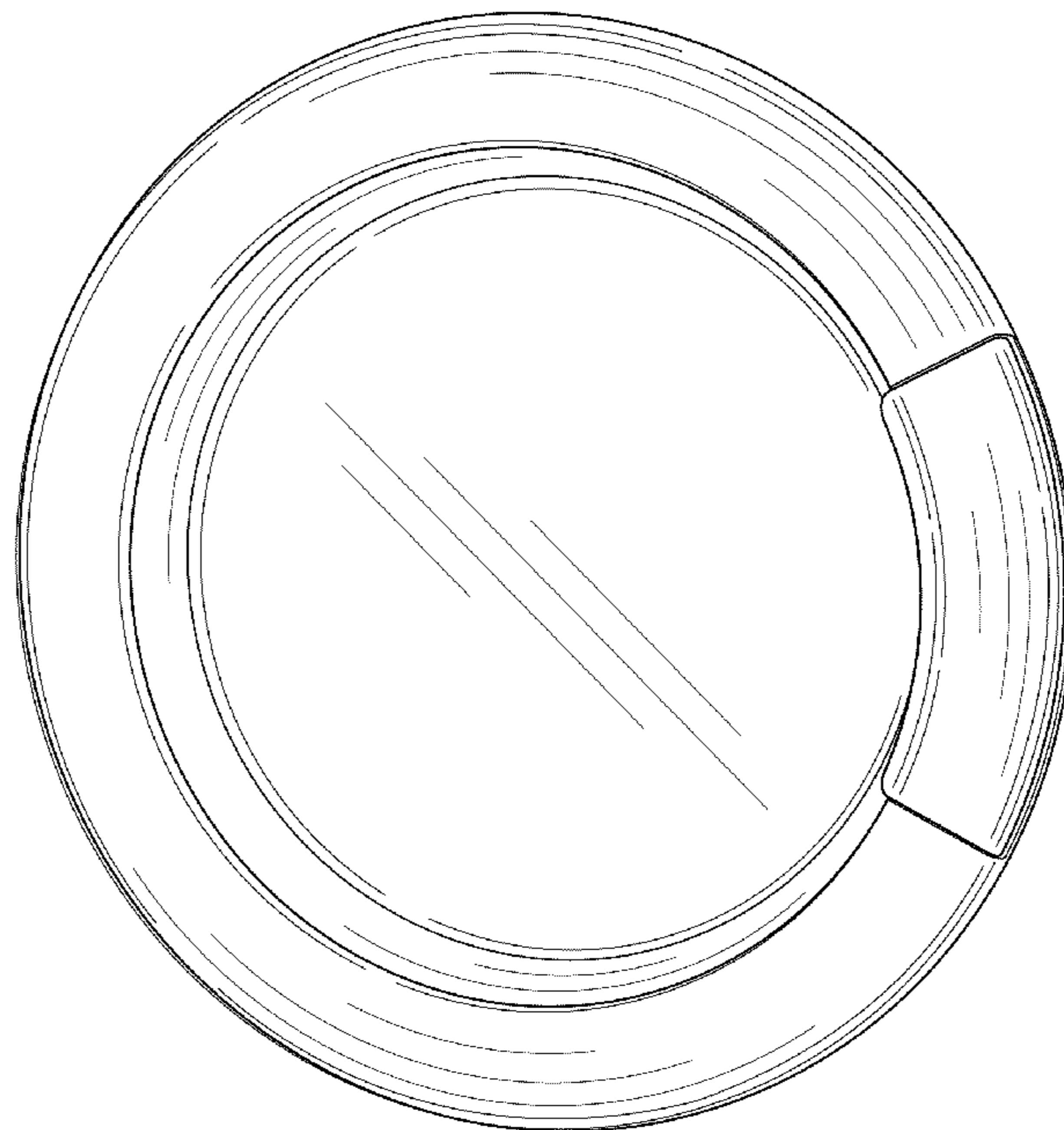
(57) **CLAIM**

The ornamental design for a door for a laundry appliance, as shown and described.

DESCRIPTION

FIG. 1 is a first perspective view of a door for a laundry appliance showing our new design; FIG. 2 is a front view thereof; and, FIG. 3 is a second perspective view thereof. The broken line showing of the rear edge of the door and a recessed handle region is for environmental purposes only and forms no part of the claimed design.

1 Claim, 3 Drawing Sheets



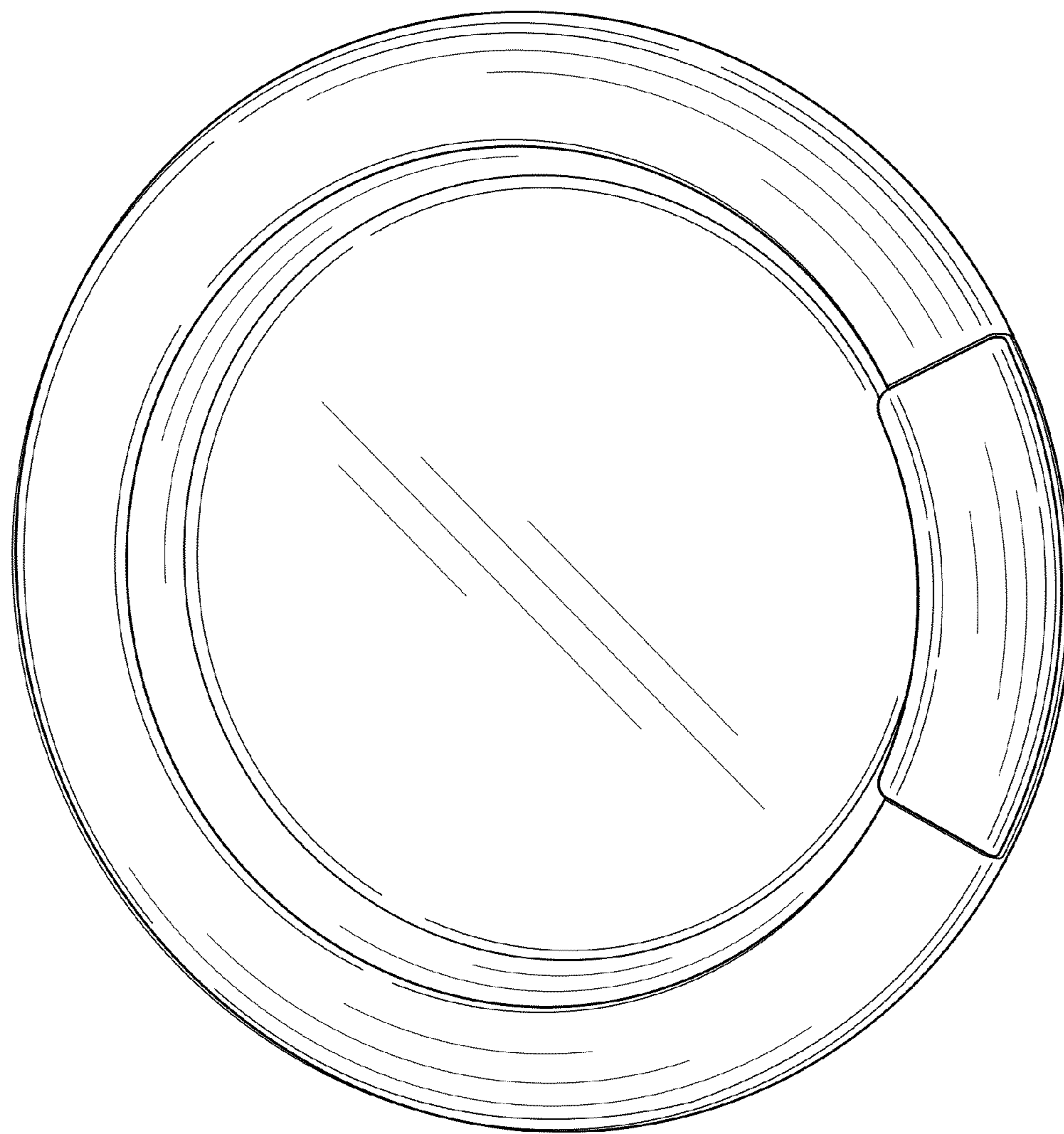


FIG. 1

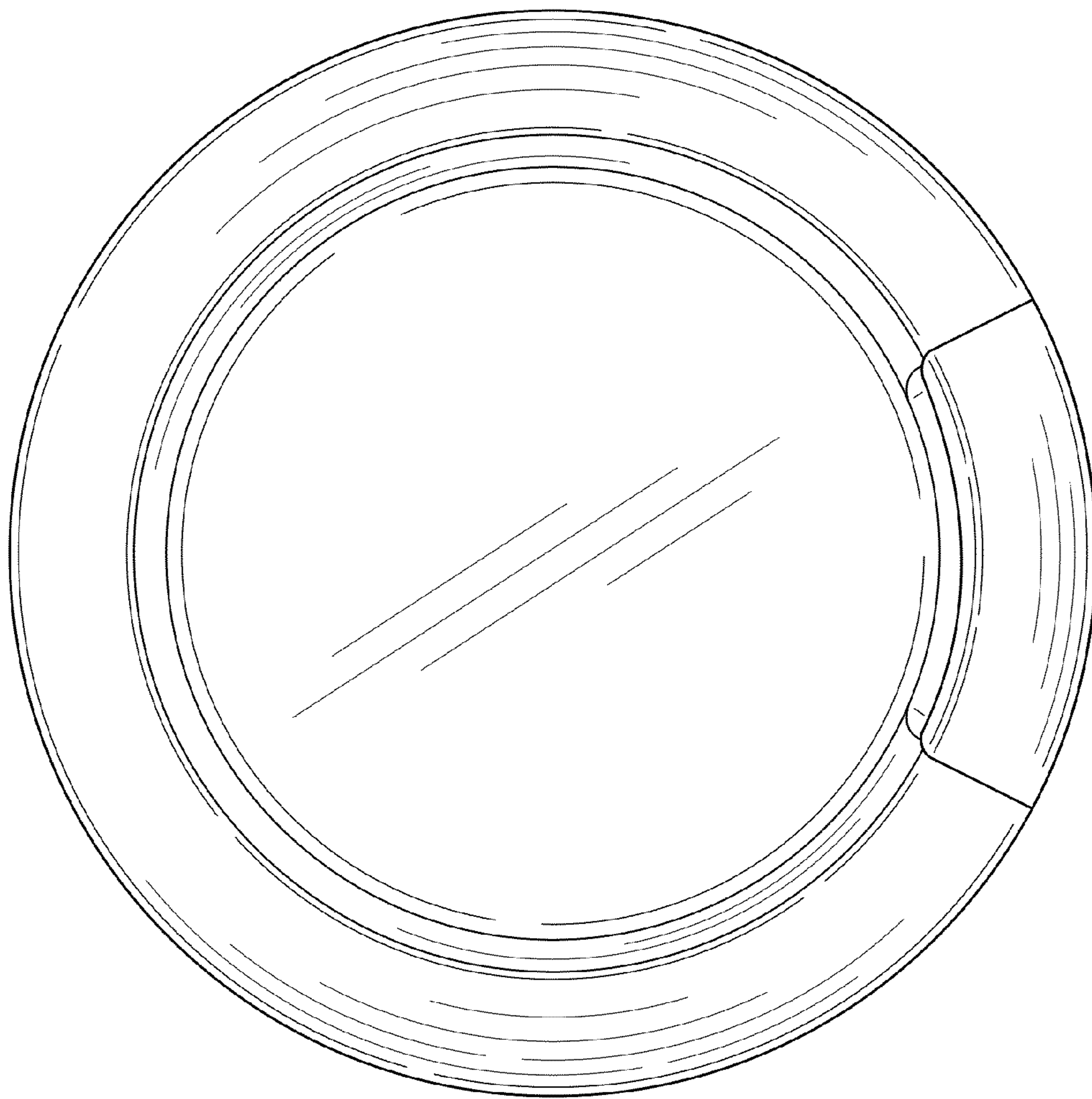


FIG. 2

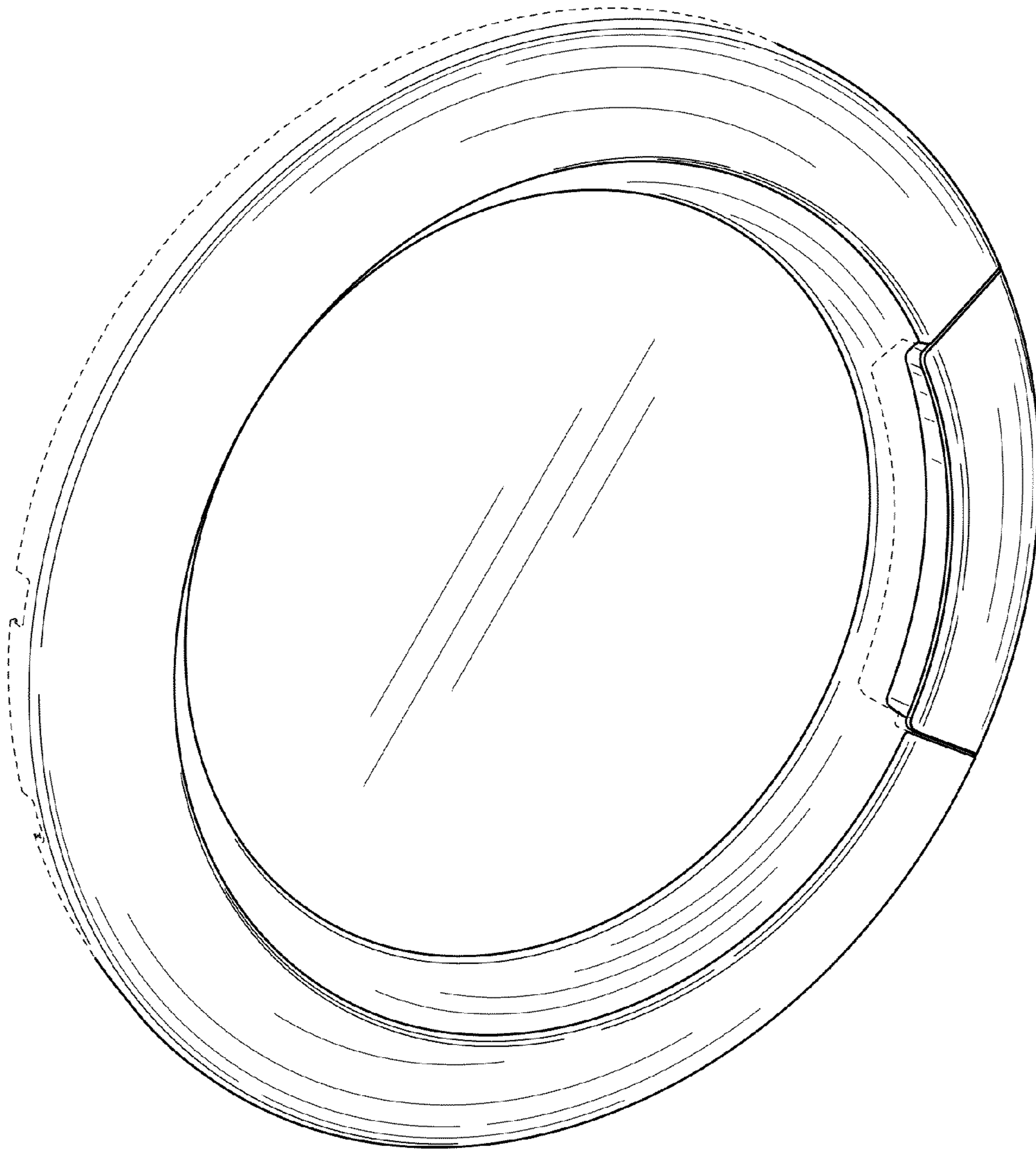


FIG. 3