



US00D686783S

(12) **United States Design Patent**
Pluss

(10) **Patent No.:** **US D686,783 S**
(45) **Date of Patent:** **** Jul. 23, 2013**

- (54) **ANIMAL WATERING DEVICE**
- (71) Applicant: **The Easy Clean Water Bowl, LLC,**
Ramona, CA (US)
- (72) Inventor: **Paul Pluss,** Ramona, CA (US)
- (73) Assignee: **The Easy Clean Water Bowl, LLC,**
Ramona, CA (US)
- (**) Term: **14 Years**
- (21) Appl. No.: **29/439,937**
- (22) Filed: **Dec. 17, 2012**
- (51) **LOC (9) Cl.** **30-03**
- (52) **U.S. Cl.**
USPC **D30/132**
- (58) **Field of Classification Search**
USPC D30/123, 129, 132, 121; 119/69.5,
119/673, 57.8, 68, 74, 61.57, 78-81, 61.4,
119/57.9, 51.5, 61.5, 72; 47/66.6, 39, 67,
47/83; 239/27, 280, 200, 281, 280.5, 273,
239/16, 17, 20, 22; 4/644, 627, 638; D7/558;
D11/144, 145, 153; D99/5, 24; 27/1; D23/201,
D23/292; 248/127, 132, 137, 138, 158, 910;
215/10; D6/353, 352, 484, 360, 480, 488;
219/521; 329/442, 459
See application file for complete search history.

D289,208 S *	4/1987	Fanciullo	D30/129
D290,771 S *	7/1987	Hostetler	D30/132
D299,771 S *	2/1989	Kennedy	D30/130
D300,277 S *	3/1989	Clark	D30/122
D304,537 S *	11/1989	McCarroll	D10/46.2
D315,037 S *	2/1991	Clark	D30/122
D321,114 S *	10/1991	Fredrickson et al.	D7/681
D324,116 S *	2/1992	Skillius	D30/132
D332,846 S *	1/1993	Geuvjehizian	D30/122
D333,596 S *	3/1993	Husted	D7/691
D338,746 S *	8/1993	Clark et al.	D30/122
D350,842 S *	9/1994	VanSkiver	D30/121
D352,576 S *	11/1994	Trigoboff et al.	D30/129
D362,090 S *	9/1995	Baldwin et al.	D30/130
D367,735 S *	3/1996	VanSkiver et al.	D30/121
D367,736 S *	3/1996	Goetz	D30/130
D370,749 S *	6/1996	Lillelund et al.	D30/129
D374,109 S *	9/1996	Lillelund et al.	D30/121
D377,243 S *	1/1997	Fiveash	D30/130
D379,684 S *	6/1997	Dennis	D30/130

(Continued)

Primary Examiner — Susan Moon Lee

(74) *Attorney, Agent, or Firm* — The Law Office of Jane K. Babin, Professional Corporation

(57) **CLAIM**

The ornamental design for an animal watering device, as shown and described.

DESCRIPTION

FIG. 1 is a top view of the animal watering device, showing my new design;
 FIG. 2 is a lateral side view of the animal watering device, the opposite side being a mirror image of the side shown;
 FIG. 3 is a frontal side view of the animal watering device;
 FIG. 4 is a back side view of the animal watering device;
 FIG. 5 is a bottom view of the animal watering device; and,
 FIG. 6 is a top perspective view of the animal watering device.

1 Claim, 6 Drawing Sheets

(56) **References Cited**

U.S. PATENT DOCUMENTS

D150,917 S *	9/1948	Berg	D30/129
D177,053 S *	3/1956	Kofford	D30/132
D244,948 S *	7/1977	Foley et al.	D30/130
D256,311 S *	8/1980	Daenen	D10/46.3
D275,063 S *	8/1984	Greene	D10/46.2



US D686,783 S

Page 2

U.S. PATENT DOCUMENTS

D387,957 S *	12/1997	Keller et al.	D7/691	D556,954 S *	12/2007	May	D30/129
D402,425 S *	12/1998	Lacz et al.	D30/121	D562,503 S *	2/2008	Zutis et al.	D30/121
D430,959 S *	9/2000	Sheely	D30/129	D629,974 S *	12/2010	Northrop	D30/132
D439,482 S *	3/2001	Huang	D8/40	D637,362 S *	5/2011	Gunn	D30/132
6,212,804 B1 *	4/2001	Richard	40/406	D658,818 S *	5/2012	Lipscomb	D30/132
6,341,578 B1 *	1/2002	Berube	119/162	D659,300 S *	5/2012	Lipscomb	D30/132
D484,425 S *	12/2003	Settele	D10/46.3	D665,133 S *	8/2012	Haverstock	D30/129
D497,224 S *	10/2004	Remy	D30/121	2010/0300366 A1 *	12/2010	Lipscomb et al.	119/74
D531,918 S *	11/2006	Heiligenstein et al.	D10/46.2				

* cited by examiner




FIGURE 1



FIGURE 2




FIGURE 3




FIGURE 4




FIGURE 5



FIGURE 6