



US00D685851S

(12) **United States Design Patent**
Offenkrantz

(10) **Patent No.:** **US D685,851 S**

(45) **Date of Patent:** **** Jul. 9, 2013**

(54) **LEANING FILE ORGANIZER**

(76) Inventor: **Jonathan Offenkrantz**, Radnor, PA
(US)

(**) Term: **14 Years**

(21) Appl. No.: **29/424,735**

(22) Filed: **Jun. 14, 2012**

(51) **LOC (9) Cl.** **19-02**

(52) **U.S. Cl.**
USPC **D19/90**

(58) **Field of Classification Search**
USPC D3/273, 294, 304, 314; D6/310,
D6/311, 312, 676.3, 678.3, 683.1, 700; D9/432;
D19/26-31, 75, 77, 78, 81-86, 90, 91; 206/215,
206/425, 449, 555; 211/10, 11, 46, 48, 87.01;
248/447, 454, 460, 461, 462, 463

See application file for complete search history.

(56) **References Cited**

U.S. PATENT DOCUMENTS

1,746,778	A *	2/1930	Kilgore	211/52
D109,291	S *	4/1938	Beyrle	D6/473
3,172,539	A *	3/1965	Rulf	211/59.1
3,433,365	A *	3/1969	Hodson	248/220.31
3,939,985	A *	2/1976	Hochman	248/220.22
4,109,794	A *	8/1978	Samuel et al.	211/85.3
4,162,014	A *	7/1979	Bobrick	211/50
4,501,369	A *	2/1985	Fox	211/133.1
4,606,466	A *	8/1986	Fredrickson	211/59.1
D289,115	S *	4/1987	Spicer	D6/462

4,936,565	A *	6/1990	Fredrickson	211/59.1
D347,129	S *	5/1994	Zinke et al.	D6/468
D382,513	S *	8/1997	Bozzone	D11/157
D490,163	S *	5/2004	Thurston	D25/64
D492,861	S *	7/2004	Lenger	D6/474
D511,634	S *	11/2005	Bilsland	D6/467
D516,845	S *	3/2006	Lenger	D6/509
D541,557	S *	5/2007	Weatherly	D6/474
D583,142	S *	12/2008	Baldwin	D3/25
D635,377	S *	4/2011	Rodgers et al.	D6/468

* cited by examiner

Primary Examiner — Elizabeth Albert

(74) *Attorney, Agent, or Firm* — QuickPatents; Kevin Prince

(57) **CLAIM**

I claim the ornamental design for a leaning file organizer, as shown and described.

DESCRIPTION

FIG. 1 is a perspective view of a leaning file organizer, showing my new design;

FIG. 2 is a front elevational view thereof;

FIG. 3 is a rear elevational view thereof;

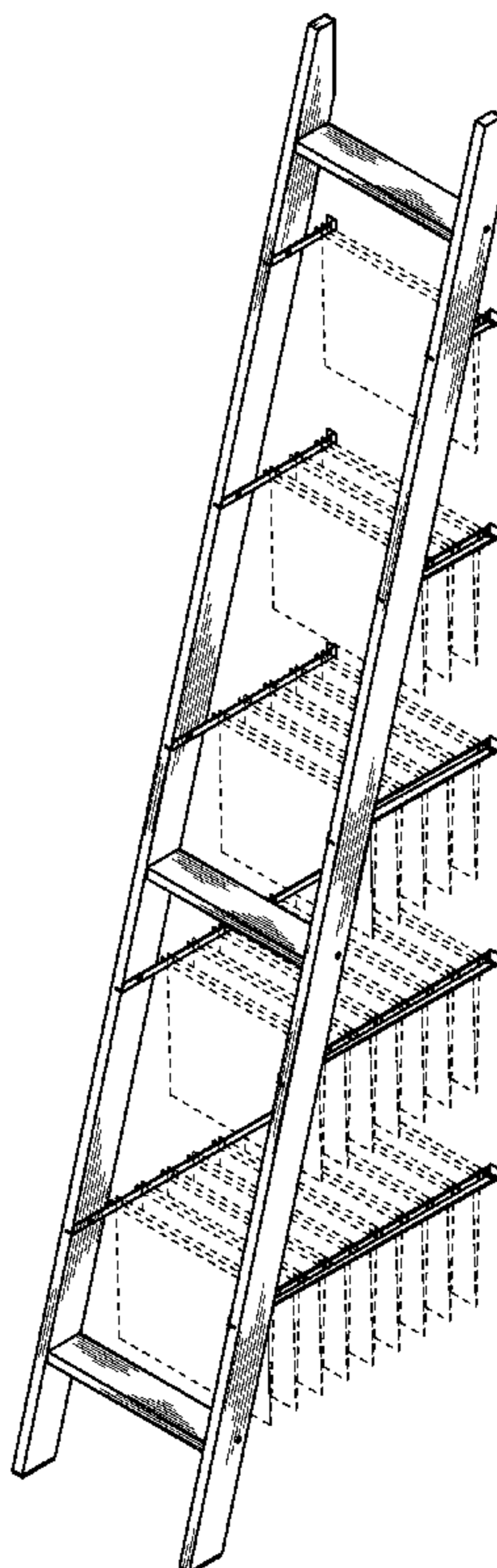
FIG. 4 is a left-side elevational view thereof, the right-side elevational view being a mirror image thereof;

FIG. 5 is a top plan view thereof; and,

FIG. 6 is a bottom plan view thereof.

The broken lines showing a plurality of file folders in FIG. 1 depict environmental matter and form no part of the claimed design.

1 Claim, 3 Drawing Sheets



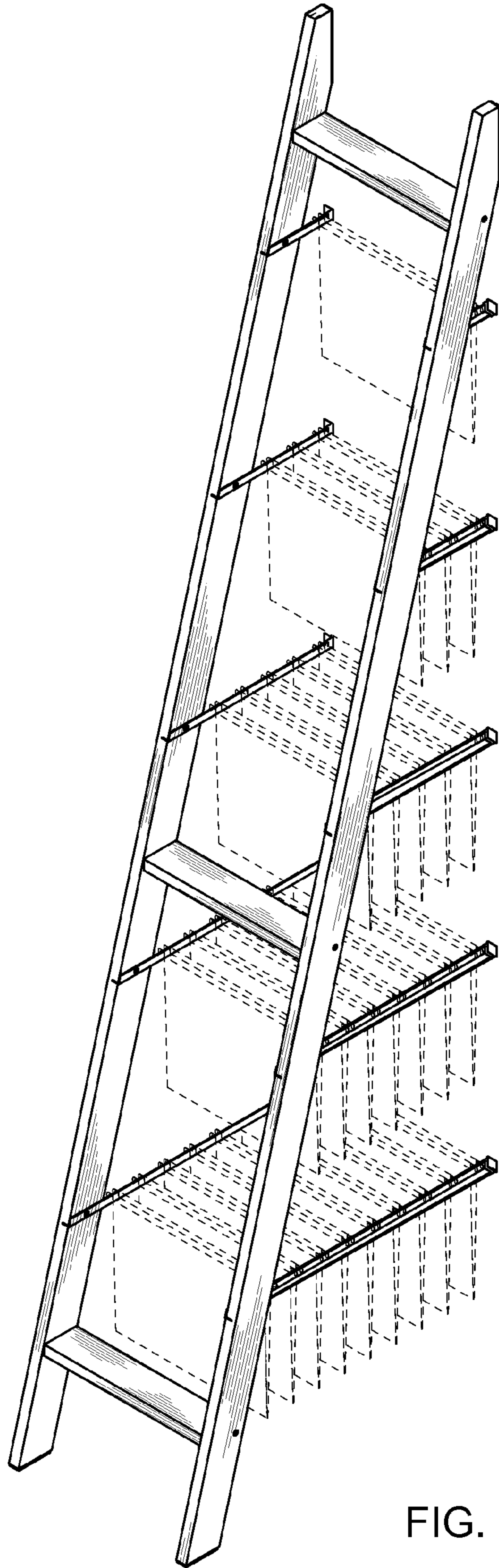


FIG. 1

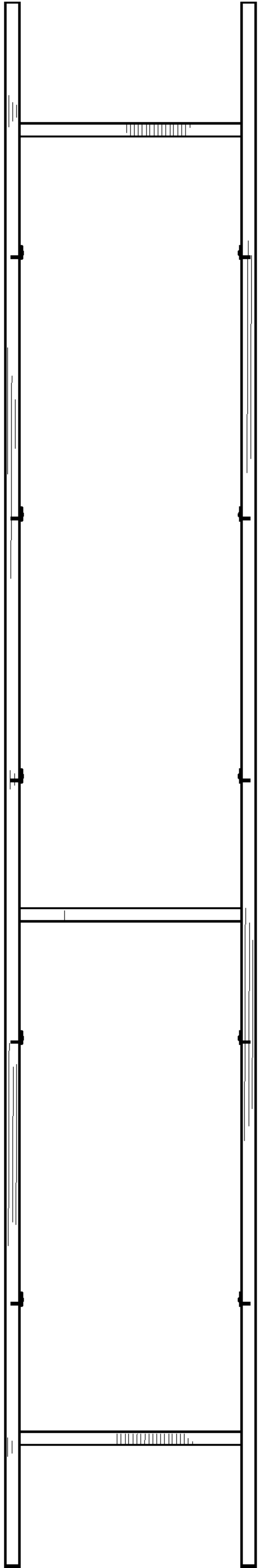


FIG. 2

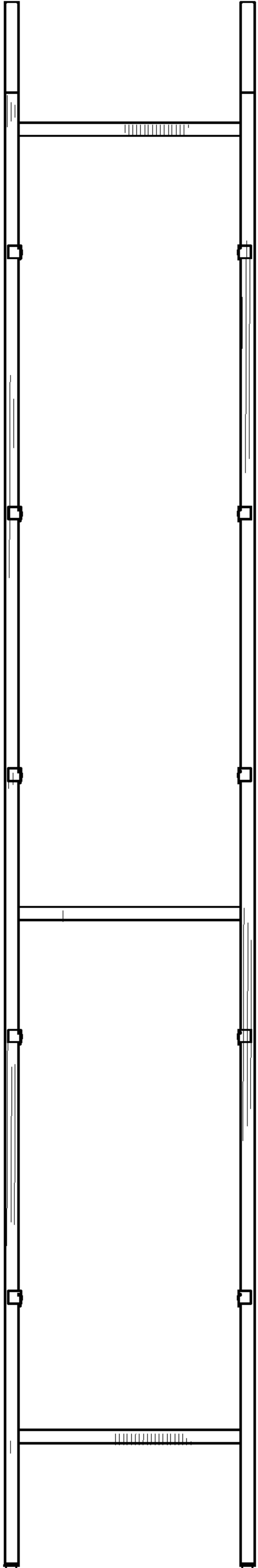


FIG. 3

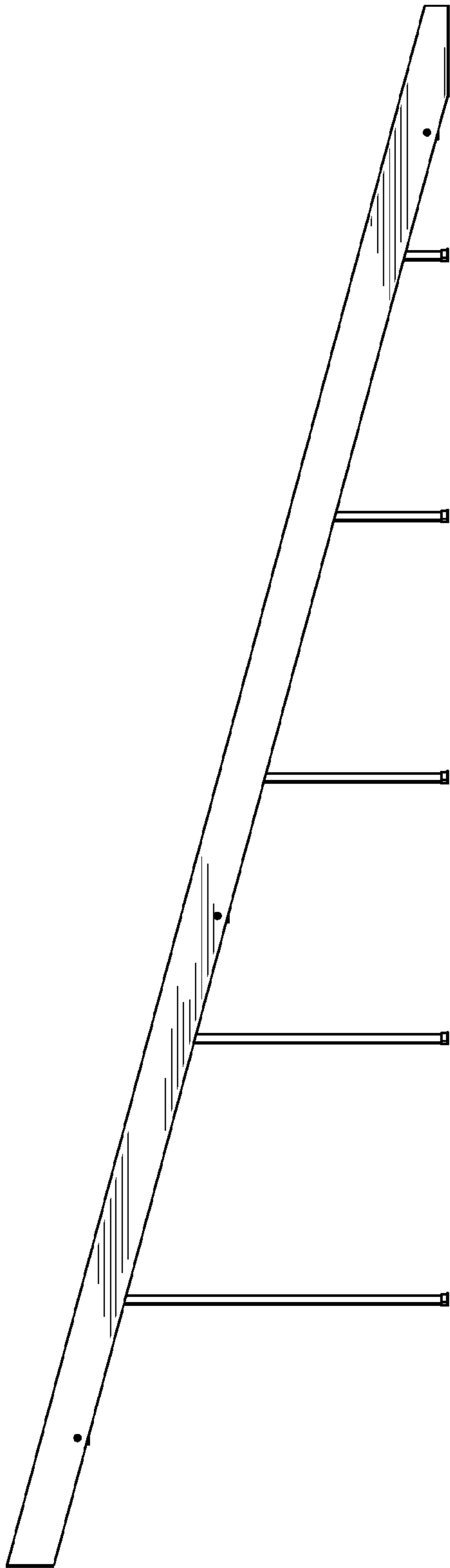


FIG. 4

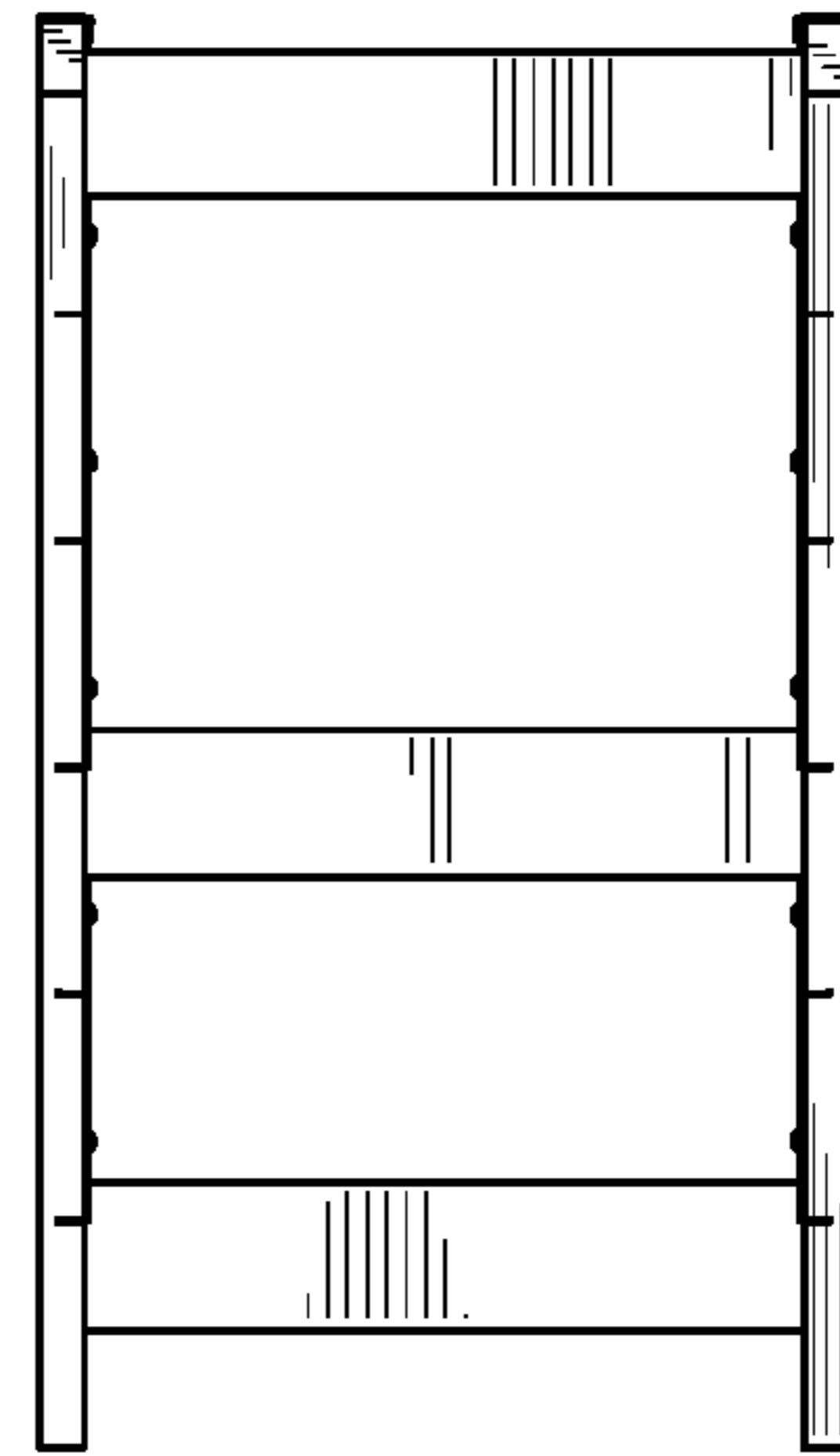


FIG. 5

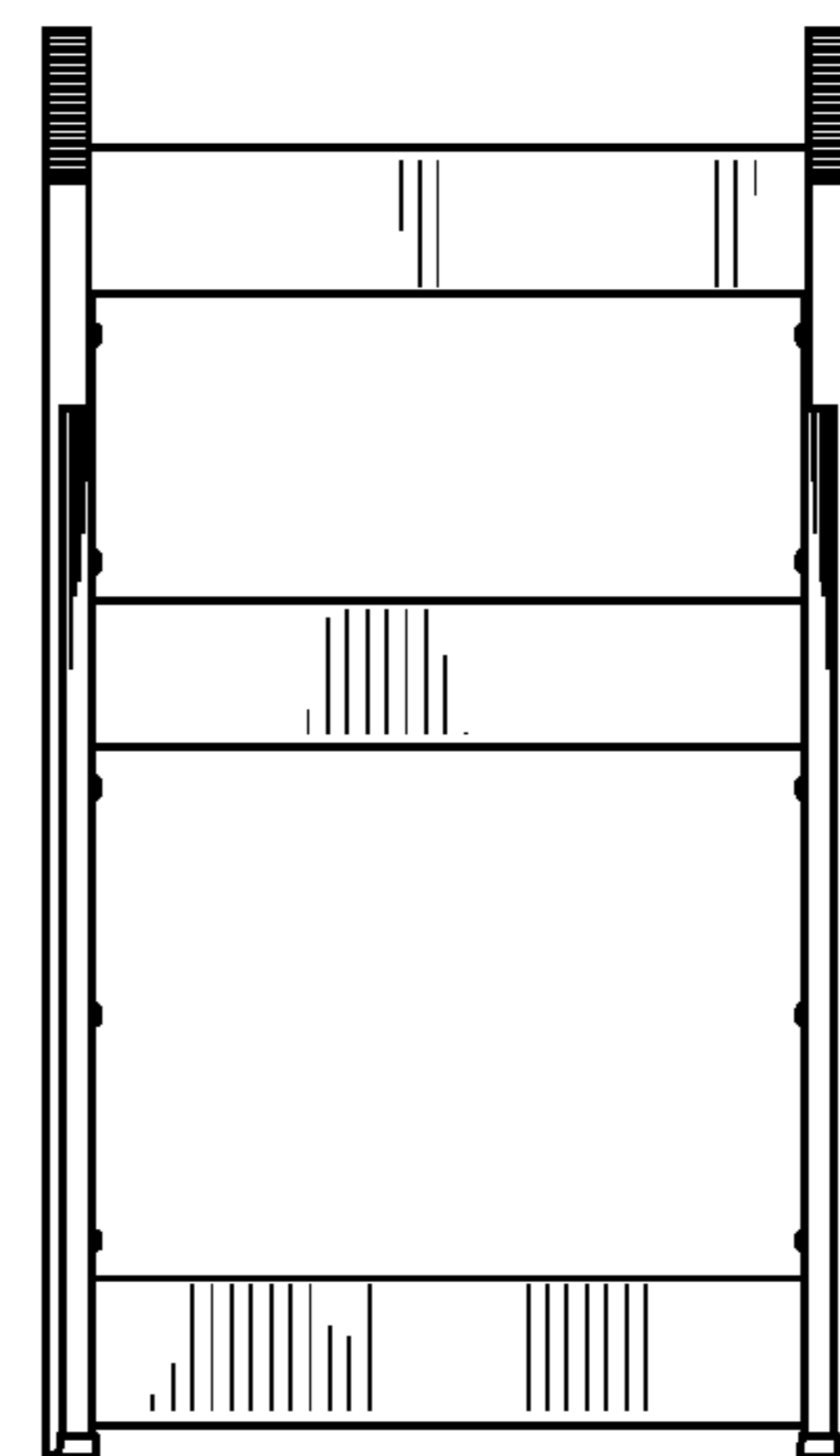


FIG. 6