



US00D685199S

(12) **United States Design Patent**
Okabe

(10) **Patent No.:** **US D685,199 S**

(45) **Date of Patent:** **** Jul. 2, 2013**

(54) **CHAIR**

(75) Inventor: **Noriaki Okabe**, Tokyo (JP)

(73) Assignee: **Okamura Corporation**, Kanagawa (JP)

(**) Term: **14 Years**

(21) Appl. No.: **29/418,612**

(22) Filed: **Apr. 18, 2012**

(30) **Foreign Application Priority Data**

Oct. 24, 2011 (JP) 2011-024365

(51) **LOC (9) Cl.** **06-01**

(52) **U.S. Cl.**
USPC **D6/371; D6/377**

(58) **Field of Classification Search**

USPC D6/334-336, 371, 372, 373, 374,
D6/375, 377, 716, 716.1, 716.2, 716.3, 716.4,
D6/717; 297/411.45, 445.1, 446.1, 448.1,
297/448.2, 451.3, 451.7

See application file for complete search history.

(56) **References Cited**

U.S. PATENT DOCUMENTS

D226,154 S *	1/1973	Introini	D6/371
D244,163 S *	5/1977	Friedman	D6/334
D252,900 S *	9/1979	Petersilie	D6/377
D265,443 S *	7/1982	Webb	D6/377
D505,277 S *	5/2005	Tapinassi et al.	D6/371
D549,971 S *	9/2007	Jourdan	D6/375

* cited by examiner

Primary Examiner — Mimosa De

(74) *Attorney, Agent, or Firm* — Sughrue Mion, PLLC

(57) **CLAIM**

The ornamental design for a chair, as shown and described.

DESCRIPTION

FIG. 1 is a perspective view from the front side of a chair;
FIG. 2 is a perspective view from the front side thereof;
FIG. 3 is a perspective view from the rear side thereof;
FIG. 4 is a front elevation view thereof;
FIG. 5 is a right side elevation view thereof;
FIG. 6 is a left side elevation view thereof;
FIG. 7 is a top plan view thereof;
FIG. 8 is a rear view elevation view thereof; and,
FIG. 9 is a bottom plan view thereof.

1 Claim, 9 Drawing Sheets



FIG.1



FIG.2



FIG.3



FIG.4




FIG.5



FIG.6



FIG. 7


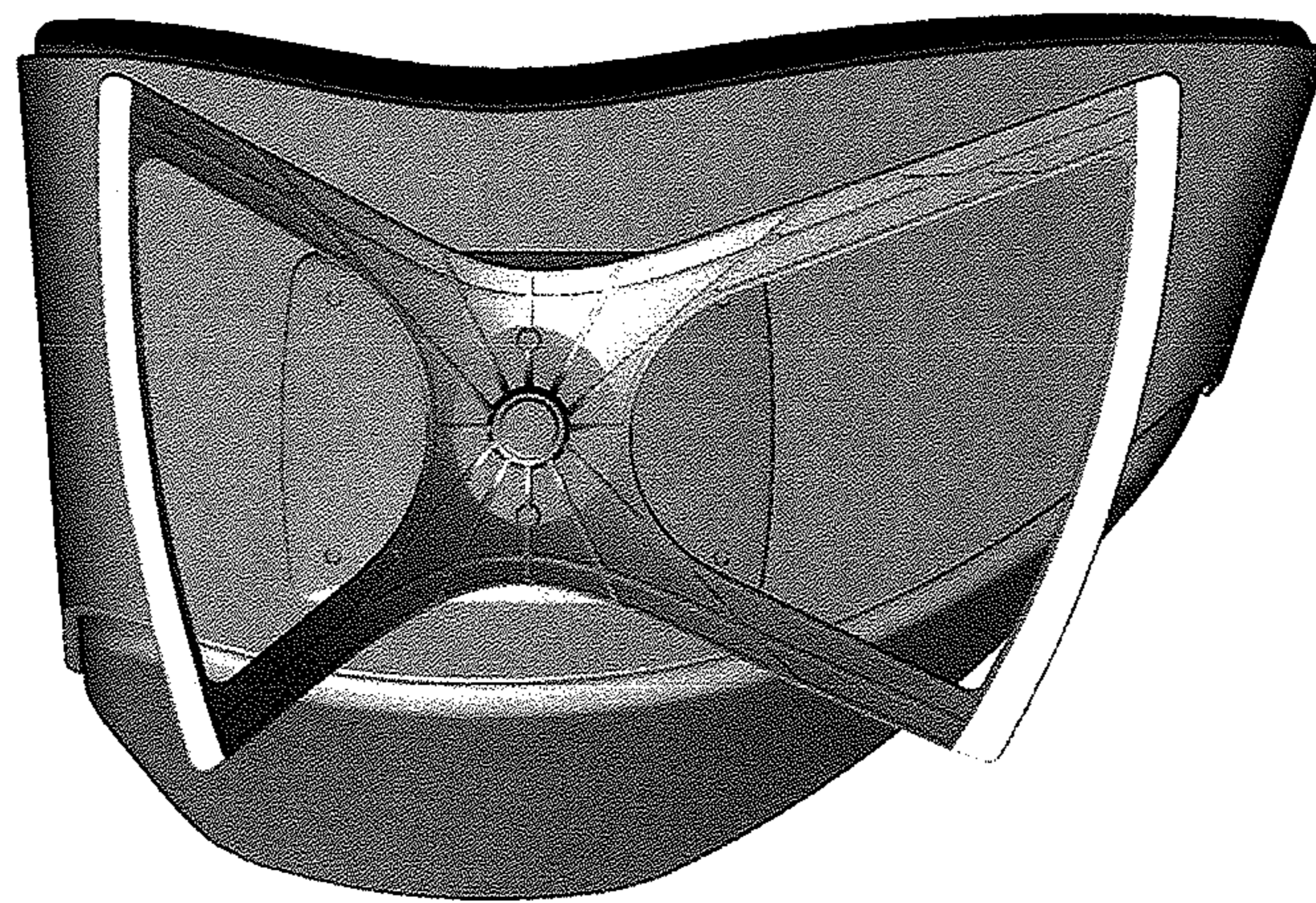


FIG.8



FIG.9



UNITED STATES PATENT AND TRADEMARK OFFICE
CERTIFICATE OF CORRECTION

PATENT NO. : D685,199 S
APPLICATION NO. : 29/418612
DATED : July 2, 2013
INVENTOR(S) : Noriaki Okabe

Page 1 of 1

It is certified that error appears in the above-identified patent and that said Letters Patent is hereby corrected as shown below:

Title Page:

DESCRIPTION should read

Figure 1 is a perspective view from the front side of a chair;

Figure 2 is a perspective view from the front side thereof;

Figure 3 is a perspective view from the rear side thereof;

Figure 4 is a front elevation view thereof;

Figure 5 is a right side elevation view thereof;

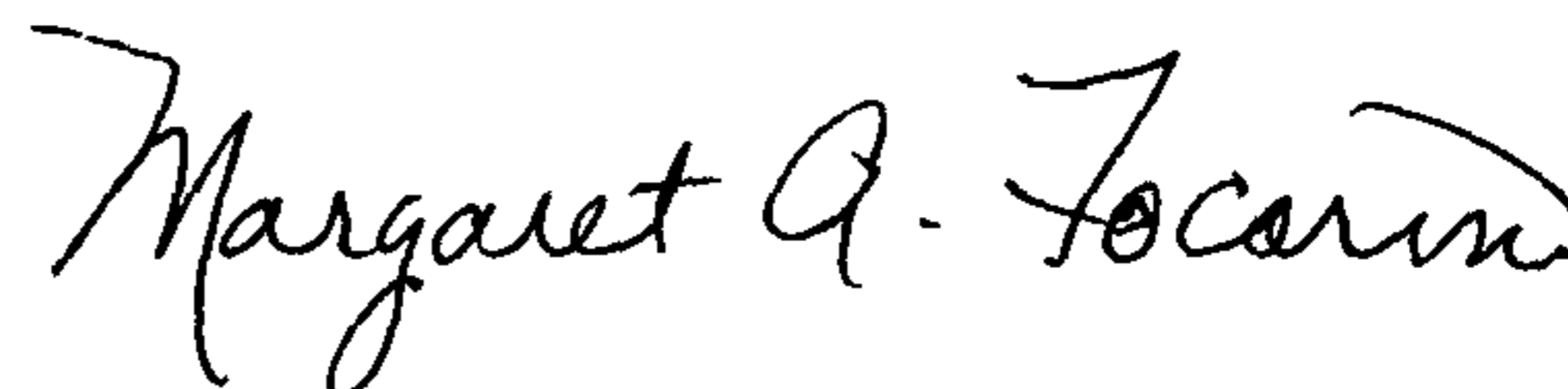
Figure 6 is a left side elevation view thereof;

Figure 7 is a top plan view thereof;

Figure 8 is a rear ~~view~~ elevation view thereof; and,

Figure 9 is a bottom plan view thereof.

Signed and Sealed this
Seventh Day of January, 2014



Margaret A. Focarino
Commissioner for Patents of the United States Patent and Trademark Office