



US00D679045S

(12) **United States Design Patent**
Urquiola

(10) **Patent No.:** **US D679,045 S**
(45) **Date of Patent:** **** Mar. 26, 2013**

- (54) **LAMPSHADE**
- (75) Inventor: **Patricia Urquiola**, Brescia (IT)
- (73) Assignee: **FLOS S.p.A.**, Brescia (IT)
- (**) Term: **14 Years**
- (21) Appl. No.: **29/402,751**
- (22) Filed: **Sep. 27, 2011**
- (30) **Foreign Application Priority Data**

D374,304 S *	10/1996	Sung	D26/136
D426,669 S *	6/2000	Nicholas	D26/131
D443,100 S *	5/2001	Wu	D26/110
D557,445 S *	12/2007	Blum et al.	D26/88
D593,705 S *	6/2009	Bilotti	D26/118
D596,339 S *	7/2009	Sabernig	D26/90
D601,743 S *	10/2009	Sabernig	D26/88
D603,082 S *	10/2009	Orozco	D26/89
D603,553 S *	11/2009	Orozco	D26/89
D604,451 S *	11/2009	Smith	D26/118
D604,452 S *	11/2009	Smith	D26/118
D637,755 S *	5/2011	Rabideau et al.	D26/128
8,011,812 B2 *	9/2011	Schnitzer	362/326
D656,664 S *	3/2012	Son	D26/118
D656,665 S *	3/2012	Son	D26/118
D659,887 S *	5/2012	Holder	D26/90

- Mar. 28, 2011 (IT) BS2011O0010
- (51) **LOC (9) Cl.** **26-99**
- (52) **U.S. Cl.** **D26/118**
- (58) **Field of Classification Search** D26/143,
D26/144, 145, 138, 139, 155, 154, 118, 113,
D26/119, 120, 121, 122, 123, 128, 125, 124,
D26/152, 151, 140, 141, 142, 2, 28, 72, 73,
D26/74, 75, 76, 78, 85, 86, 89, 77, 64, 62,
D26/63, 71, 69, 68, 65, 66, 67, 87, 102, 24,
D26/25, 26, 110, 90, 91, 92, 131, 132, 134,
D26/126, 127, 129, 130; 362/101, 326, 362,
362/240, 249.01-249.11, 235, 370, 433;
248/415, 219.5, 219.1, 219.2, 222.14; 52/98,
52/40, 28

* cited by examiner

Primary Examiner — Kevin Rudzinski

(74) *Attorney, Agent, or Firm* — Harness, Dickey & Pierce, PLC

(57) **CLAIM**

The ornamental design for a lampshade, as shown and described.

DESCRIPTION

FIG. 1 is a front perspective view of the new design for a lampshade;
 FIG. 2 is a left side elevational view of the lampshade shown in FIG. 1;
 FIG. 3 is a right side elevational view of the lampshade shown in FIG. 1;
 FIG. 4 is a front elevational view of the lampshade shown in FIG. 1;
 FIG. 5 is a rear elevational view of the lampshade shown in FIG. 1;
 FIG. 6 is a top plan view of the lampshade shown in FIG. 1; and,
 FIG. 7 is a bottom plan view of the lampshade shown in FIG. 1.

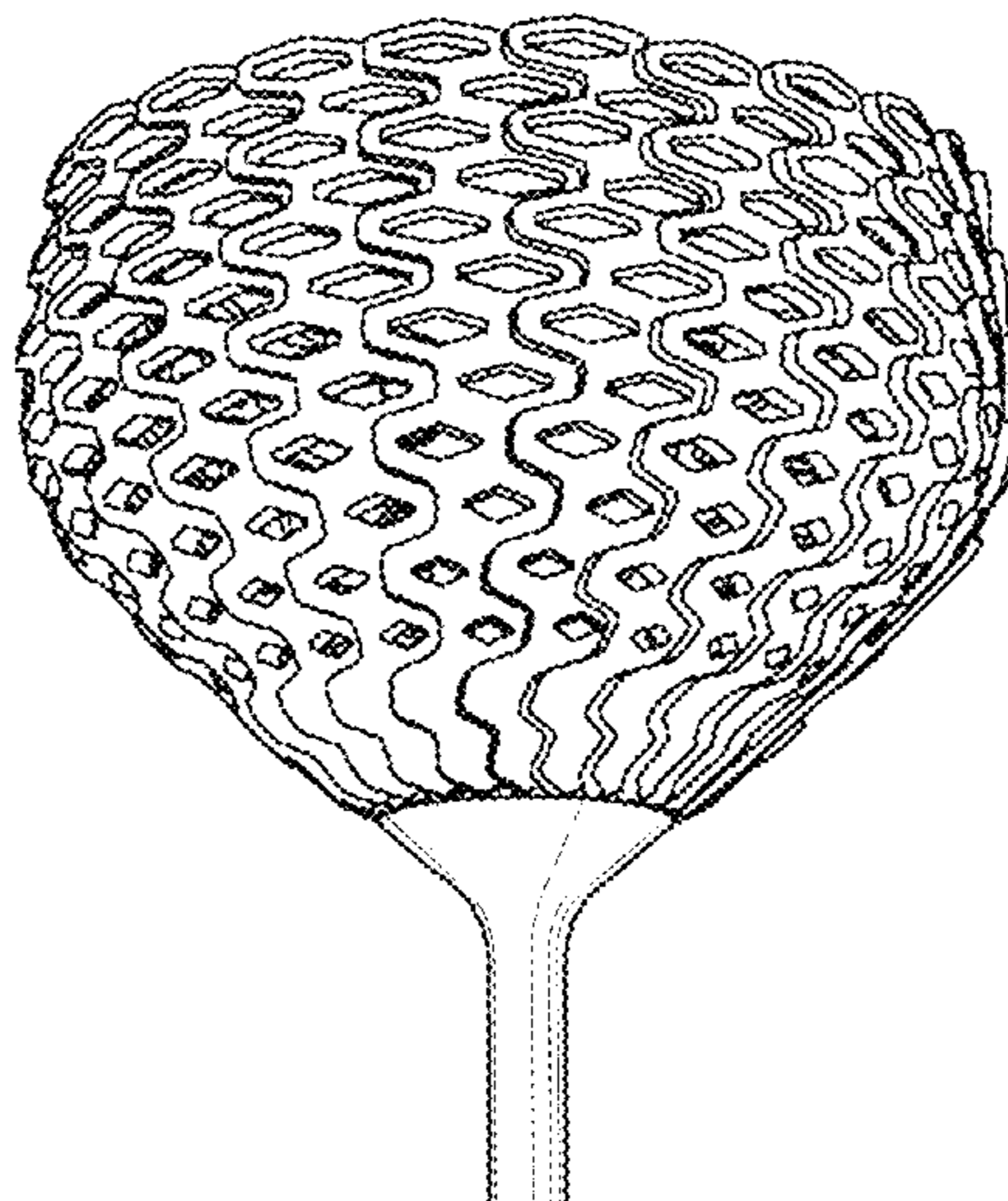
The broken lines which define the bounds of the claimed design form no part thereof.

1 Claim, 7 Drawing Sheets

(56) **References Cited**

U.S. PATENT DOCUMENTS

D78,956 S *	7/1929	Zweig	D26/86
1,721,540 A *	7/1929	Zuleger	362/320
D80,418 S *	1/1930	Hoch	D26/91
D80,715 S *	3/1930	Zweig	D26/130
2,212,638 A *	8/1940	Franke	428/11
D171,164 S *	12/1953	Morgan	D26/134
D197,859 S *	3/1964	Harper	D26/152
3,600,572 A *	8/1971	Grunwald	362/358
D240,852 S *	8/1976	Jacobsen	D26/86
D257,643 S *	12/1980	Zurcher	D26/85
D278,659 S *	4/1985	Lodrick, Sr.	D26/85
D311,773 S *	10/1990	Freeman	D23/411






FIG. 1



FIG. 2



FIG. 3



FIG. 4



FIG. 5

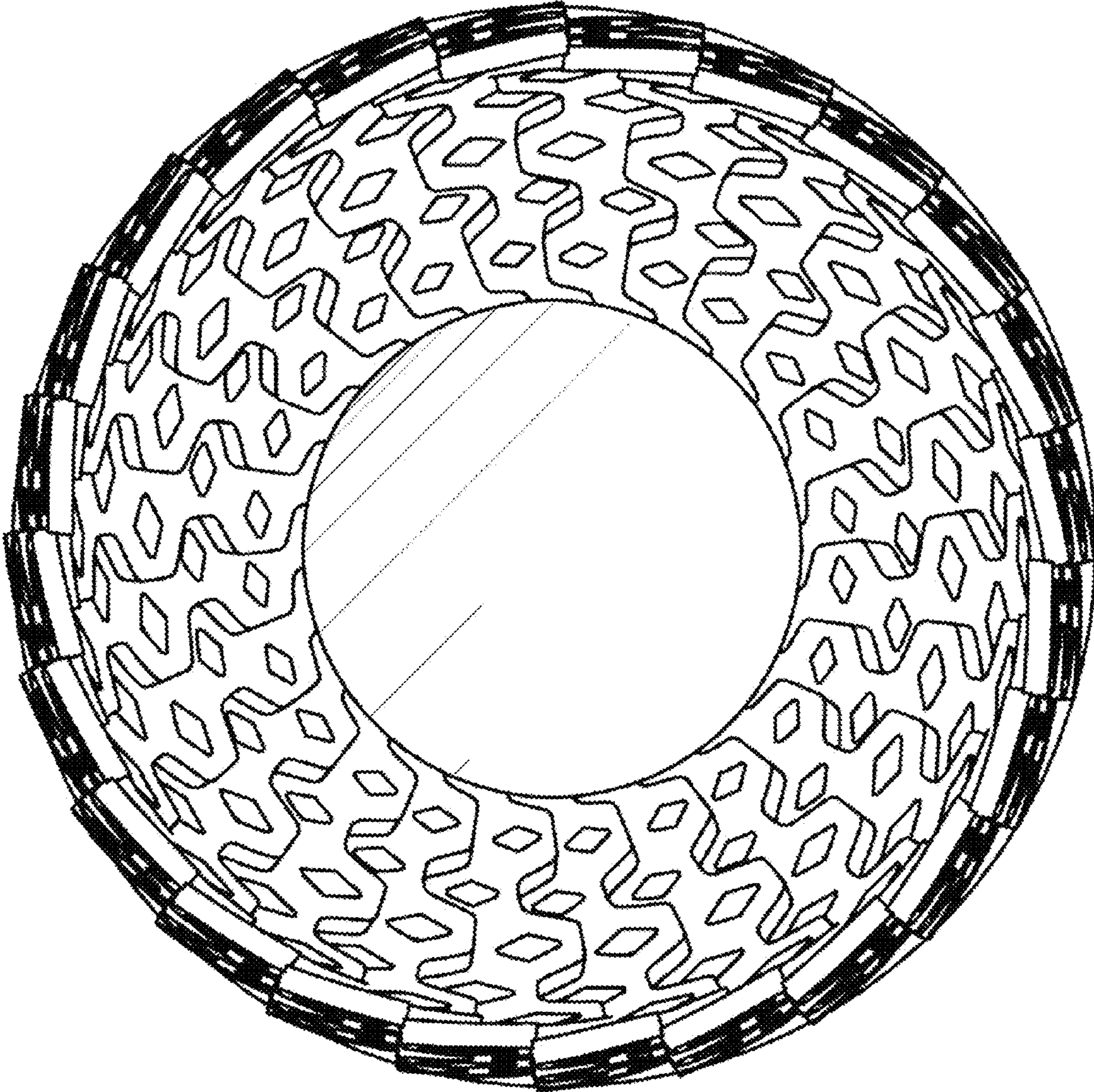


FIG. 6

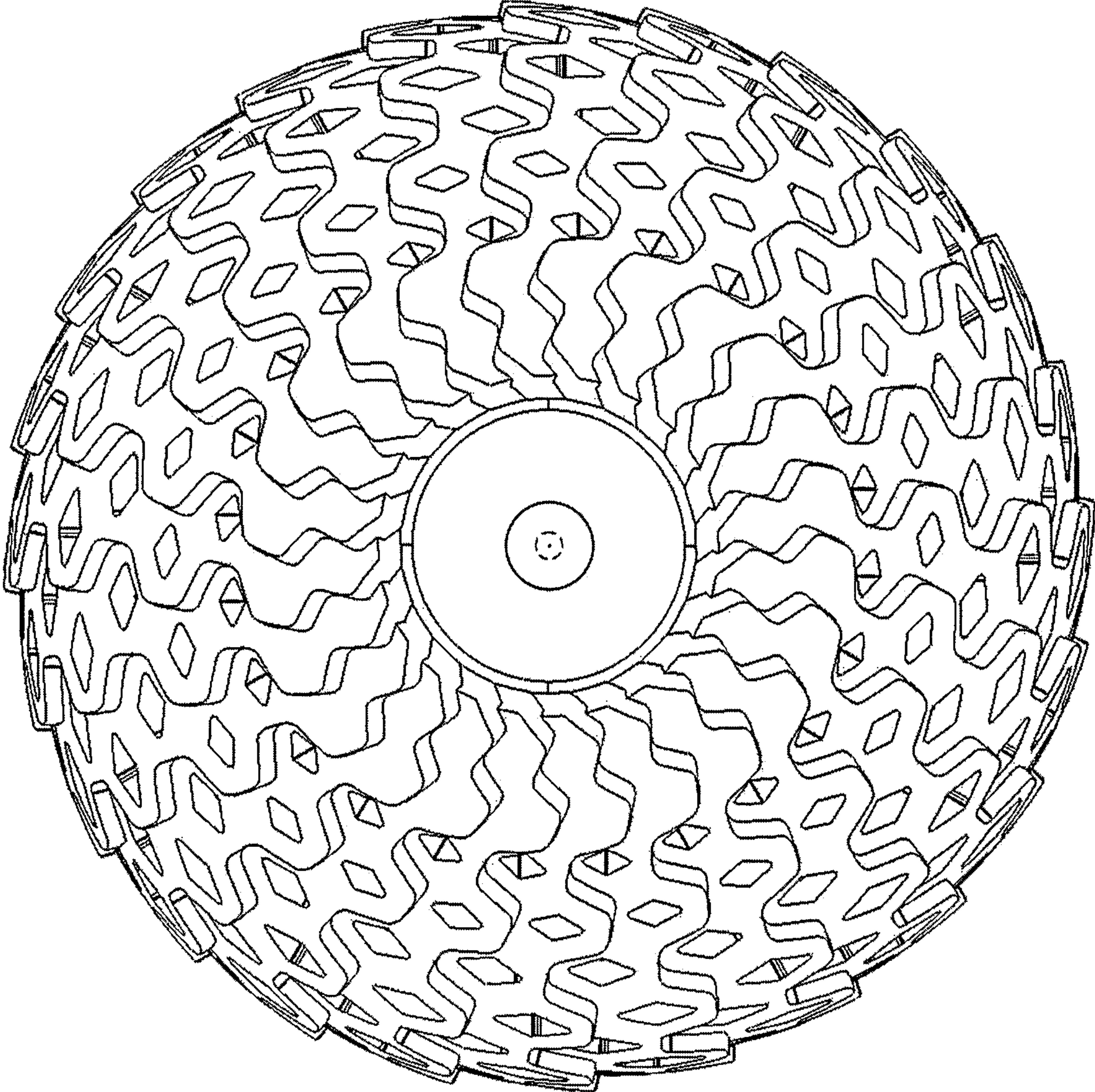


Fig. 7