



US00D677278S

(12) **United States Design Patent**
Wujcik et al.

(10) **Patent No.:** **US D677,278 S**

(45) **Date of Patent:** **** *Mar. 5, 2013**

- (54) **DISPLAY SCREEN WITH ICON**
- (75) Inventors: **Patrick Wujcik**, Issaquah, WA (US);
Kieran Phelan, Seattle, WA (US);
Michael H. LaManna, Kirkland, WA
(US); **Khurram Zia**, Bellevue, WA
(US); **Marc Pottier**, Seattle, WA (US)
- (73) Assignee: **Microsoft Corporation**, Redmond, WA
(US)
- (*) Notice: This patent is subject to a terminal dis-
claimer.
- (**) Term: **14 Years**
- (21) Appl. No.: **29/401,554**
- (22) Filed: **Sep. 12, 2011**
- (51) **LOC (9) Cl.** **14-04**
- (52) **U.S. Cl.** **D14/492; D14/491**
- (58) **Field of Classification Search** D14/485-495;
715/810, 835, 836, 837, 839, 840, 846, 847;
D20/10, 11, 22, 23, 29
See application file for complete search history.

D583,386	S	*	12/2008	Tomizawa et al.	D14/487
D588,151	S	*	3/2009	Okada	D14/488
D598,467	S	*	8/2009	Syme	D14/491
D598,468	S	*	8/2009	Hirsch et al.	D14/491
D623,195	S	*	9/2010	La et al.	D14/489
D640,270	S	*	6/2011	Barnett et al.	D14/487
D650,796	S		12/2011	Rincover et al.		
2002/0039115	A1	*	4/2002	Kawashima	345/810
2003/0174177	A1	*	9/2003	Tsukuda et al.	345/810
2006/0020900	A1	*	1/2006	Kumagai et al.	715/767
2006/0253801	A1	*	11/2006	Okaro et al.	715/810
2007/0245254	A1	*	10/2007	Kwon et al.	715/762
2008/0235248	A1	*	9/2008	Krantz et al.	707/100
2008/0282193	A1	*	11/2008	Bennetts et al.	715/835
2009/0012991	A1	*	1/2009	Johnson et al.	707/103 R
2009/0089710	A1	*	4/2009	Wood et al.	715/835
2010/0120470	A1	*	5/2010	Kim et al.	455/566
2010/0175022	A1	*	7/2010	Diehl et al.	715/784
2010/0251170	A1	*	9/2010	Louch et al.	715/810
2011/0029907	A1	*	2/2011	Bakhash	715/769
2011/0096087	A1	*	4/2011	Chun	345/592

* cited by examiner

Primary Examiner — Karen E Kearney

(74) *Attorney, Agent, or Firm* — Banner & Witcoff, Ltd.

(57) **CLAIM**

The ornamental design for a display screen with icon, as shown and described.

DESCRIPTION


FIG. 1 is a front view of a display screen with icon showing the new design; and,
FIG. 2 is a front view of a display screen with icon showing an alternative embodiment of the new design.
The broken line showing of the remainder of the display screen is for environmental purposes only and forms no part of the claimed design.

1 Claim, 2 Drawing Sheets

(56) **References Cited**

U.S. PATENT DOCUMENTS

5,109,482	A	*	4/1992	Bohrman	715/723
D393,845	S	*	4/1998	Wanishi et al.	D14/491
5,920,317	A	*	7/1999	McDonald	715/853
6,191,783	B1	*	2/2001	Lambourne et al.	715/835
6,714,222	B1	*	3/2004	Bjorn et al.	715/839
D503,721	S	*	4/2005	Peter et al.	D14/489
D533,873	S		12/2006	Gusmorino et al.		
D553,638	S	*	10/2007	Kim et al.	D14/486
D565,588	S	*	4/2008	Sherry	D14/491
D569,875	S	*	5/2008	Fletcher et al.	D14/488
D576,172	S	*	9/2008	Kim	D14/486






FIG. 1




FIG. 2