



US00D675271S

(12) **United States Design Patent**
Solheim et al.

(10) **Patent No.:** **US D675,271 S**
(45) **Date of Patent:** **** Jan. 29, 2013**

- (54) **GOLF CLUB GRIP**
- (75) Inventors: **John A. Solheim**, Phoenix, AZ (US);
David D. Jones, Anthem, AZ (US);
Xiaojian Chen, Phoenix, AZ (US);
Marty R. Jertson, Phoenix, AZ (US)
- (73) Assignee: **Karsten Manufacturing Corporation**,
Phoenix, AZ (US)
- (**) Term: **14 Years**
- (21) Appl. No.: **29/419,467**
- (22) Filed: **Apr. 27, 2012**
- (51) **LOC (9) Cl.** **21-02**
- (52) **U.S. Cl.** **D21/756**
- (58) **Field of Classification Search** D21/756-758;
473/201-203, 300-303
See application file for complete search history.

D414,233 S	9/1999	Anderson	
D431,851 S	10/2000	Anderson	
D494,650 S *	8/2004	Petersen et al.	D21/756
D512,758 S	12/2005	Tuerschmann	
D524,390 S	7/2006	Tuerschmann	
D534,603 S	1/2007	Norton	
D534,604 S	1/2007	Norton	
D534,605 S	1/2007	Norton	
D545,388 S	6/2007	Chen	
D548,808 S	8/2007	Chen	
D556,847 S	12/2007	DeVaney	
D576,240 S	9/2008	Chen	
D576,241 S	9/2008	Chen	
D581,001 S	11/2008	Chen	
D581,002 S	11/2008	Chen	
D588,218 S	3/2009	Chen	
D590,465 S	4/2009	Chen	
D599,871 S	9/2009	Jertson	
D616,516 S	5/2010	Chen	
D631,118 S	1/2011	Chen	
D634,803 S	3/2011	Chen	

* cited by examiner

Primary Examiner — Mitchell Siegel

(56) **References Cited**

U.S. PATENT DOCUMENTS

2,446,622 A *	8/1948	Turner	473/302
D254,926 S	5/1980	Solheim		
D281,991 S	12/1985	Solheim		
D287,527 S	12/1986	Solheim		
D290,730 S	7/1987	Solheim		
D315,006 S	2/1991	Solheim		
5,087,042 A *	2/1992	Solheim	473/303
D333,333 S *	2/1993	Solheim	D21/756
D345,192 S *	3/1994	Solheim	D21/756
D357,295 S *	4/1995	Solheim	D21/756
D362,891 S	10/1995	Solheim		
D391,330 S *	2/1998	Solheim et al.		D21/756

(57) **CLAIM**

The ornamental design for a golf club grip, as shown and described.

DESCRIPTION

FIG. 1 is a front elevational view of a golf club grip;
FIG. 2 is a rear elevational view of the golf club grip of FIG. 1; and
FIG. 3 is a top plan view of the golf club grip of FIG. 1; and,
FIG. 4 is a bottom plan view of the golf club grip of FIG. 1.

1 Claim, 2 Drawing Sheets



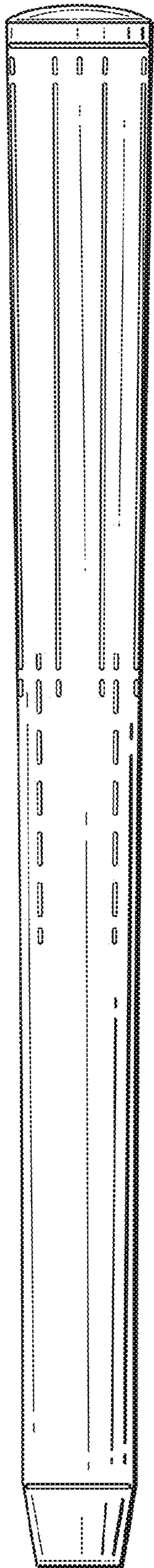


Fig. 1

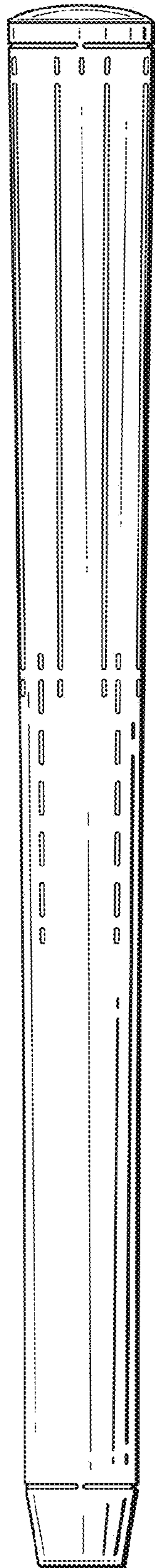


Fig. 2

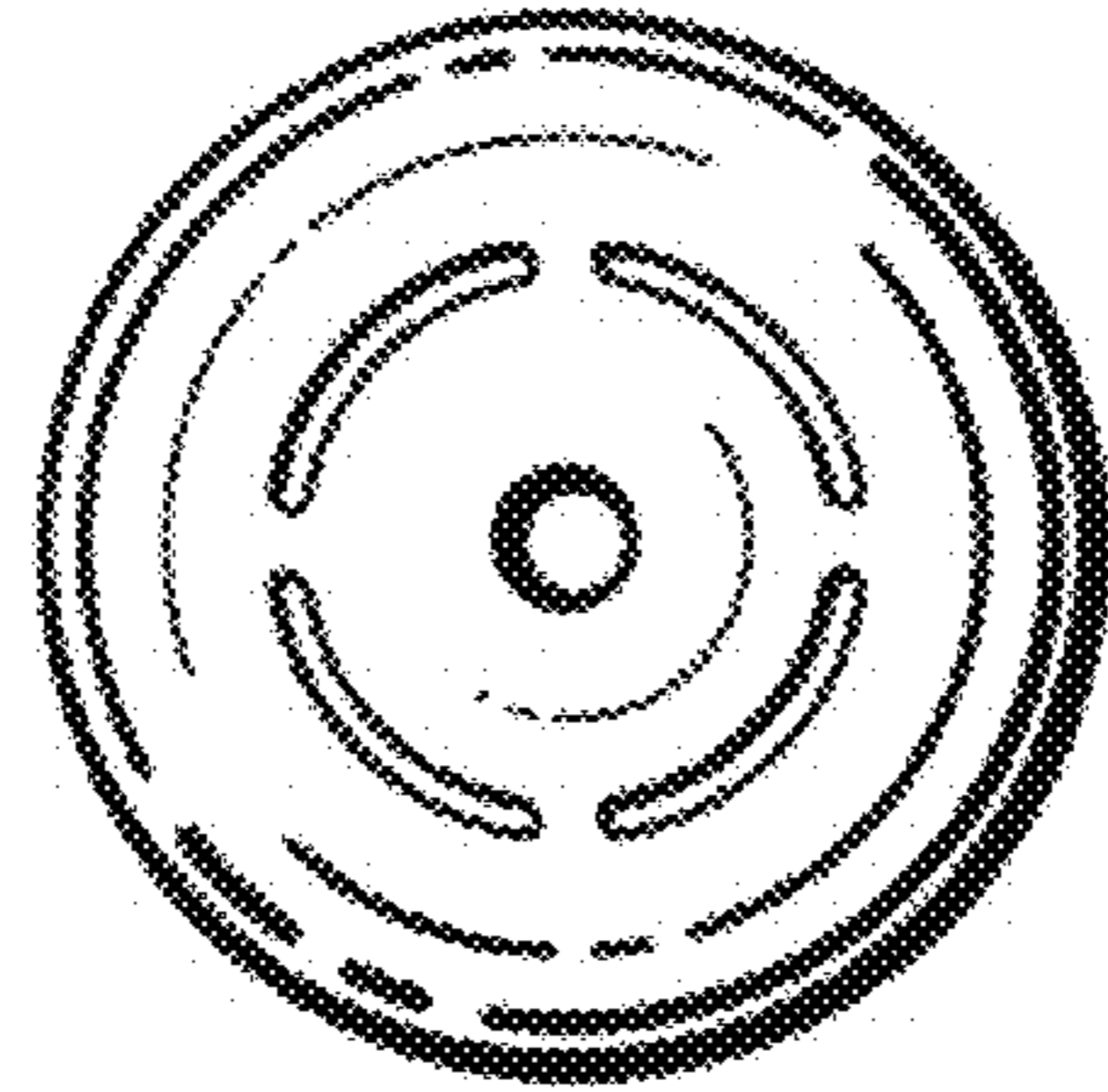


Fig. 3

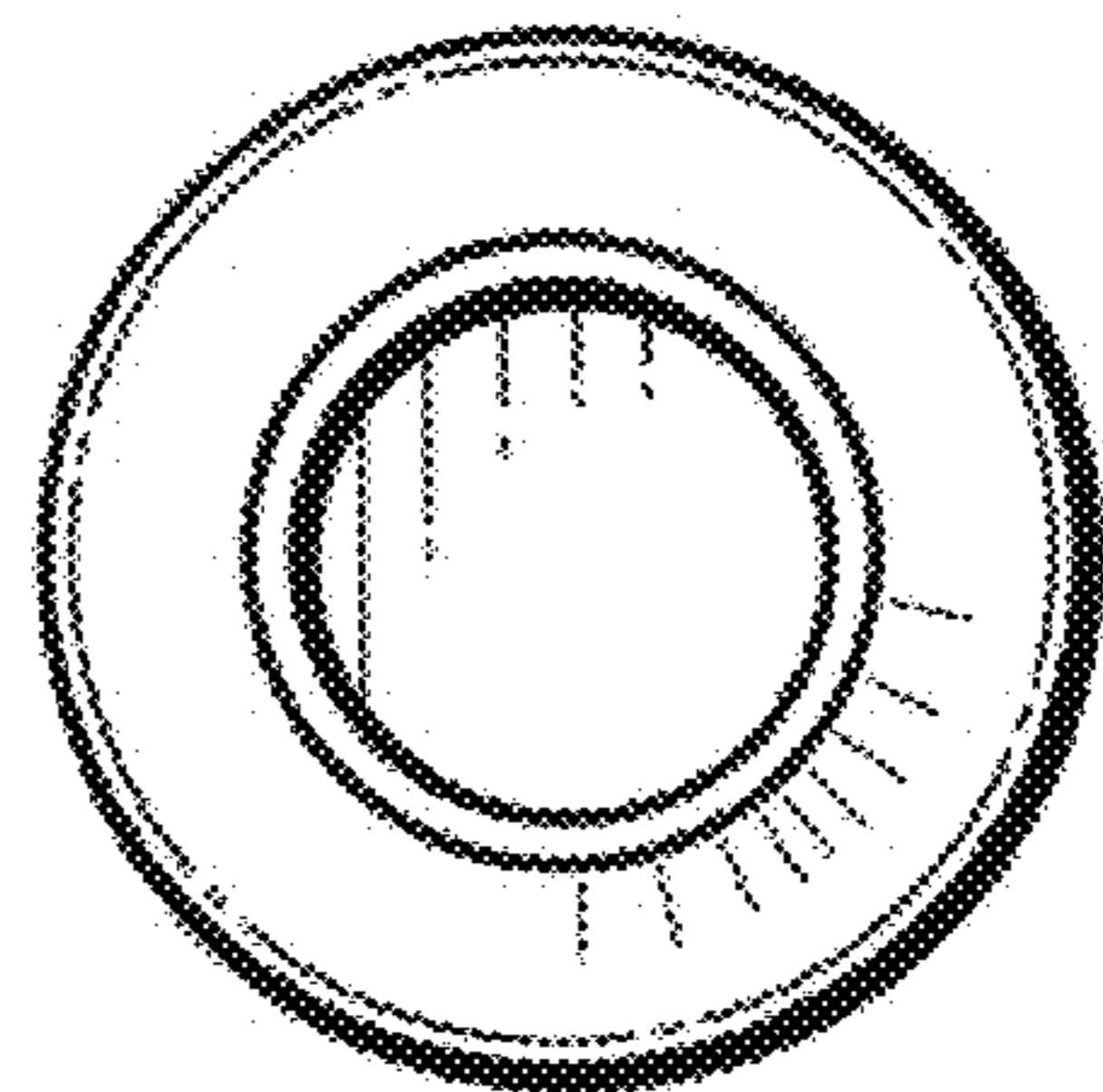


Fig. 4