



US00D674394S

(12) **United States Design Patent**
Kajimoto

(10) **Patent No.:** **US D674,394 S**

(45) **Date of Patent:** **** Jan. 15, 2013**

(54) **MOBILE TERMINAL COVER**

(75) Inventor: **Shinya Kajimoto**, Yokohama (JP)

(73) Assignee: **Murata Manufacturing Co., Ltd.**,
Nagaokakyo-Shi, Kyoto-fu (JP)

(**) Term: **14 Years**

(21) Appl. No.: **29/394,779**

(22) Filed: **Jun. 21, 2011**

(30) **Foreign Application Priority Data**

Dec. 27, 2010 (JP) 2010-031071

(51) **LOC (9) Cl.** **14-02**

(52) **U.S. Cl.** **D14/440; D14/250**

(58) **Field of Classification Search** D14/250,
D14/251, 253, 240, 217, 496, 440, 203.3,
D14/203.4, 203.5, 203.8, 432, 439, 300;
D3/218, 215, 201; 220/4.02; 248/309.1;
361/679.56, 679.03; 379/426, 433.11, 455;
455/575.1, 575.8; 190/100; 206/305, 320
See application file for complete search history.

(56) **References Cited**

U.S. PATENT DOCUMENTS

D574,819 S *	8/2008	Andre et al.	D3/269
D597,089 S *	7/2009	Khan et al.	D14/250
D615,536 S *	5/2010	Richardson et al.	D14/250
D623,640 S *	9/2010	Freeman	D14/250
D626,540 S *	11/2010	Brown et al.	D14/250
D634,741 S *	3/2011	Richardson et al.	D14/250

D644,635 S *	9/2011	Richardson et al.	D14/250
D653,202 S *	1/2012	Hasbrook et al.	D13/103
8,132,670 B1 *	3/2012	Chen	206/320
D659,139 S *	5/2012	Gengler	D14/392
D662,503 S *	6/2012	Akana et al.	D14/439
D663,295 S *	7/2012	Fahrendorff et al.	D14/250
D663,947 S *	7/2012	Jertson	D3/218
2009/0186264 A1 *	7/2009	Huang	429/96
2010/0289390 A1 *	11/2010	Kenney	312/223.1

* cited by examiner

Primary Examiner — Cynthia Underwood

(74) *Attorney, Agent, or Firm* — Dickstein Shapiro LLP

(57) **CLAIM**

The ornamental design for a mobile terminal cover, as shown.

DESCRIPTION

FIG. 1 is a front view of a mobile terminal cover showing my new design;
 FIG. 2 is a rear view thereof;
 FIG. 3 is a top plan view thereof;
 FIG. 4 is a bottom plan view thereof;
 FIG. 5 is a left side view thereof;
 FIG. 6 is a right side view thereof;
 FIG. 7 is a perspective view thereof;
 FIG. 8 is a sectional view taken along line 8-8 of FIG. 1, with unclaimed internal structure not shown;
 FIG. 9 is a sectional view taken along line 9-9 of FIG. 1 thereof; and,
 FIG. 10 is a front view showing separated state thereof.

1 Claim, 5 Drawing Sheets

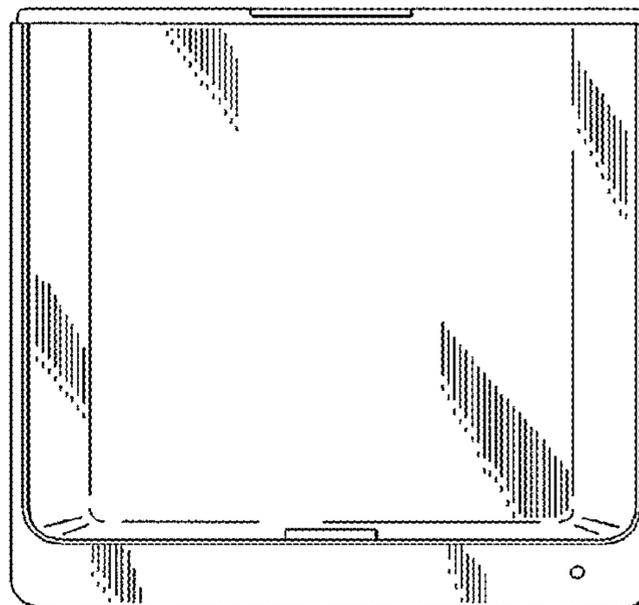
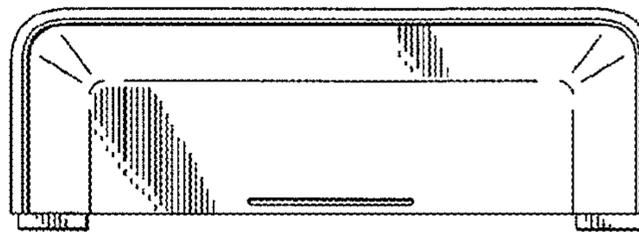
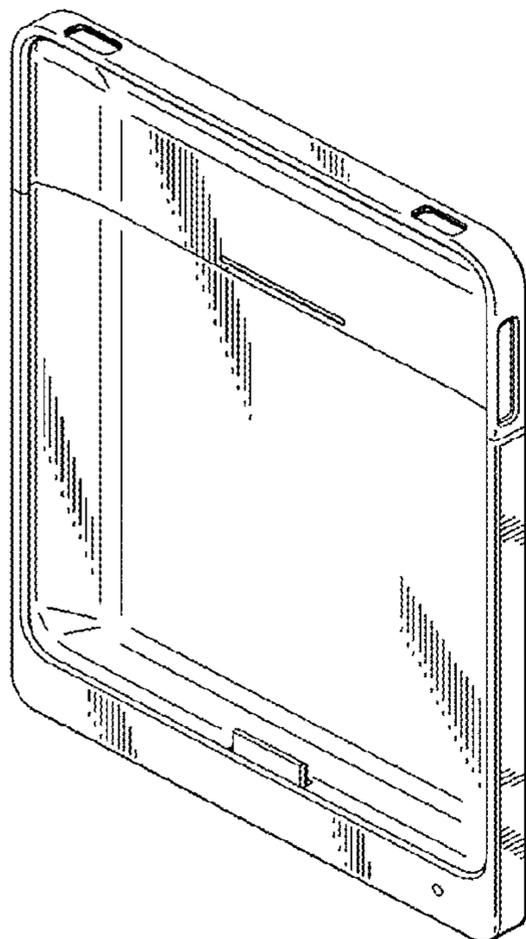


FIG.1

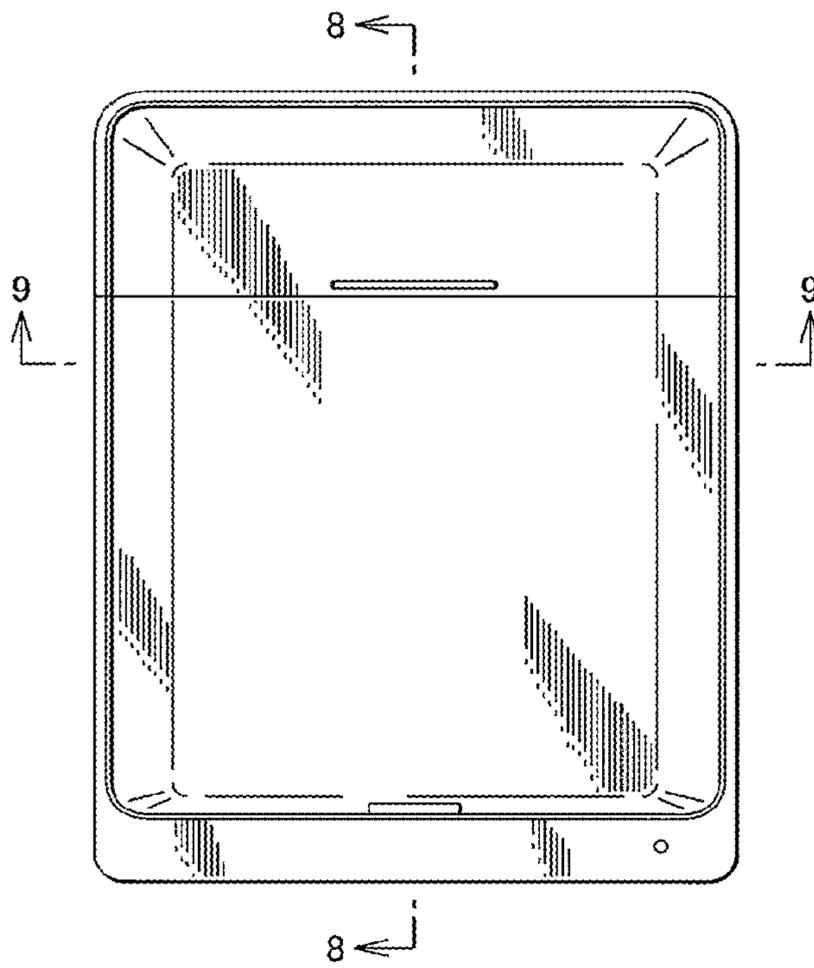


FIG.2

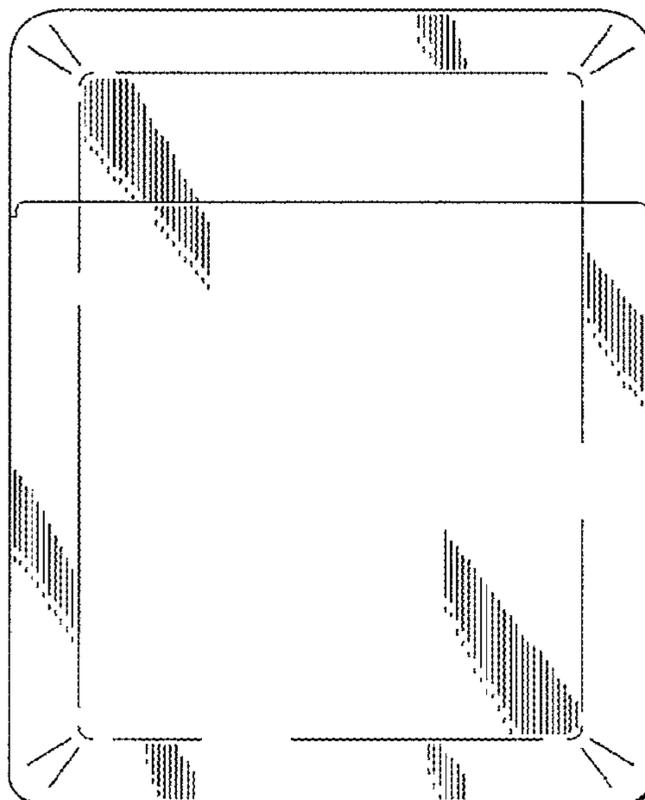


FIG.3



FIG.4




FIG.5



FIG.6



FIG.7

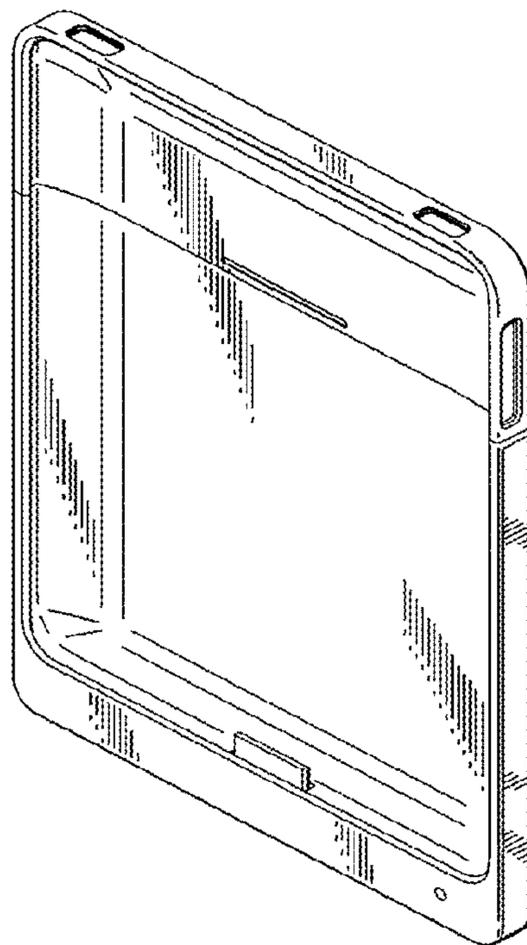


FIG.8



FIG.9

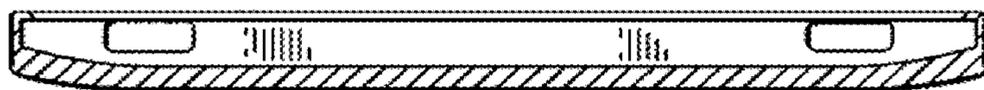


FIG. 10

