



US00D673994S

(12) **United States Design Patent**
Geller

(10) **Patent No.:** **US D673,994 S**

(45) **Date of Patent:** **** Jan. 8, 2013**

(54) **CAMERA STRAP AND CONNECTOR CLIP
FOR USE WITH THE SAME**

(76) Inventor: **Wolfgang-Peter Geller**, Garlstorf (DE)

(**) Term: **14 Years**

(21) Appl. No.: **29/407,823**

(22) Filed: **Dec. 2, 2011**

(30) **Foreign Application Priority Data**

Jun. 22, 2011 (EP) 1881756-0001

(51) **LOC (9) Cl.** **16-10**

(52) **U.S. Cl.** **D16/243**

(58) **Field of Classification Search** D16/130-132,
D16/237-245; D14/140.6, 251; D8/349;
248/176.1, 177.1, 187.1; 396/419, 428;
D2/625-627; D3/243, 287, 290, 327; D21/826,
D21/839

See application file for complete search history.

(56) **References Cited**

U.S. PATENT DOCUMENTS

D252,931 S * 9/1979 Tamarin D16/243
4,416,405 A * 11/1983 Caillouet 224/257
D281,483 S * 11/1985 Faidide D8/367
D314,394 S * 2/1991 Cardwell D16/243
D359,836 S * 7/1995 Shuler D29/101.5

D361,665 S * 8/1995 Izumi D3/318
D363,877 S * 11/1995 Dee D8/373
D403,161 S * 12/1998 Lin D3/318
D462,710 S * 9/2002 Babcock D17/20
D463,124 S * 9/2002 Godshaw et al. D3/318
D512,307 S * 12/2005 Ahrens D9/434
D513,034 S * 12/2005 Boron et al. D17/20
D532,201 S * 11/2006 Esch D3/327
D564,407 S * 3/2008 Beck D11/200
D570,603 S * 6/2008 Wu et al. D3/327
D619,354 S * 7/2010 Mudrick D3/208

* cited by examiner

Primary Examiner — Robert M Spear

Assistant Examiner — Vy Koenig

(74) *Attorney, Agent, or Firm* — Sand & Sebolt

(57) **CLAIM**

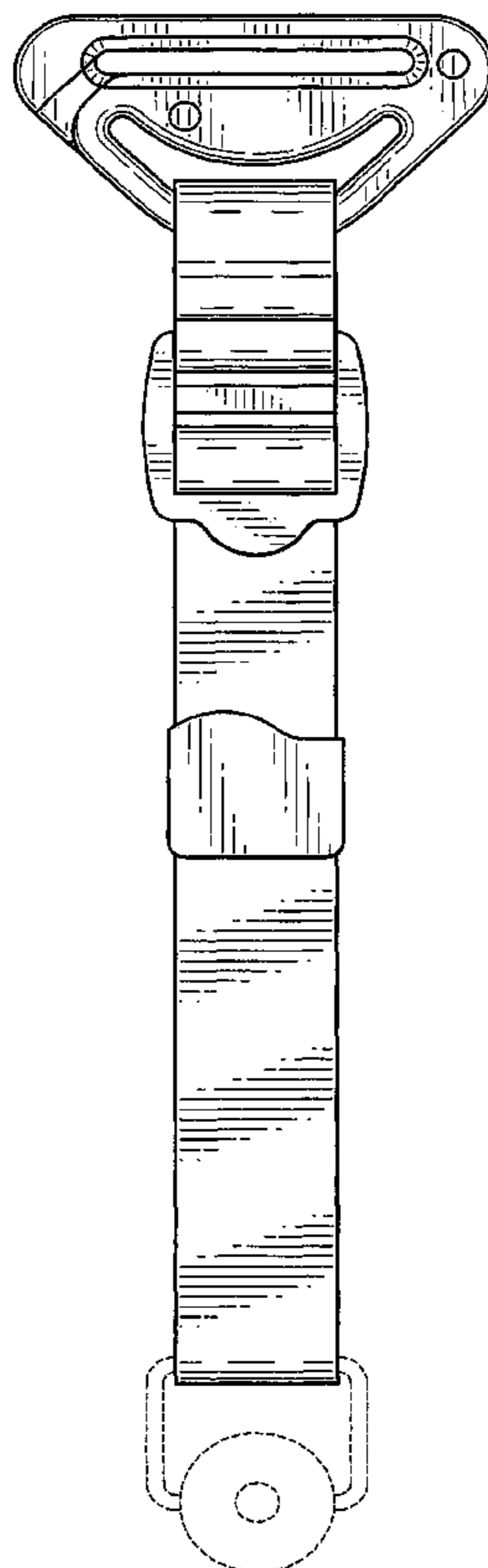
The ornamental design for a camera strap and connector clip for use with the same, as shown and described.

DESCRIPTION

FIG. 1 is a front view of the camera strap and connector clip for use with the same in accordance with the present design; FIG. 2 is a left side view thereof; FIG. 3 is a right side view thereof; and, FIG. 4 is a rear view thereof.

A camera accessory is shown in broken lines for illustrative purposes only and forms no part of the claimed design.

1 Claim, 2 Drawing Sheets



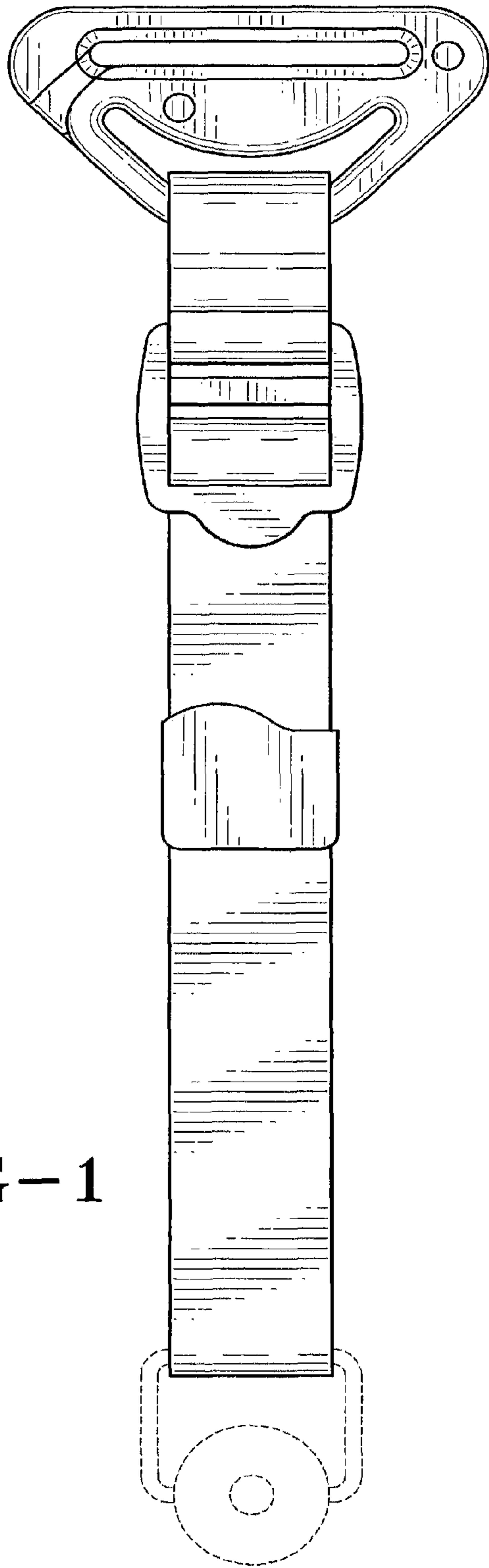


FIG-1

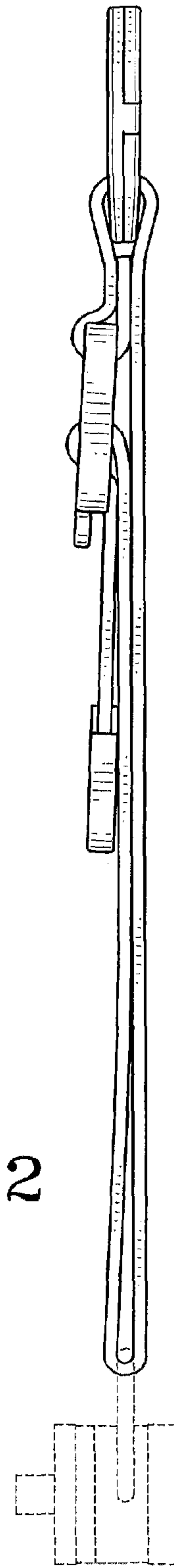


FIG-2

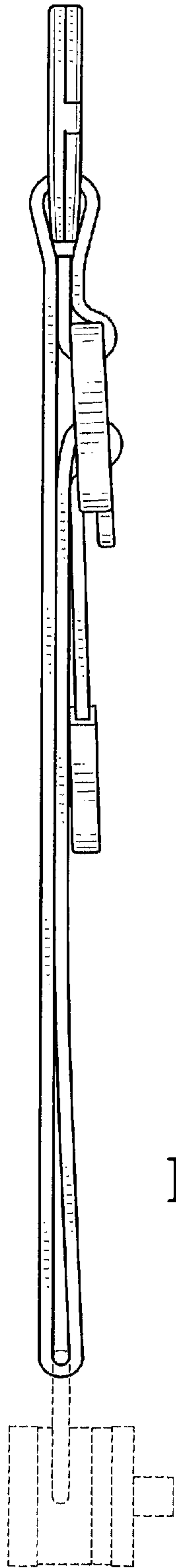


FIG-3

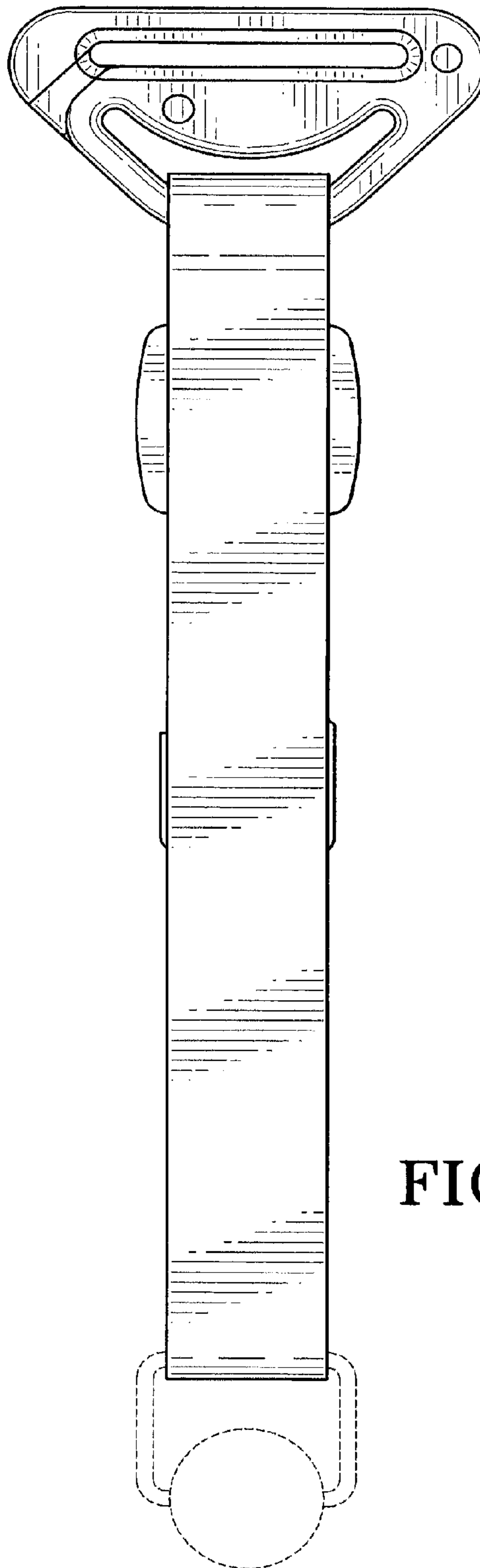


FIG-4