



US00D671478S

(12) **United States Design Patent**
Baum et al.

(10) **Patent No.:** **US D671,478 S**

(45) **Date of Patent:** **** Nov. 27, 2012**

(54) **WHEEL OR WHEEL COVER**

(75) Inventors: **Stephan Baum**, Olching (DE); **Gert Pollmann**, Boehmfeld (DE)

(73) Assignee: **Bayerische Motoren Werke Aktiengesellschaft**, Munich (DE)

(**) Term: **14 Years**

(21) Appl. No.: **29/417,648**

(22) Filed: **Apr. 6, 2012**

(30) **Foreign Application Priority Data**

Oct. 7, 2011 (DE) 402011005029

(51) **LOC (9) Cl.** **12-16**

(52) **U.S. Cl.** **D12/209**

(58) **Field of Classification Search** D12/204-213;
301/37.101, 64.101, 65, 64.201

See application file for complete search history.

(56) **References Cited**

U.S. PATENT DOCUMENTS

D384,630 S *	10/1997	Bhambra	D12/209
D425,470 S *	5/2000	Pfeiffer et al.	D12/209
D428,377 S *	7/2000	Kubosaki et al.	D12/209
D430,841 S *	9/2000	Tanghetti	D12/209
D445,749 S *	7/2001	Kuninari et al.	D12/209
D451,062 S *	11/2001	Yoshida	D12/209
D455,693 S *	4/2002	Sato et al.	D12/209
D470,093 S	2/2003	Frizzi		
D472,509 S *	4/2003	Laengerer	D12/209
D504,096 S *	4/2005	Nakagawa et al.	D12/209
D514,494 S *	2/2006	Scheu	D12/209
D535,933 S	1/2007	Markefka		

D581,337 S *	11/2008	Juergens et al.	D12/209
D589,425 S	3/2009	Theiss		
D619,524 S	7/2010	Gabath		
D619,951 S *	7/2010	Baum	D12/209
D631,812 S	2/2011	Juergens et al.		
D631,814 S *	2/2011	Baum	D12/209
D648,255 S *	11/2011	Scheinutte	D12/209
D652,361 S *	1/2012	Forschner	D12/209
D654,842 S *	2/2012	Blasi	D12/209
D655,660 S *	3/2012	Stucki	D12/209

FOREIGN PATENT DOCUMENTS

DE	M8908658.9	8/1990
DE	40010998.0	3/2001
EM	000511639-0003	6/2006
EM	000825609-0002	11/2009
EM	001635897-0002	10/2010
EM	001635897-0003	10/2010
EM	001772922-0017	10/2010

* cited by examiner

Primary Examiner — Stacia Cadmus

(74) *Attorney, Agent, or Firm* — Crowell & Moring LLP

(57) **CLAIM**

The ornamental design for a wheel or wheel cover, as shown and described.



DESCRIPTION

FIG. 1 is a front view of a wheel or wheel cover according to our design; and,

FIG. 2 is a perspective view thereof.

The broken line showing of the rear of the wheel and the bolt holes and center opening in the central hub area is included for the purpose of illustrating environment and forms no part of the claimed design.

1 Claim, 1 Drawing Sheet



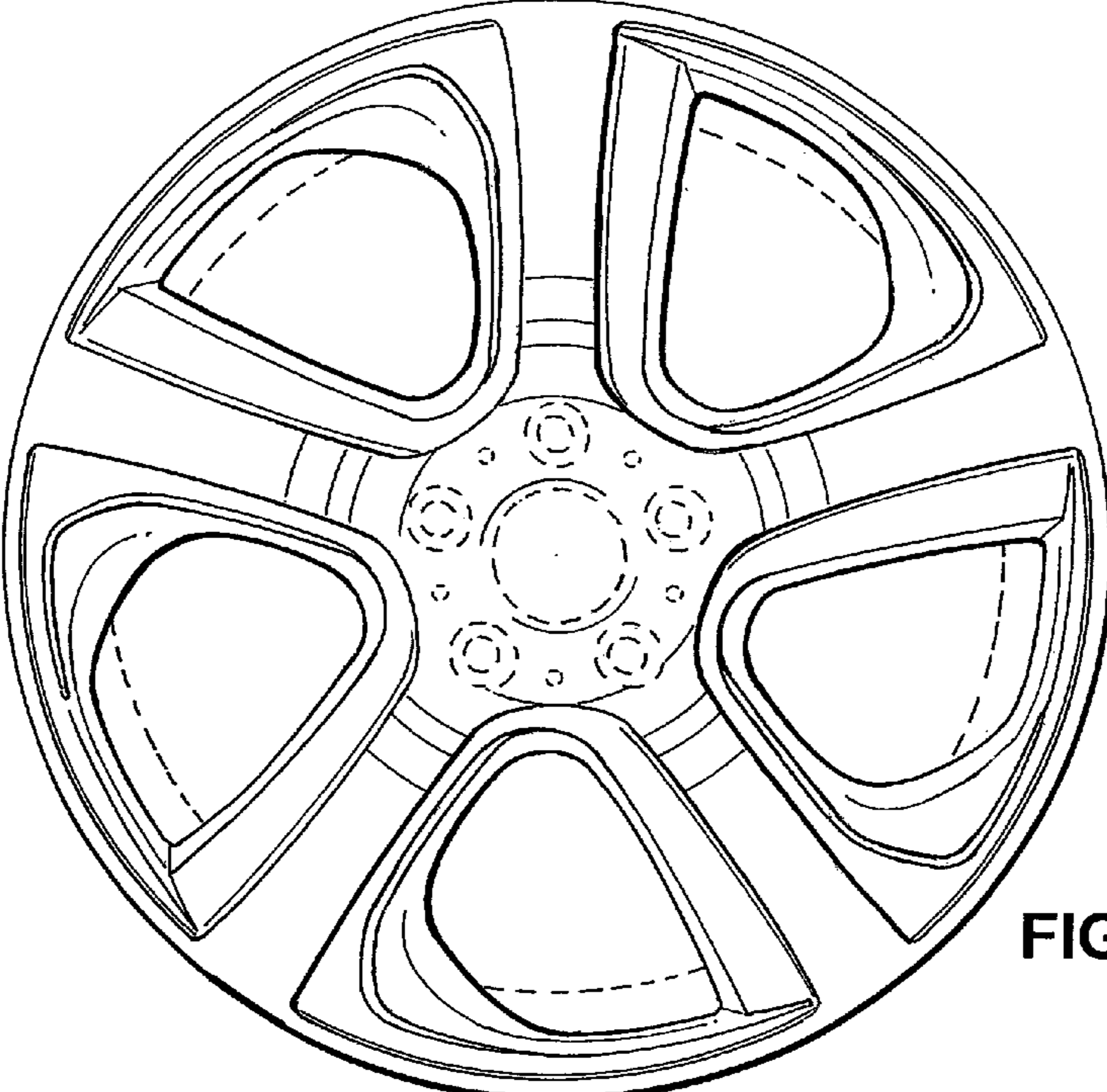


FIG. 1




FIG. 2