



US00D670700S

(12) **United States Design Patent**  
**Halsinger et al.**

(10) **Patent No.:** **US D670,700 S**

(45) **Date of Patent:** **\*\* Nov. 13, 2012**

(54) **ELECTRONIC PEN**

(75) Inventors: **Kai Halsinger**, Portland, OR (US);  
**Pierre Harper**, Santa Cruz, CA (US);  
**Samuel James Amis**, Portland, OR (US)

(73) Assignee: **Wacom Co., Ltd.**, Kazo-shi (JP)

(\*\*) Term: **14 Years**

(21) Appl. No.: **29/412,789**

(22) Filed: **Feb. 7, 2012**

(30) **Foreign Application Priority Data**

Aug. 8, 2011 (JP) ..... 2011-18160 U

(51) **LOC (9) Cl.** ..... **14-02**

(52) **U.S. Cl.** ..... **D14/411**

(58) **Field of Classification Search** ..... D8/61;  
D14/411; D19/35, 36, 41-51, 54-58; 401/55,  
401/99, 100, 104-107, 196, 197, 202, 208,  
401/209, 213, 192, 195, 243; 708/107; 345/179,  
345/173; 178/19.01; 700/94

See application file for complete search history.

(56) **References Cited**

**U.S. PATENT DOCUMENTS**

D230,403 S \* 2/1974 Englund ..... D14/431  
D417,206 S \* 11/1999 Hirota ..... D14/411  
D527,050 S \* 8/2006 Hirota ..... D19/51  
D584,772 S \* 1/2009 Hackenberg et al. .... D19/51  
D602,527 S 10/2009 Heck  
D614,623 S 4/2010 Crisp  
D634,747 S \* 3/2011 Wong et al. .... D14/411  
D644,227 S \* 8/2011 Son ..... D14/411  
D647,961 S \* 11/2011 Zhang ..... D19/43

**FOREIGN PATENT DOCUMENTS**

JP 717125-2 S 1/1993

\* cited by examiner

*Primary Examiner* — Austin Murphy

(74) *Attorney, Agent, or Firm* — Christensen O'Connor Johnson Kindness PLLC

(57) **CLAIM**

The ornamental design for an electronic pen, as shown and described.

**DESCRIPTION**

FIG. 1 is a front elevation view of an electronic pen showing our new design;

FIG. 2 is a rear elevation view thereof;

FIG. 3 is a left side elevation view thereof;

FIG. 4 is a right side elevation view thereof;

FIG. 5 is a top plan view thereof;

FIG. 6 is a bottom plan view thereof;

FIG. 7 is a front elevation view of an electronic pen showing a variant of the design;

FIG. 8 is a rear elevation view thereof;

FIG. 9 is a left side elevation view thereof;

FIG. 10 is a right side elevation view thereof;

FIG. 11 is a top plan view thereof;

FIG. 12 is a bottom plan view thereof;

FIG. 13 is a front elevation view of an electronic pen showing a variant of the design;

FIG. 14 is a rear elevation view thereof;

FIG. 15 is a left side elevation view thereof;

FIG. 16 is a right side elevation view thereof;

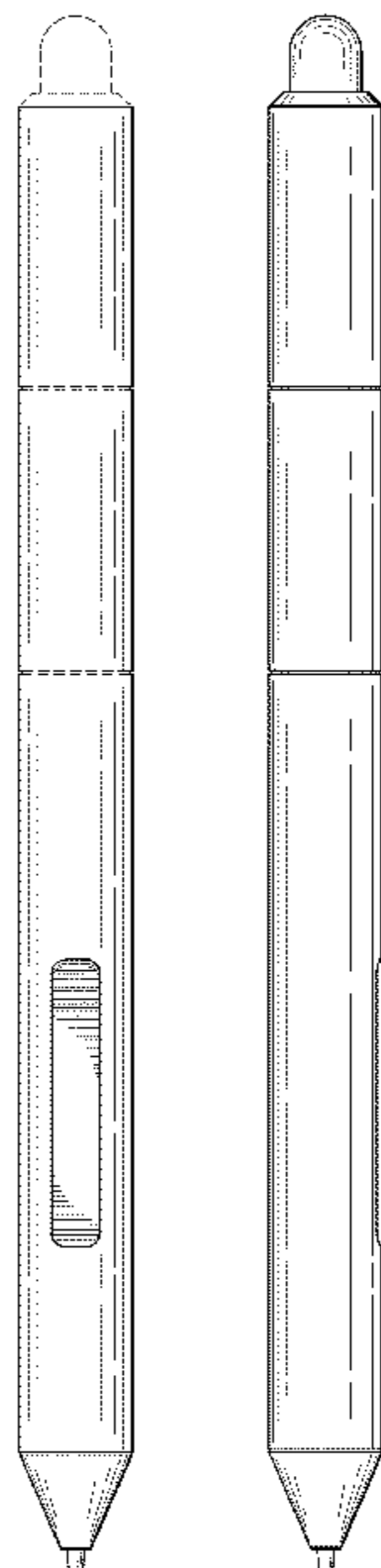
FIG. 17 is a top plan view thereof;


FIG. 18 is a bottom plan view thereof; and,

FIG. 19 is a top front right isometric view thereof.


The broken lines shown in FIGS. 1-5 illustrate environmental subject matter and form no part of the claimed design.

**1 Claim, 7 Drawing Sheets**



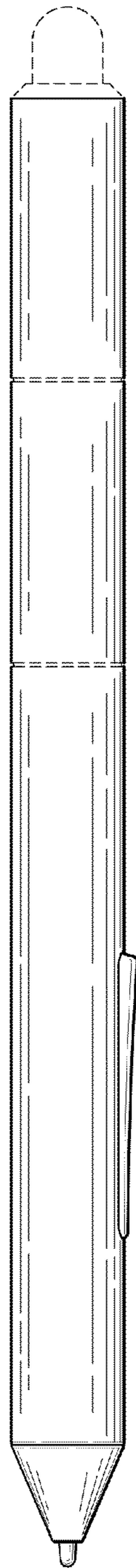


*Fig. 1.*



*Fig. 2.*

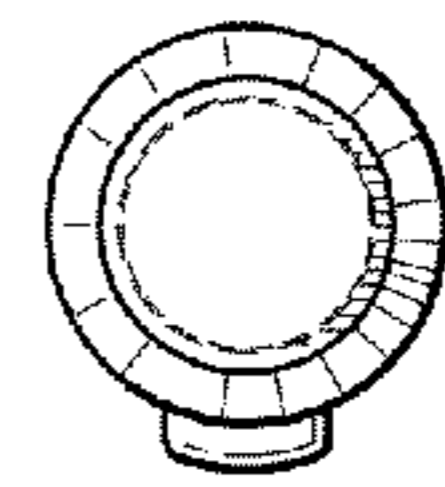
*Fig.3.*



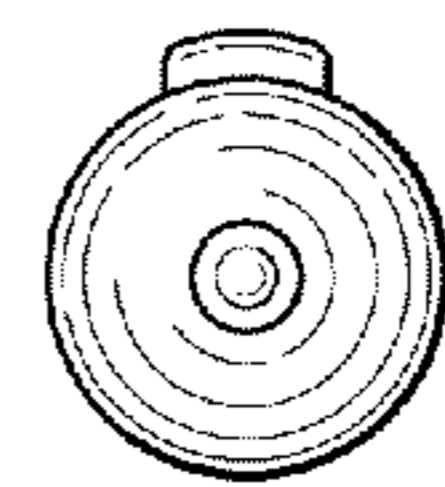
*Fig.4.*




*Fig.5.*




*Fig.6.*

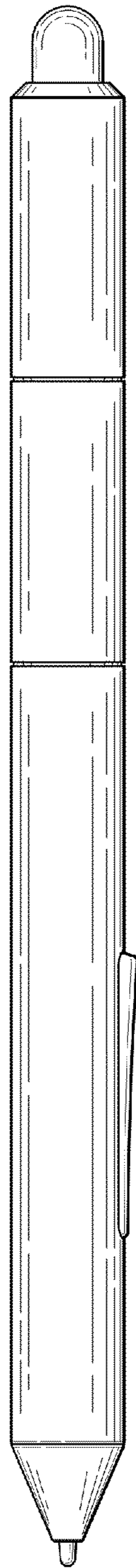




*Fig. 7.*



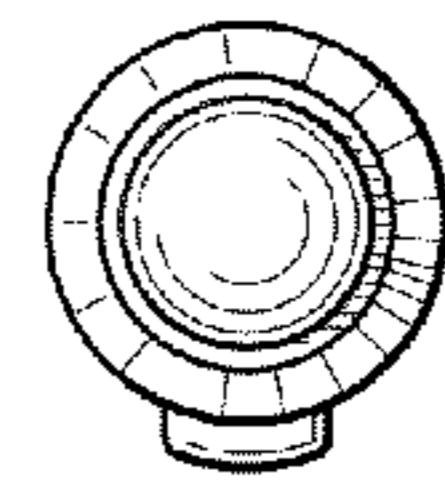
*Fig. 8.*



*Fig. 9.*



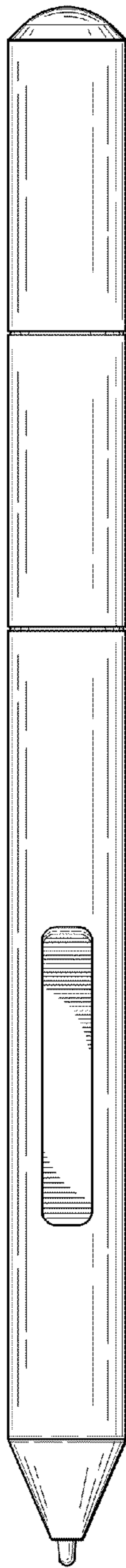
*Fig. 10.*



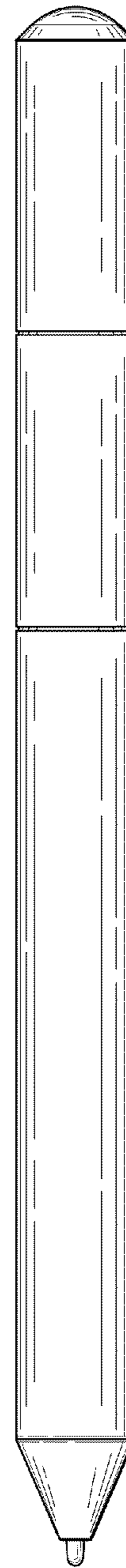
*Fig. 11.*




*Fig. 12.*




*Fig. 13.*



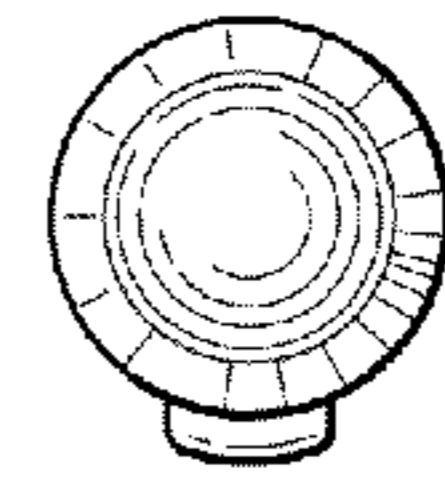
*Fig. 14.*



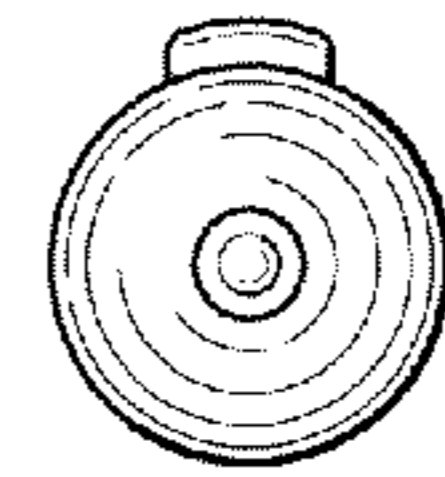
*Fig. 15.*



*Fig. 16.*

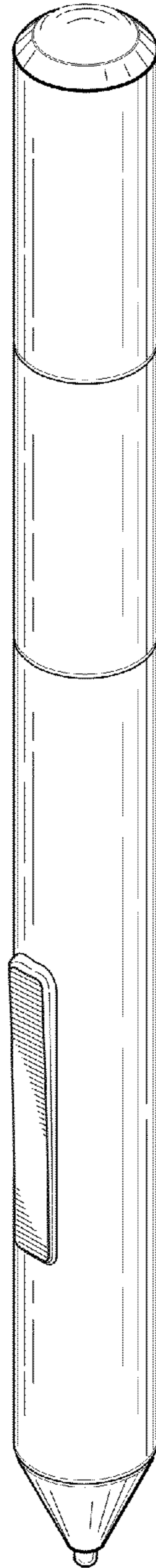


*Fig. 17.*



*Fig. 18.*

*Fig. 19.*





UNITED STATES PATENT AND TRADEMARK OFFICE  
**CERTIFICATE OF CORRECTION**

PATENT NO. : D670,700 S  
APPLICATION NO. : 29/412789  
DATED : November 13, 2012  
INVENTOR(S) : K. Halsinger et al.

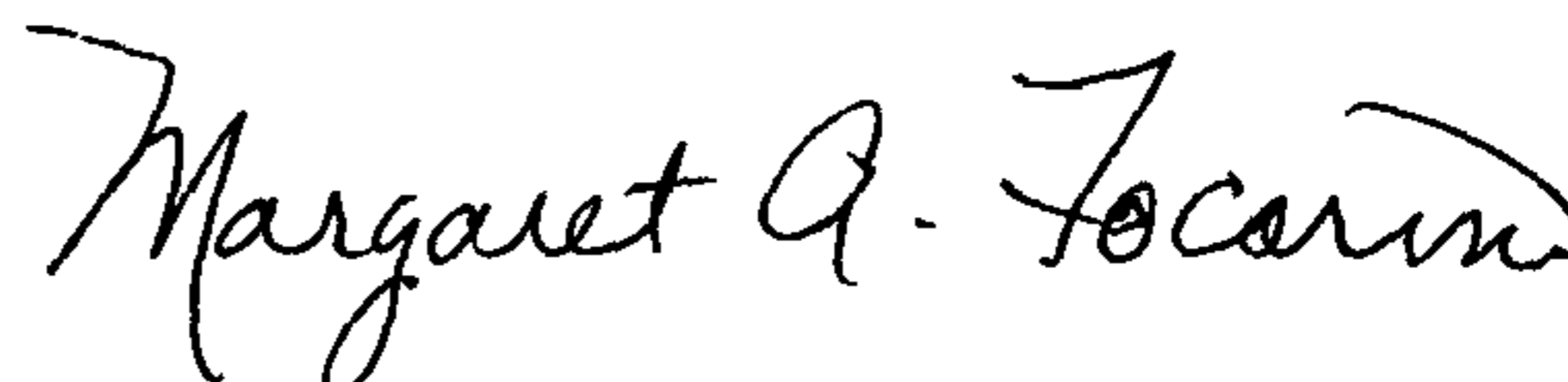
Page 1 of 1

It is certified that error appears in the above-identified patent and that said Letters Patent is hereby corrected as shown below:

On the Title Page

<u>COLUMN</u>	<u>LINE</u>	<u>ERROR</u>
Item (30) col. 1	Foreign Application Priority Data	“Aug. 8, 2011 (JP) 2011-18160 U” should read --Aug. 8, 2011 (JP) 2011-18160--

Signed and Sealed this  
Thirty-first Day of December, 2013



Margaret A. Focarino  
*Commissioner for Patents of the United States Patent and Trademark Office*