



US00D670432S

(12) **United States Design Patent**
Driver

(10) **Patent No.:** **US D670,432 S**

(45) **Date of Patent:** **** Nov. 6, 2012**

(54) **COMB**

(75) Inventor: **Melvin Brian Driver**, Bedfordshire
(GB)

(73) Assignee: **M D C Exports, Limited**, Luton,
Bedfordshire (GB)

(**) Term: **14 Years**

(21) Appl. No.: **29/389,530**

(22) Filed: **Apr. 13, 2011**

(30) **Foreign Application Priority Data**

Oct. 14, 2010 (EM) 1768391

(51) **LOC (9) Cl.** **28-03**

(52) **U.S. Cl.** **D28/21**

(58) **Field of Classification Search** D28/7,
D28/20-34; 132/53, 112, 126, 150, 208,
132/219.216; D32/49; 15/142, 143.1; D30/158,
D30/159

See application file for complete search history.

(56) **References Cited**

U.S. PATENT DOCUMENTS

D274,847 S *	7/1984	Allpress	D28/21
D441,136 S *	4/2001	Leman	D28/31
D469,587 S *	1/2003	Ehrmann	D30/158
D495,089 S *	8/2004	Tomaro	D28/21
D500,644 S *	1/2005	Cavanaugh	D7/696
D524,983 S *	7/2006	Smith et al.	D28/31
D644,376 S *	8/2011	Morrill	D28/21

* cited by examiner

Primary Examiner — Zenia Bennett

(74) *Attorney, Agent, or Firm* — Brinks Hofer Gilson & Lione

(57) **CLAIM**

The ornamental design for a comb, as shown and described.

DESCRIPTION

FIG. 1 is a top perspective view of a comb of my new design; FIG. 2 is a perspective view from underneath of my new design; FIG. 3 is an end view of my new design; FIG. 4 is a top plan view of my new design; FIG. 5 is a side view of my new design, the opposite side view being a mirror image thereof; and, FIG. 6 is a bottom plan view of my new design.

1 Claim, 6 Drawing Sheets





Fig. 1



Fig. 2




Fig. 3

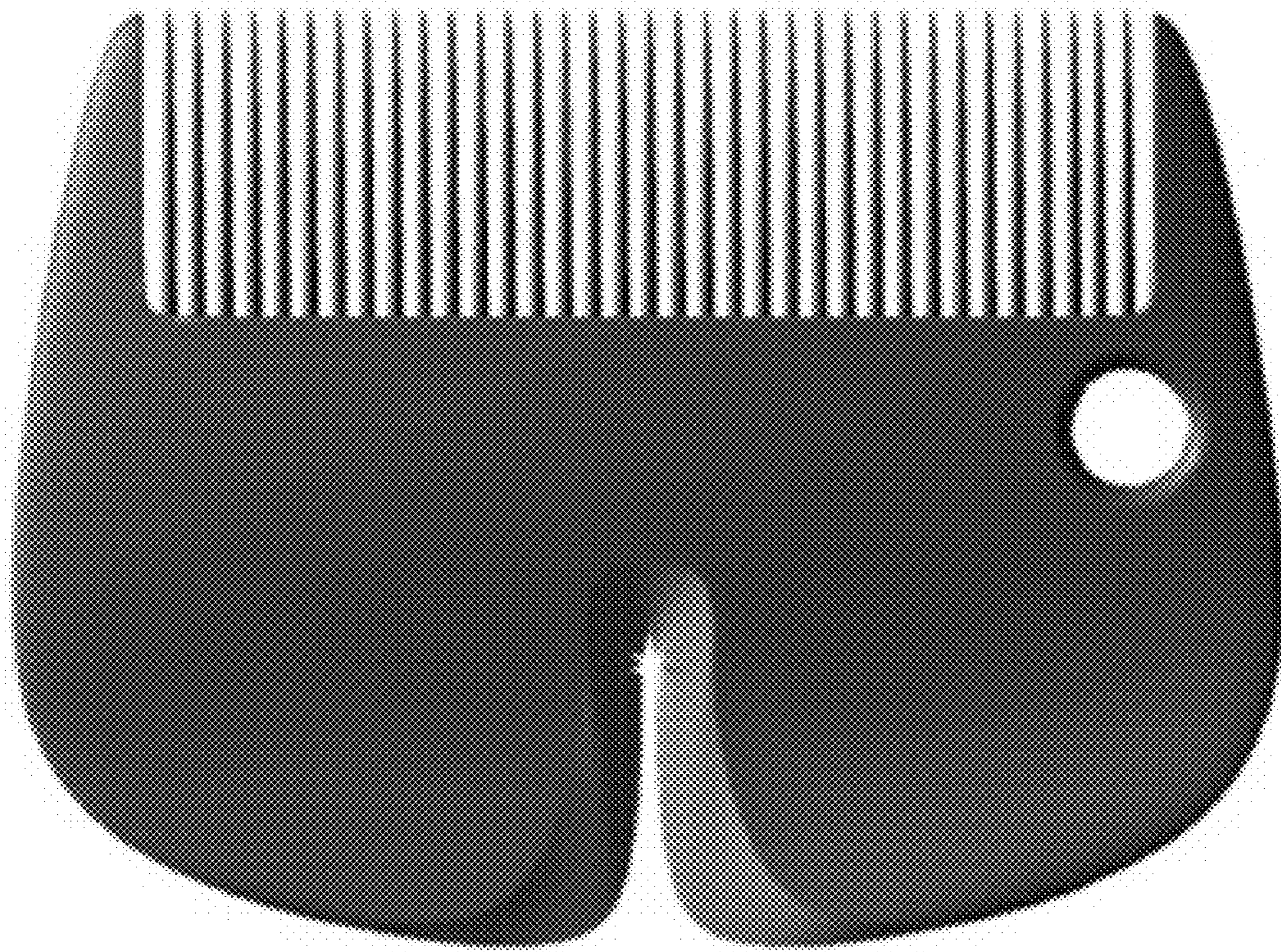


Fig. 4




Fig. 5




Fig. 6