



US00D670124S

(12) **United States Design Patent**
Beuerle

(10) **Patent No.:** **US D670,124 S**
(45) **Date of Patent:** **** Nov. 6, 2012**

(54) **PILLOWCASE**

(76) Inventor: **Stephen C. Beuerle**, San Diego, CA
(US)

(**) Term: **14 Years**

(21) Appl. No.: **29/406,493**

(22) Filed: **Nov. 15, 2011**

Related U.S. Application Data

(63) Continuation-in-part of application No. 29/386,330, filed on Feb. 28, 2011, now Pat. No. Des. 660,069, which is a continuation-in-part of application No. 29/378,953, filed on Nov. 11, 2010, now Pat. No. Des. 649,824, which is a continuation-in-part of application No. 29/378,230, filed on Nov. 1, 2010, now Pat. No. Des. 649,823.

(51) **LOC (9) Cl.** **06-09**

(52) **U.S. Cl.** **D6/601**

(58) **Field of Classification Search** D6/595,
D6/596, 601-603; D2/719; 5/485, 922,
5/907, 646, 639, 640, 490, 491

See application file for complete search history.

(56) **References Cited**

U.S. PATENT DOCUMENTS

1,285,421	A	11/1918	Seidler	
3,242,511	A *	3/1966	Fultz et al.	5/655.9
4,768,247	A	9/1988	Beier	
D309,227	S *	7/1990	Popiolkowski	D6/601
5,070,558	A	12/1991	Fenley	
D356,948	S	4/1995	Nahatchewitz	
5,566,410	A	10/1996	Schaechter	
5,898,962	A *	5/1999	McNeal	5/639
D413,477	S	9/1999	Chaney	

6,041,458	A	3/2000	Vickers et al.	
6,156,363	A	12/2000	Chen et al.	
D448,960	S *	10/2001	Leverette	D6/596
D485,723	S *	1/2004	Salazar	D6/601
7,089,617	B1	8/2006	Lauro	
7,249,389	B2	7/2007	Russell	
7,614,961	B2	11/2009	Schmitz	
7,730,564	B2	6/2010	Moore	
D637,437	S	5/2011	Lewis, II	
D644,056	S	8/2011	Shuler	
D649,824	S *	12/2011	Beuerle	D6/601
D663,151	S *	7/2012	Beuerle	D6/601
2003/0126685	A1 *	7/2003	Fryer	5/655
2008/0242187	A1	10/2008	Smith et al.	
2012/0079657	A1 *	4/2012	Holyfield	5/490

* cited by examiner

Primary Examiner — Janice Seeger

(74) *Attorney, Agent, or Firm* — Procopio Cory Hargreaves & Savitch LLP

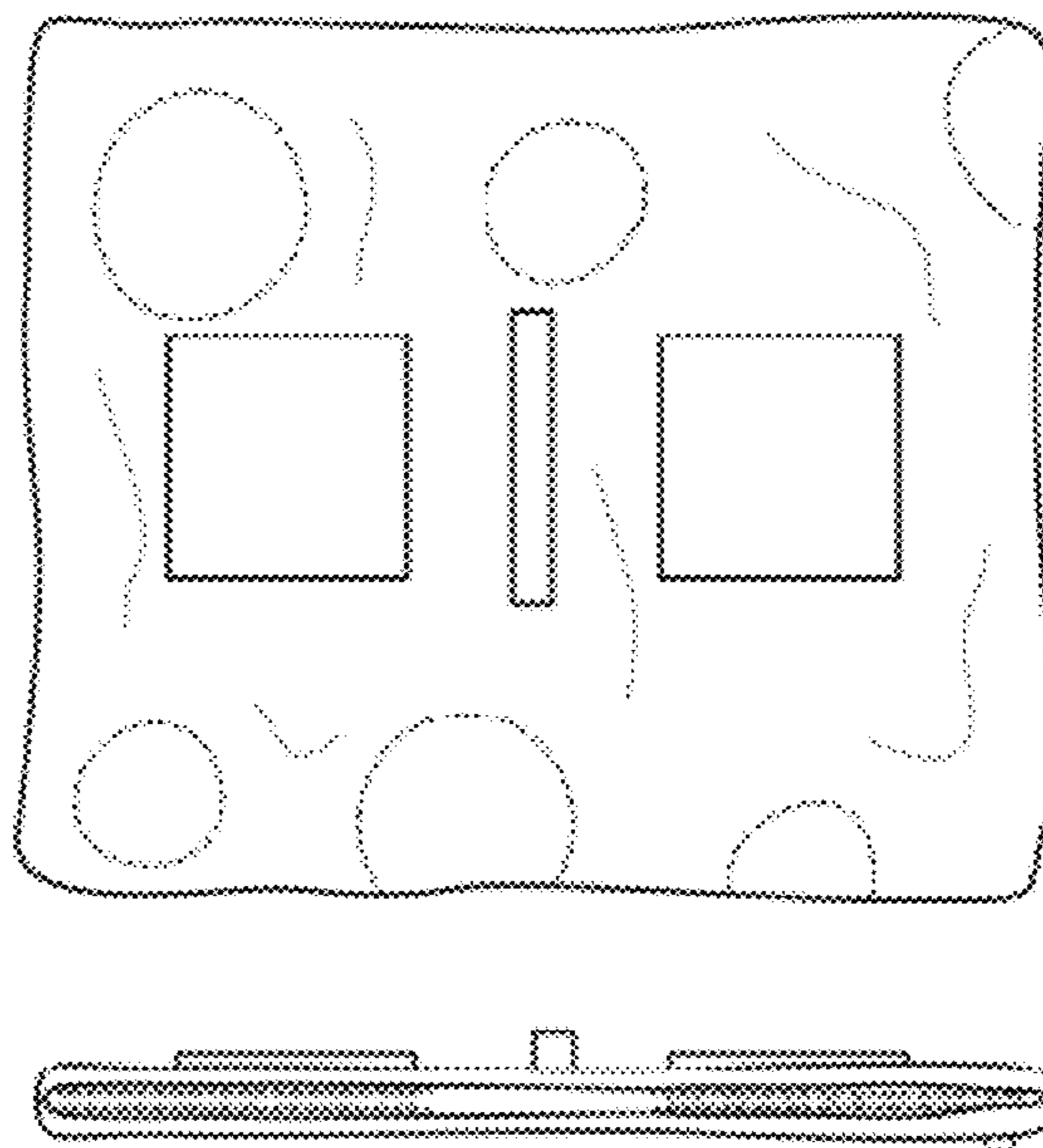
(57) **CLAIM**

The ornamental design for a pillowcase, as shown and described.

DESCRIPTION

FIG. 1 is bottom plan view of the pillowcase; FIG. 2 is a top plan view of the pillowcase; FIG. 3 is a front elevational view of an embodiment of a pillowcase; FIG. 4 is a rear elevational view of the pillowcase; FIG. 5 is a left side elevational view of the pillowcase; and, FIG. 6 is a right side elevational view of the pillowcase. The broken lines shown in FIGS. 1-6 are included for the purpose of illustrating environmental elements only and form no part of the claimed design. The hook and loop fasteners shown in FIG. 3 form no part of the claimed design.

1 Claim, 2 Drawing Sheets






FIG. 1

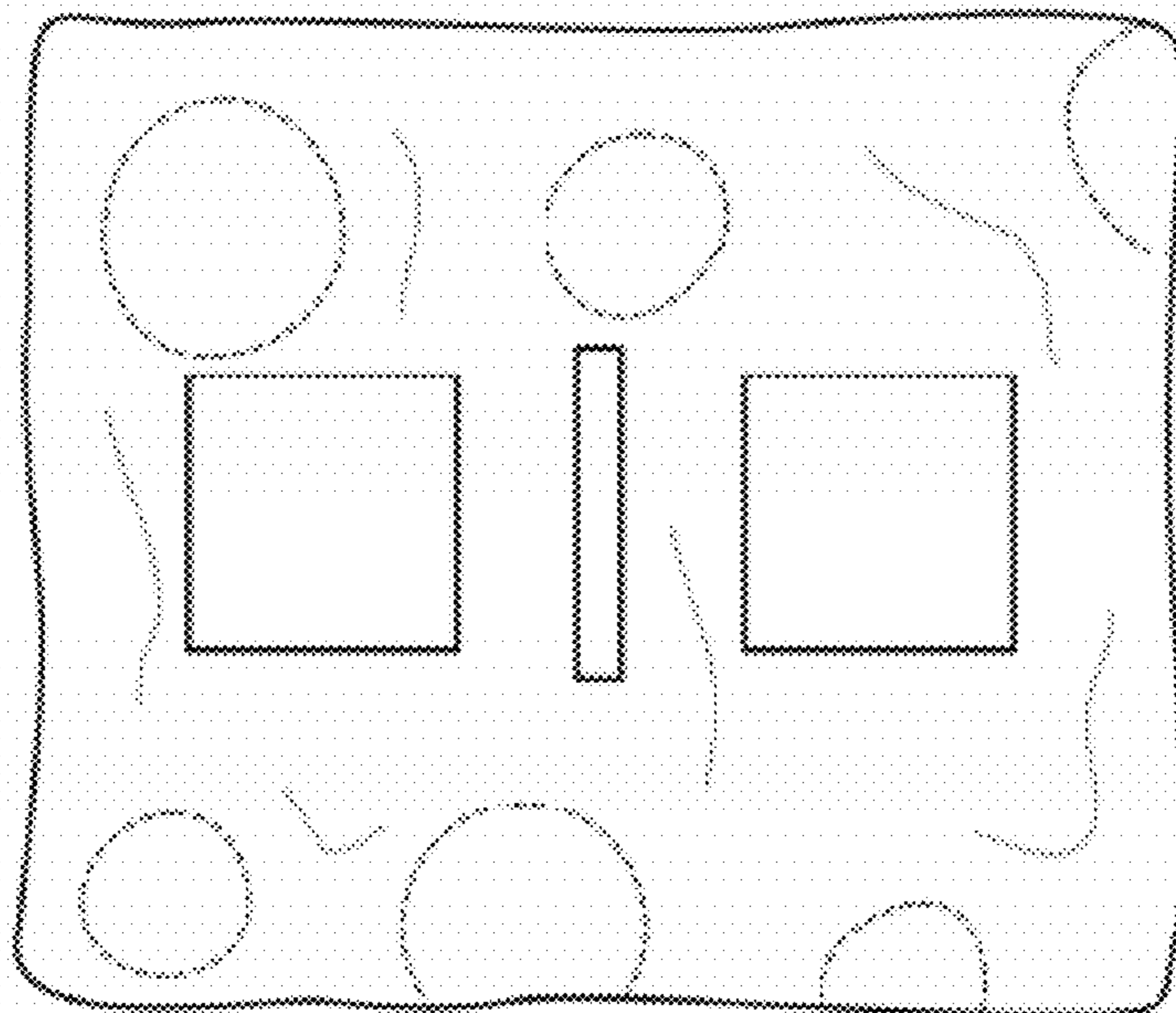


FIG. 2

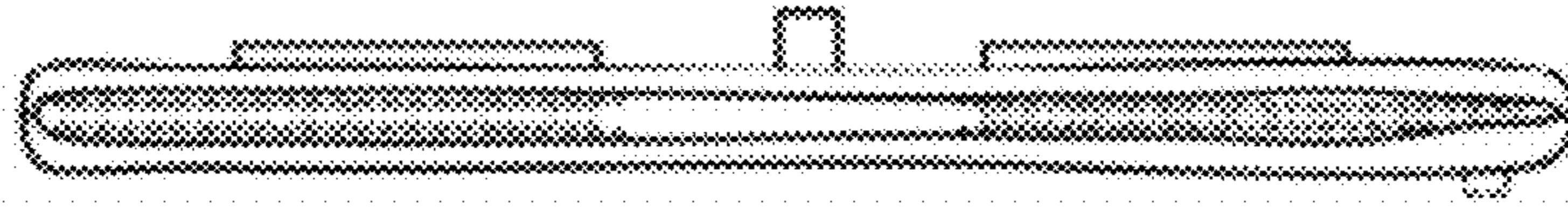


FIG. 3

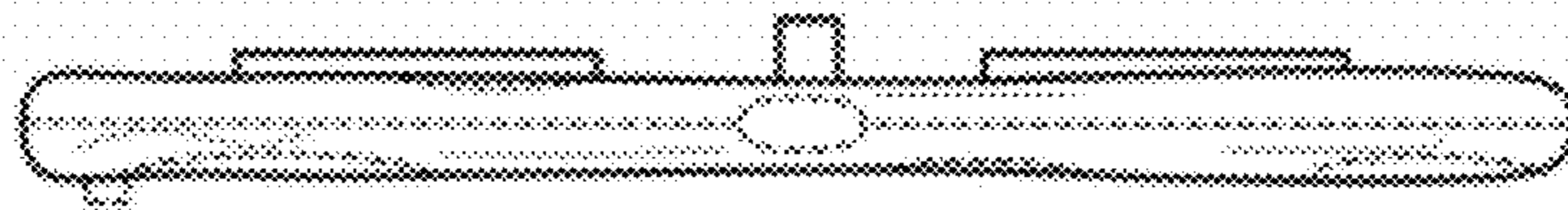


FIG. 4



FIG. 5



FIG. 6