

US00D668458S

(12) **United States Design Patent**
Lee et al.

(10) **Patent No.:** **US D668,458 S**
(45) **Date of Patent:** **** Oct. 9, 2012**

(54) **POUCH FOR CELLULAR PHONE**
(75) Inventors: **Seungil Lee**, Seoul (KR); **Sanghyun Choi**, Seoul (KR); **Hophil Lee**, Gyeonggi-do (KR)

(73) Assignee: **LG Electronics Inc.**, Seoul (KR)

(**) Term: **14 Years**

(21) Appl. No.: **29/400,806**

(22) Filed: **Sep. 1, 2011**

(30) **Foreign Application Priority Data**

Mar. 10, 2011 (KR) 30-2011-0009707

(51) **LOC (9) Cl.** **03-01**

(52) **U.S. Cl.** **D3/303**

(58) **Field of Classification Search** D3/303,
D3/201, 203.5, 205-206, 218, 222, 224, 226-227,
D3/245-246, 282, 315, 900; D14/250, 251,
D14/253; 224/647, 699, 655, 669, 269, 901
See application file for complete search history.

(56) **References Cited**

U.S. PATENT DOCUMENTS

6,016,942 A * 1/2000 Allen 224/197
D476,149 S * 6/2003 Andre et al. D3/218
D547,057 S * 7/2007 Griffin et al. D3/218

D551,856 S * 10/2007 Ko et al. D3/218
D594,849 S * 6/2009 Ko D14/217
D615,078 S * 5/2010 Bradley D14/250
D621,618 S * 8/2010 Fahrendorff et al. D3/303
D648,536 S * 11/2011 Fahrendorff et al. D3/303
8,070,026 B2 * 12/2011 Wadsworth et al. 224/197

* cited by examiner

Primary Examiner — Sheryl Lane

(74) *Attorney, Agent, or Firm* — Morgan, Lewis & Bockius LLP

(57) **CLAIM**

The ornamental design for a pouch for cellular phone, as shown and described.

DESCRIPTION

FIG. 1 is a front, right side, perspective view of a pouch for cellular phone showing our new design;
FIG. 2 is a front view thereof;
FIG. 3 is a rear view thereof;
FIG. 4 is a left side view thereof;
FIG. 5 is a right side view thereof;
FIG. 6 is a top view thereof;
FIG. 7 is a bottom view thereof; and
FIG. 8 is a reference view thereof; and,
FIG. 9 is an enlarged view of the face structure of FIG. 1.
The broken line are included for the purpose of showing portions of the article and form no part of the claimed design.

1 Claim, 9 Drawing Sheets

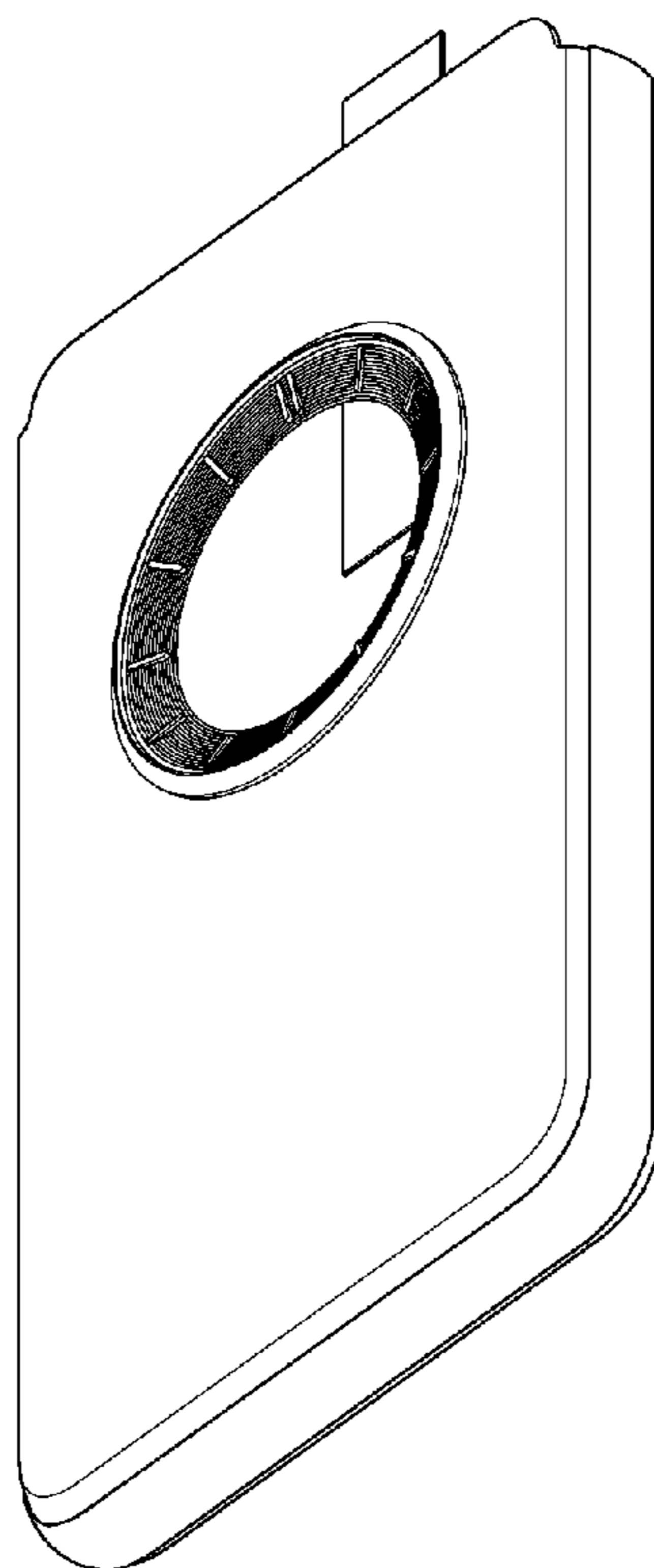


FIG. 1

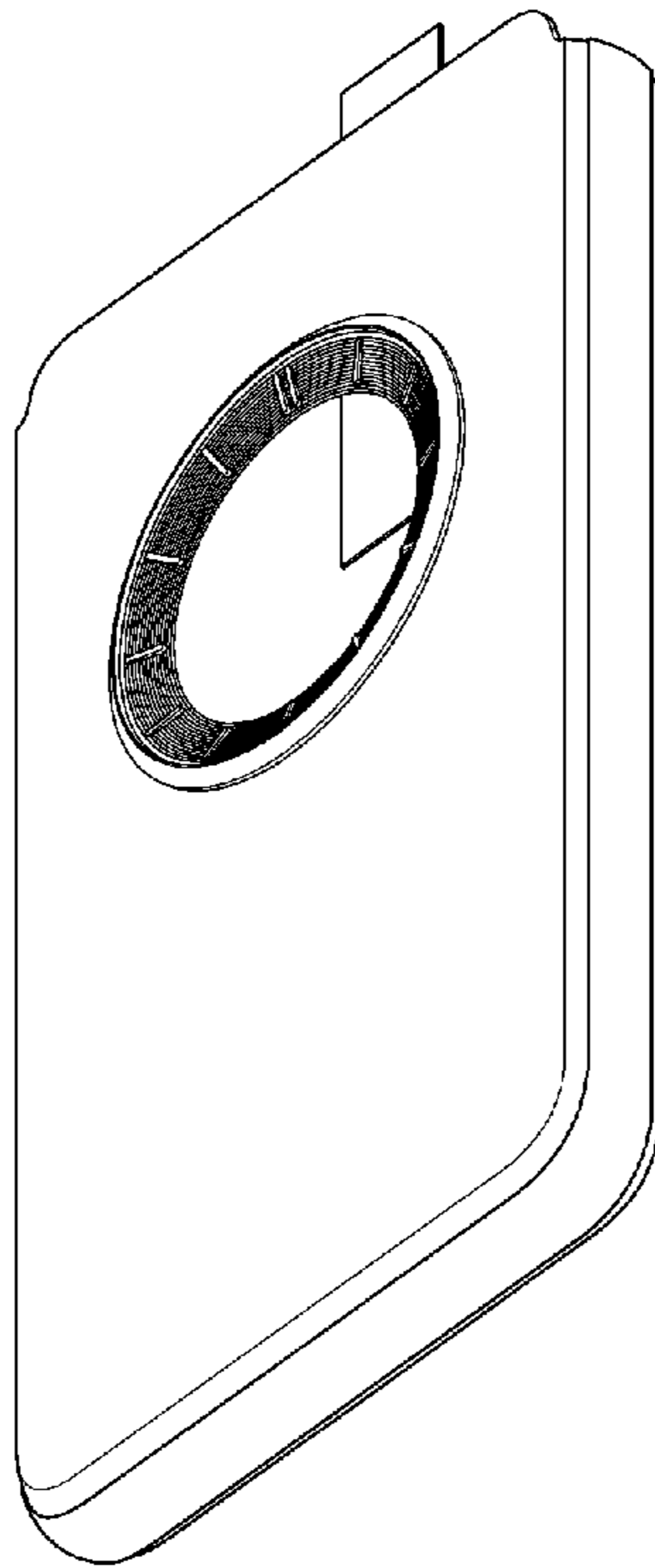


FIG. 2




FIG. 3




FIG. 4



FIG. 5

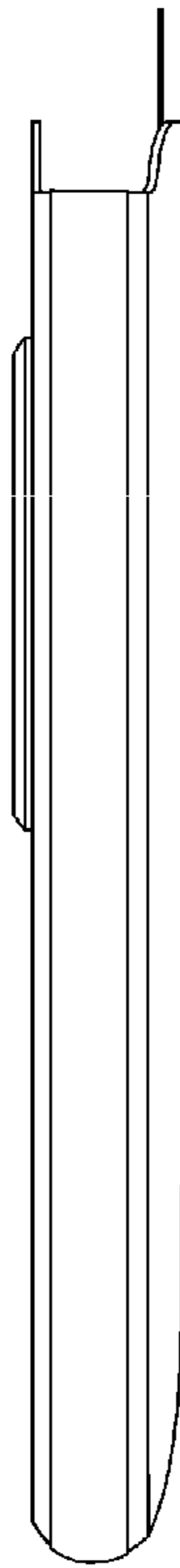


FIG. 6

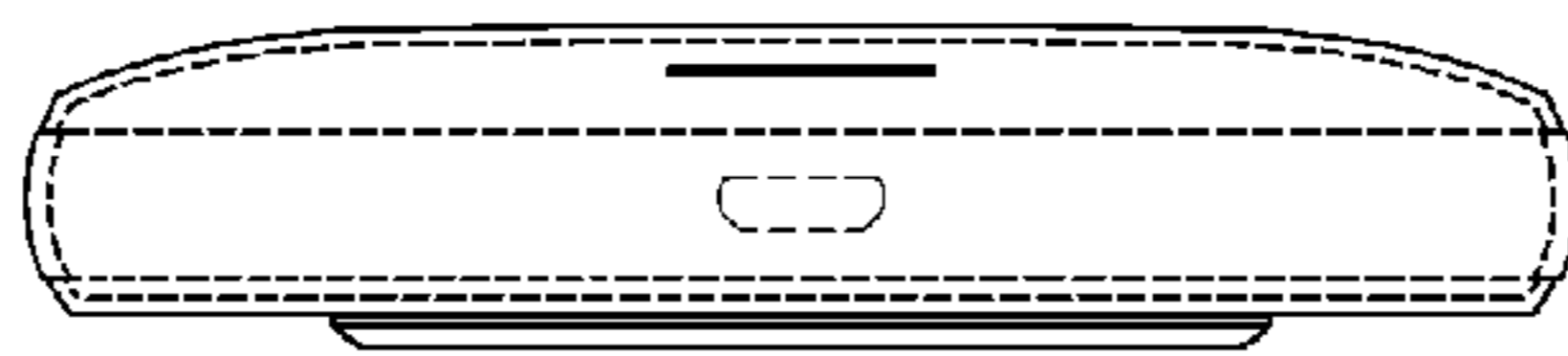


FIG. 7

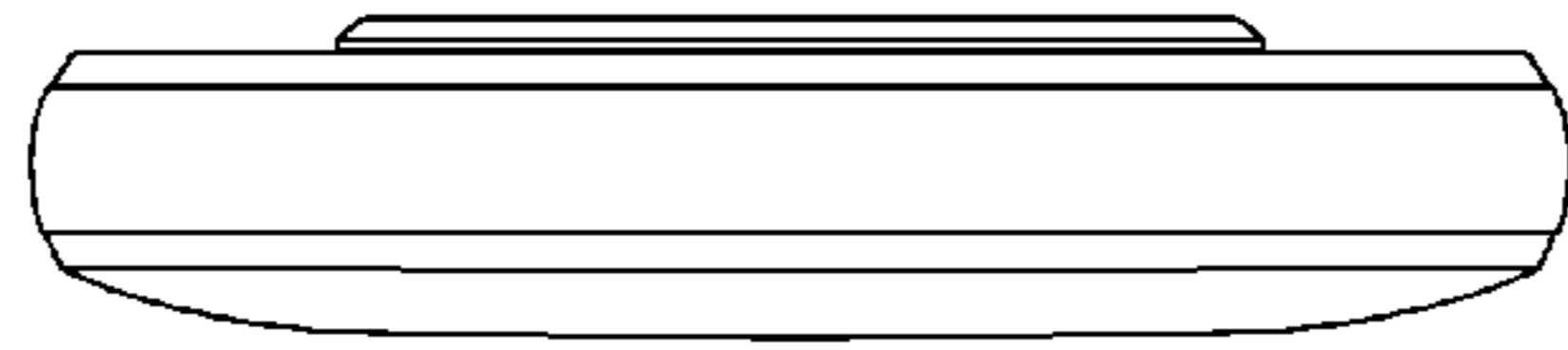


FIG. 8




FIG. 9

