



US00D659730S

(12) **United States Design Patent**  
**Cantlon**

(10) **Patent No.:** **US D659,730 S**

(45) **Date of Patent:** **\*\* May 15, 2012**

(54) **BIT HOLDER**

(75) Inventor: **Nathan C. Cantlon**, Charlo, MT (US)

(73) Assignee: **Jore Corporation**, Ronan, MT (US)

(\*\*) Term: **14 Years**

(21) Appl. No.: **29/397,677**

(22) Filed: **Jul. 19, 2011**

(51) **LOC (9) Cl.** ..... **15-09**

(52) **U.S. Cl.** ..... **D15/140**

(58) **Field of Classification Search** ..... D8/61,  
D8/62, 70, 71, 85, 86; D15/139, 140; 81/54,  
81/57, 57.11, 177.1, 177.85, 436, 441, 901;  
173/90-91, 169-170, 216-217; 279/62,  
279/143, 144, 145, 900, 902; 299/87.1, 106,  
299/107, 109; 408/143, 144, 153, 233; 451/358  
See application file for complete search history.

(56) **References Cited**

**U.S. PATENT DOCUMENTS**

D355,487 S *	2/1995	Broberg	.....	D24/156
D358,082 S *	5/1995	Trezza	.....	D8/70
D402,517 S *	12/1998	Gracia et al.	.....	D8/29
D493,081 S *	7/2004	Chen	.....	D8/29
D525,839 S *	8/2006	Rauckman	.....	D8/29
D567,605 S *	4/2008	Yu	.....	D8/29

D584,933 S *	1/2009	Jergenson et al.	.....	D8/29
D597,110 S *	7/2009	Anitua Aldecoa	.....	D15/139
D619,728 S *	7/2010	Bare et al.	.....	D24/224
D642,882 S *	8/2011	Lane	.....	D8/29
D644,327 S *	8/2011	Singh	.....	D15/139
2006/0254394 A1 *	11/2006	Cantlon et al.	.....	81/125
2007/0187452 A1 *	8/2007	Budzisz	.....	227/147

\* cited by examiner

*Primary Examiner* — Patricia Palasik

(74) *Attorney, Agent, or Firm* — Christensen O'Connor Johnson Kindness PLLC

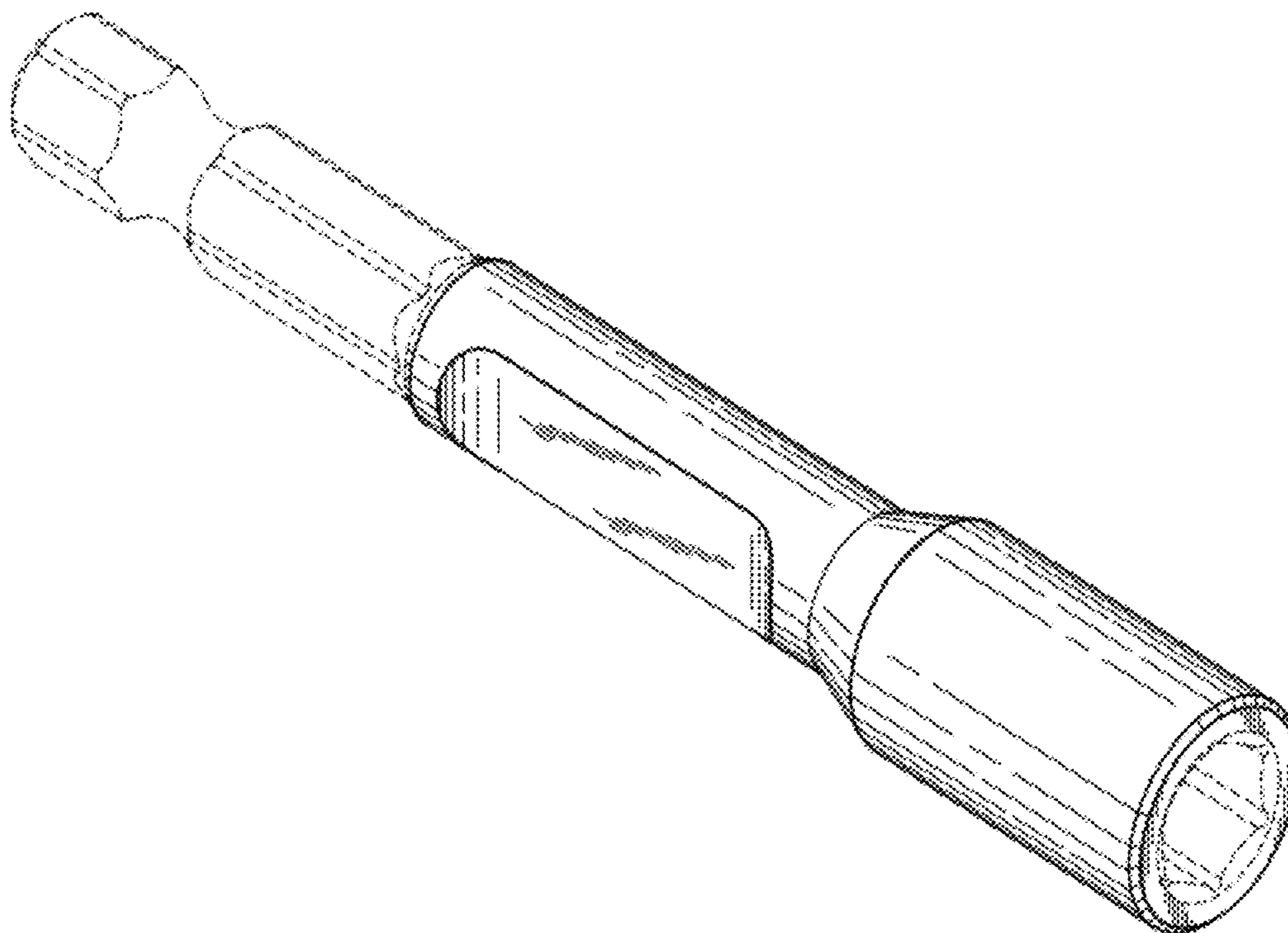
(57) **CLAIM**

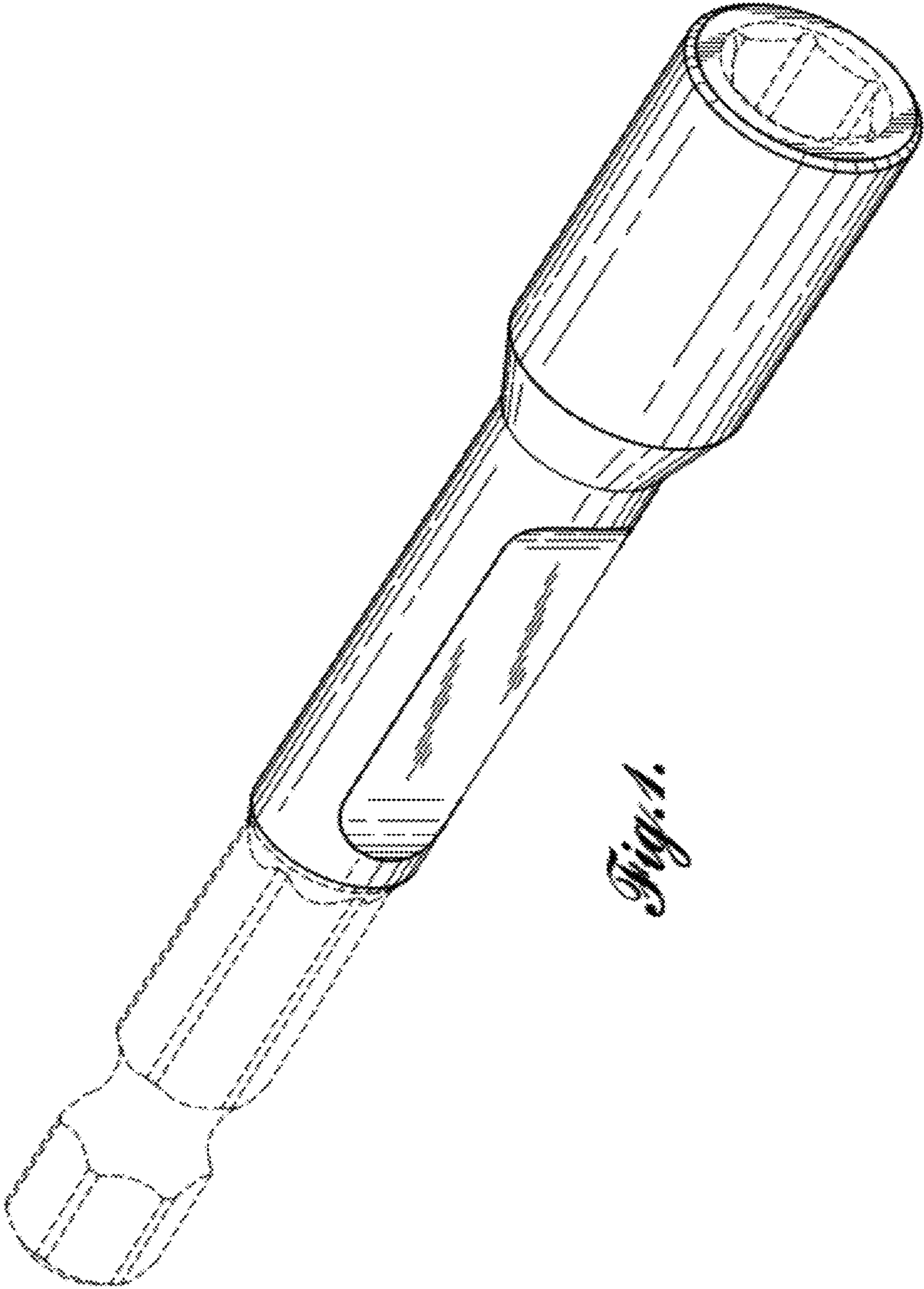
The ornamental design for a bit holder, as shown and described.

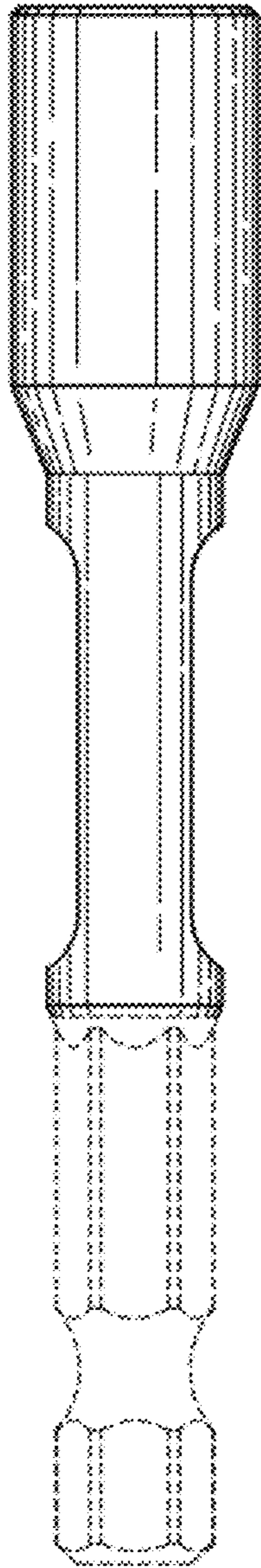
**DESCRIPTION**

FIG. 1 is an isometric view of a bit holder in accordance with aspects of the present disclosure;  
FIG. 2 is a top planar view of the bit holder of FIG. 1;  
FIG. 3 is a side planar view of the bit holder of FIG. 1;  
FIG. 4 is a first end planar view of the bit holder taken from the left side of FIG. 1; and,  
FIG. 5 is a second end planar view of the bit holder taken from the right side of FIG. 1.  
The subject matter shown in phantom lines is hereby disclaimed and forms no part of the claimed invention.

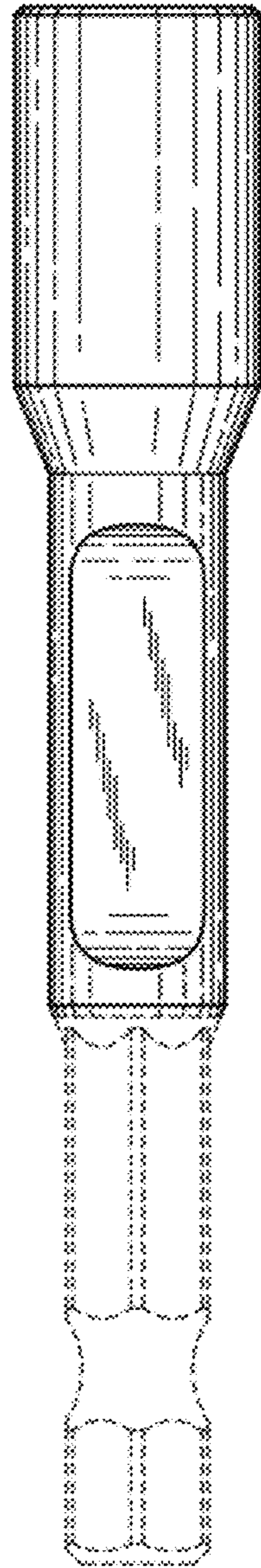
**1 Claim, 2 Drawing Sheets**



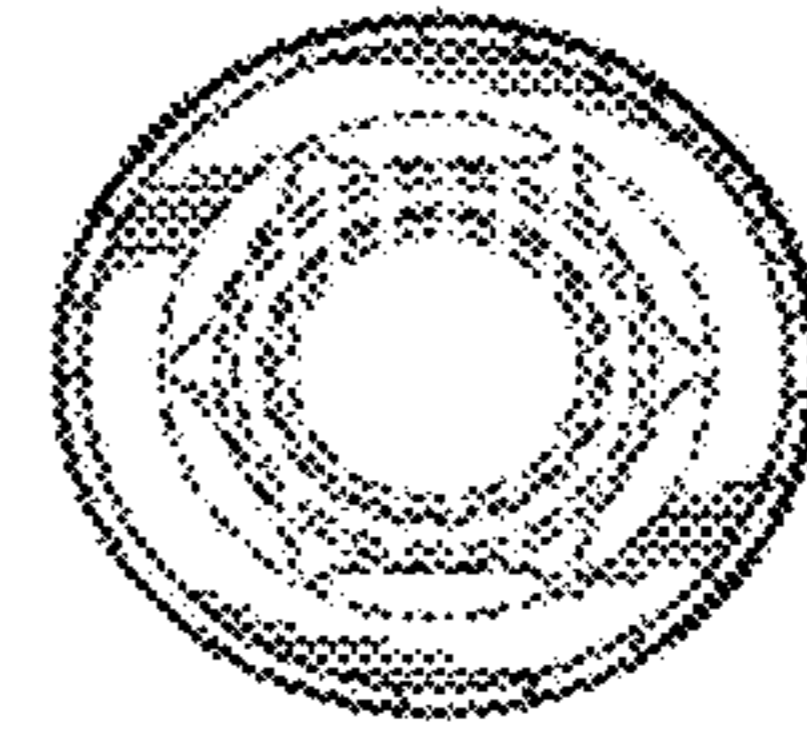




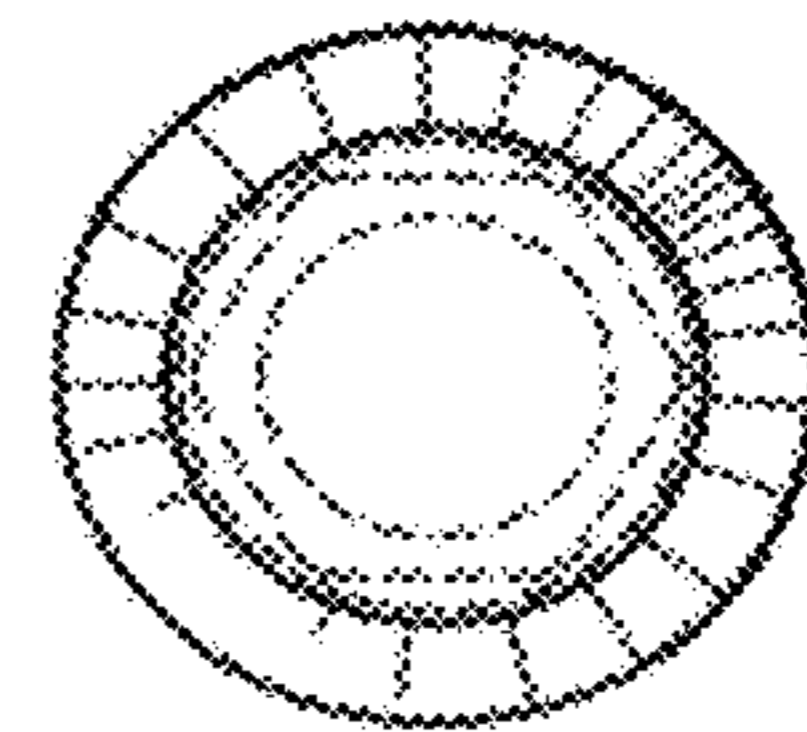
*Fig. 2.*



*Fig. 3.*



*Fig. 5.*



*Fig. 4.*