

US00D652152S

(12) **United States Design Patent**  
**Martin et al.**

(10) **Patent No.:** **US D652,152 S**  
(45) **Date of Patent:** **\*\* Jan. 10, 2012**

(54) **SWELL CEILING OR WALL PANEL**

(56) **References Cited**

(75) Inventors: **Guillaume Martin**, Rochetoirin (FR);  
**Michael Damen**, Rochetoirin (FR)

(73) Assignee: **3form, Inc.**, Salt Lake City, UT (US)

(\*\*) Term: **14 Years**

(21) Appl. No.: **29/377,463**

(22) Filed: **Oct. 21, 2010**

(51) **LOC (9) Cl.** ..... **25-01**

(52) **U.S. Cl.** ..... **D25/103; D25/138**

(58) **Field of Classification Search** ..... D25/111,  
D25/138-145, 150-153, 156, 157, 163, 199,  
D25/102-105, 110, 58; D5/20, 24, 32, 54,  
D5/4, 7; 156/63; 52/81.4, 81.5, 81.6, 747.1,  
52/783.11, 311.1, 313, 311.2, 316, 239, 241,  
52/481.2, 789.1, 788.1, 80.2, 81.1; 428/34,  
428/34.1-34.9, 35.7, 36.1-36.4, 67, 446,  
428/542.2, 542.6, 902, 904.4, 143, 147, 13,  
428/332, 335, 336, 339, 480, 483, 195.1,  
428/38, 49; D6/332

See application file for complete search history.

U.S. PATENT DOCUMENTS

D193,403	S	*	8/1962	Boldt	.....	D25/103
D208,534	S	*	9/1967	Blum et al.	.....	D25/35
5,118,543	A	*	6/1992	McColl	.....	428/34
5,601,888	A	*	2/1997	Fowler	.....	428/34
7,913,459	B2	*	3/2011	Ball et al.	.....	52/36.1
2007/0017172	A1	*	1/2007	Kennedy et al.	.....	52/238.1

\* cited by examiner

*Primary Examiner* — Doris Clark

(74) *Attorney, Agent, or Firm* — Workman Nydegger

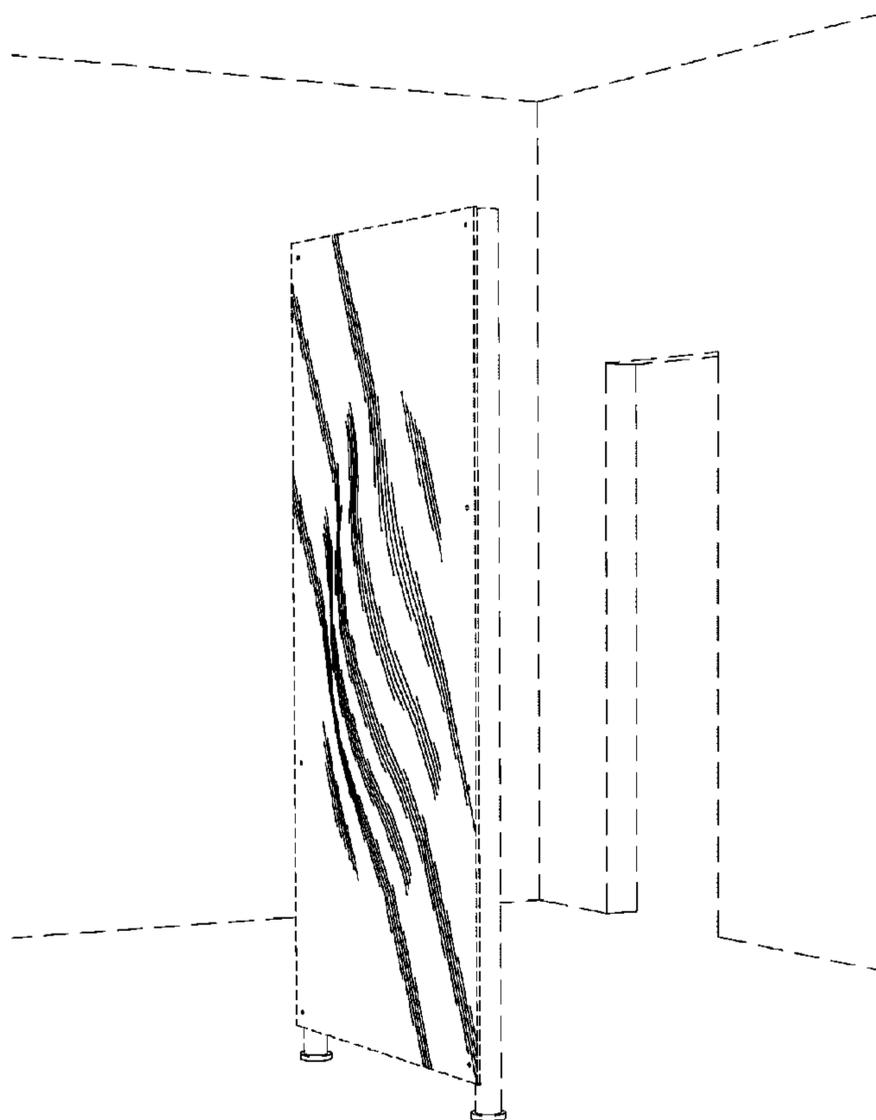
(57) **CLAIM**

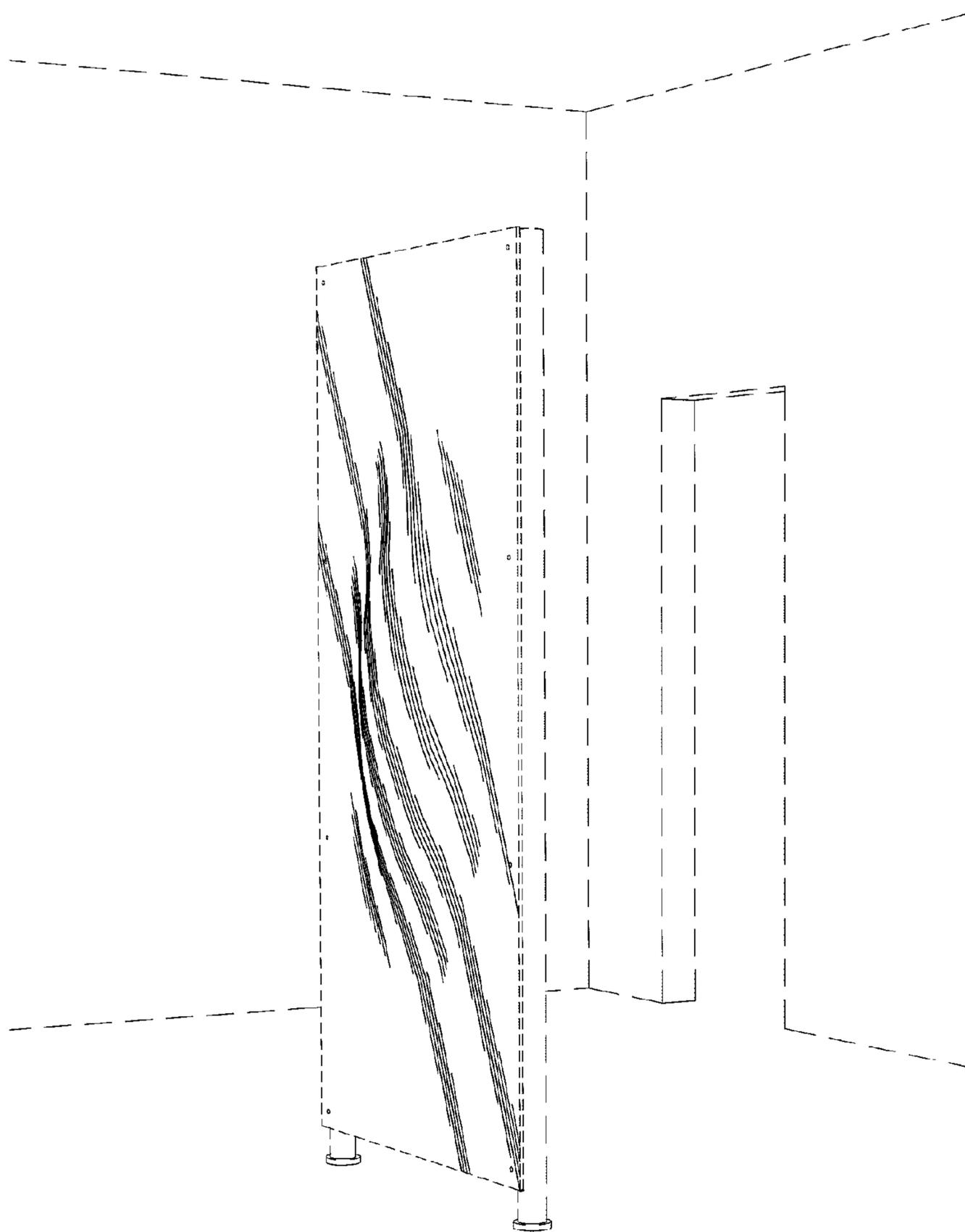
We claim the ornamental design for a swell ceiling or wall panel, as shown and described.

**DESCRIPTION**


FIG. 1 is a side perspective view of a swell design as used in a wall or divider structure in an exemplary environment; FIG. 2 is an isolated, side perspective view thereof; FIG. 3 is an elevated facing view thereof; FIG. 4 is a left elevational view thereof; FIG. 5 is right elevational view thereof; FIG. 6 is a top plan view thereof; FIG. 7 is a bottom plan view thereof; and, FIG. 8 is an elevated rear view thereof. The broken lines included in the drawings are for illustrative purposes and form no part of the claimed design.

**1 Claim, 4 Drawing Sheets**





**Fig. 1**



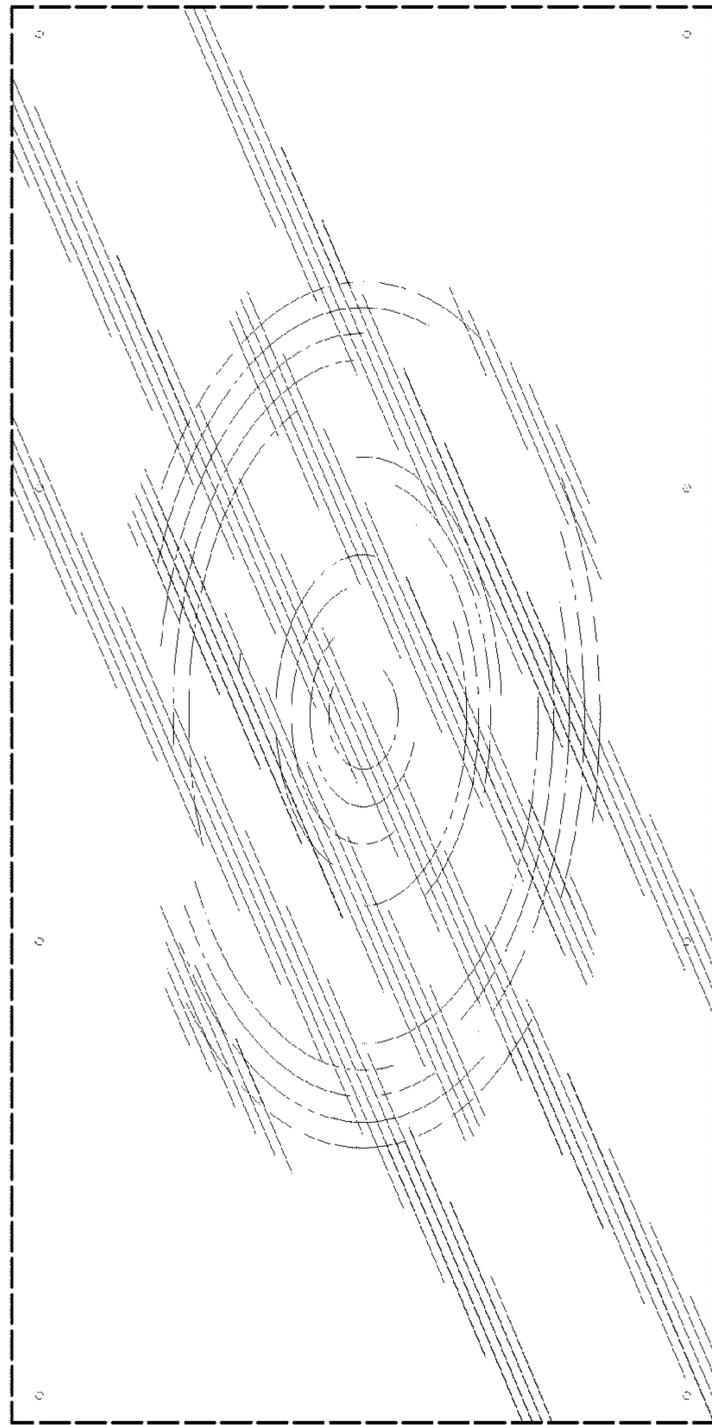
**Fig. 2**



**Fig. 6**



**Fig. 4**




**Fig. 3**



**Fig. 5**



**Fig. 7**



**Fig. 8**