



US00D648120S

(12) **United States Design Patent**
Gonzalez

(10) **Patent No.:** **US D648,120 S**

(45) **Date of Patent:** **** Nov. 8, 2011**

(54) **HANDBAG**

(75) Inventor: **Alvaro Gonzalez**, Florence (IT)

(73) Assignee: **J. Choo Limited**, London (GB)

(**) Term: **14 Years**

(21) Appl. No.: **29/349,980**

(22) Filed: **May 25, 2010**

(30) **Foreign Application Priority Data**

Nov. 25, 2009 (EM) 001181986-0014

Nov. 25, 2009 (EM) 001181986-0015

(51) **LOC (9) Cl.** **03-01**

(52) **U.S. Cl.** **D3/232**

(58) **Field of Classification Search** D3/232-233,
D3/240-246; 150/100, 103-110, 113-114,
150/118-119

See application file for complete search history.

(56) **References Cited**

U.S. PATENT DOCUMENTS

D135,816 S 6/1943 Appel
5,503,204 A 4/1996 Byers et al.

6,179,025 B1 1/2001 Sutton
D582,665 S * 12/2008 Gonzalez D3/232
D596,847 S * 7/2009 Nelson D3/232

* cited by examiner

Primary Examiner — Holly Baynham

(74) *Attorney, Agent, or Firm* — Fross Zelnick Lehrman & Zissu, P.C.; Lawrence E. Apolzon, Esq.

(57) **CLAIM**


The ornamental design for a handbag, as shown and described.

DESCRIPTION

FIG. 1 is a front perspective view of a handbag showing my new design, shown in a closed position;
FIG. 2 is a front view of the handbag shown in FIG. 1 (with the rear view being a mirror image thereof);
FIG. 3 is a left side view of the handbag shown in FIG. 1 (with the right side view being a mirror image thereof);
FIG. 4 is a top view of the handbag shown in FIG. 1;
FIG. 5 is a bottom view of the handbag shown in FIG. 1; and,
FIG. 6 is a front perspective view of the handbag shown in FIG. 1, shown in an open position.

The broken lines in FIG. 6 indicate the functional alignment of the upper and lower portions of the claimed handbag and form no part of the claim.

1 Claim, 6 Drawing Sheets






FIG. 1

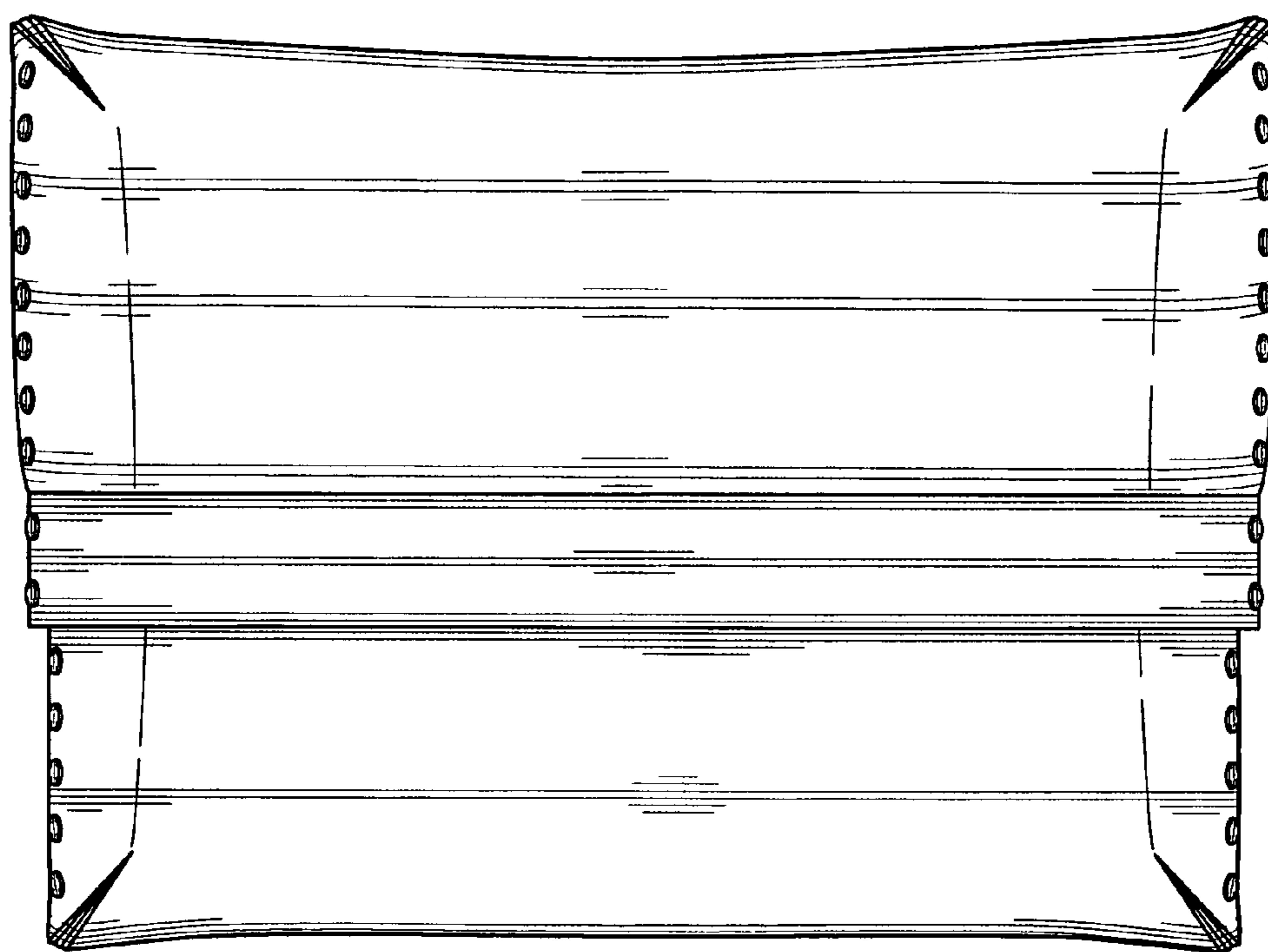


FIG. 2

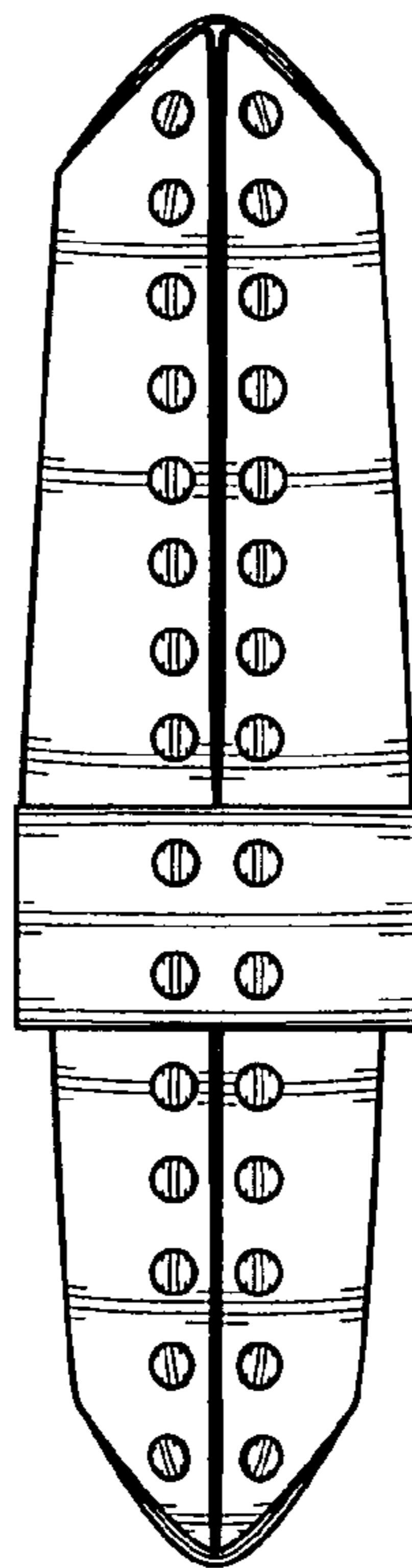


FIG. 3

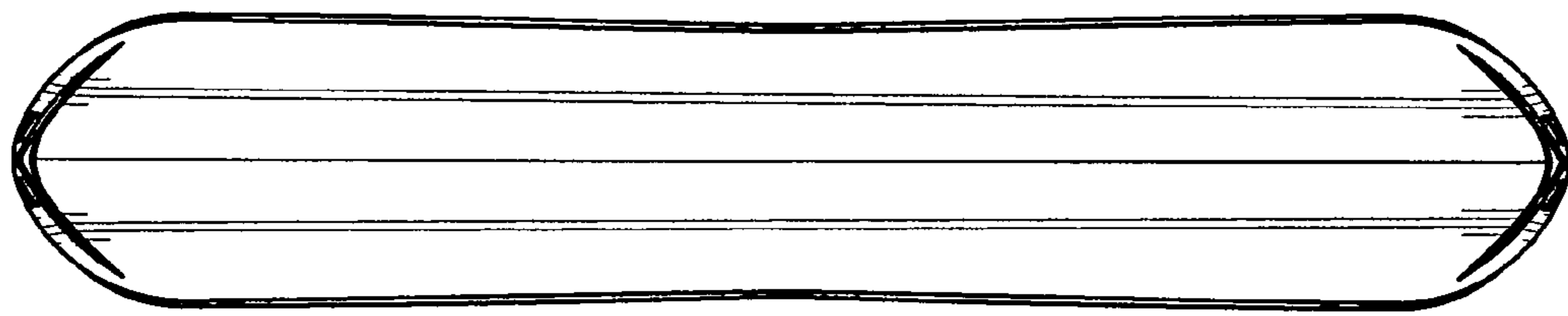


FIG. 4




FIG. 5

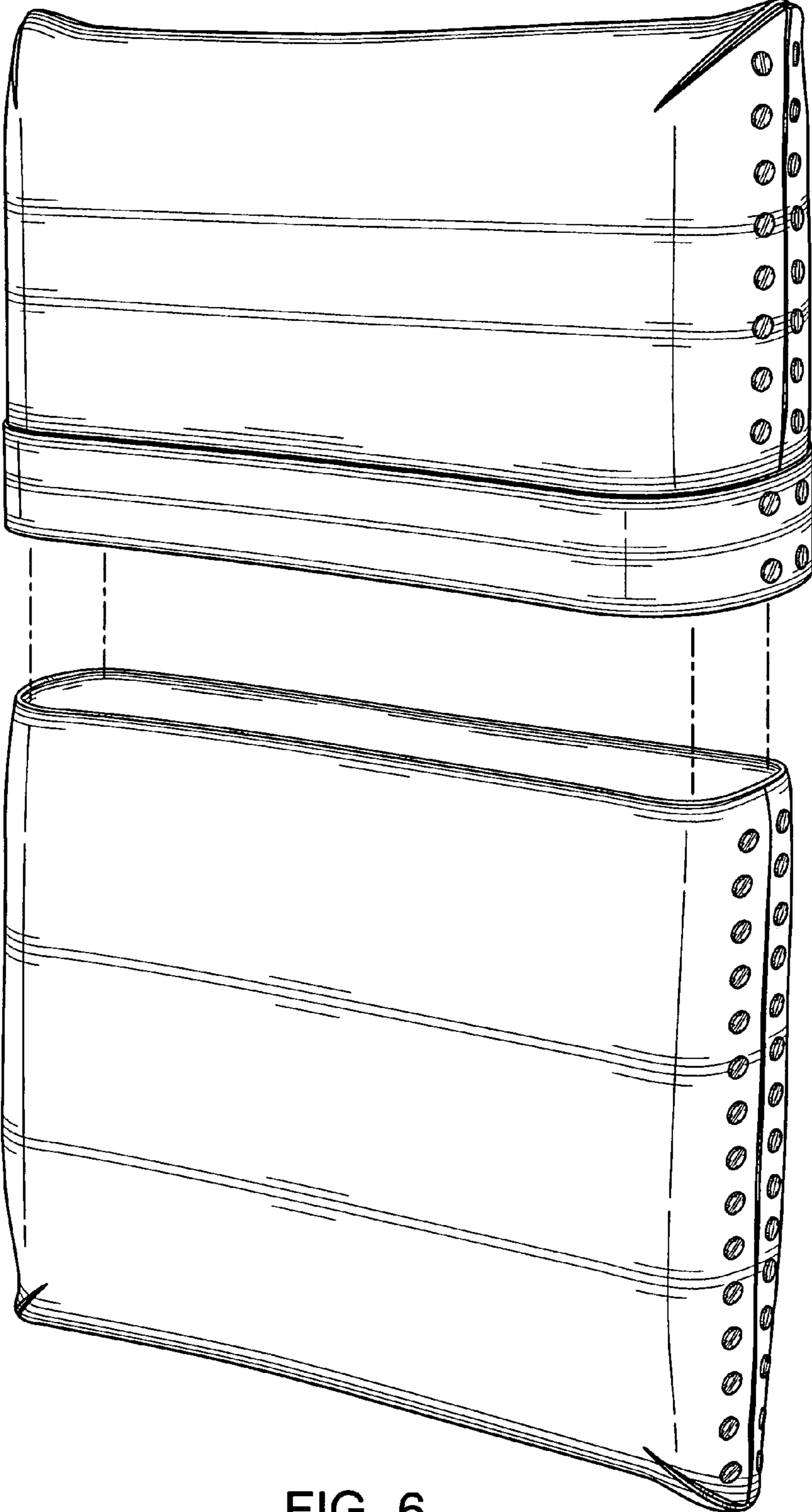


FIG. 6