



US00D643348S

(12) **United States Design Patent**
Burki et al.

(10) **Patent No.:** **US D643,348 S**

(45) **Date of Patent:** **** Aug. 16, 2011**

(54) **REAR PORTION OF A VEHICLE, TOY
REPLICA AND/OR OTHER REPLICAS**

D600,171 S * 9/2009 Frenzel et al. D12/164
D602,410 S * 10/2009 Bauer et al. D12/164
D617,682 S * 6/2010 Frei et al. D12/91

(75) Inventors: **Emiel Burki**, Stuttgart (DE); **Klaus Frenzel**, Winnenden (DE); **Hans-Dieter Futschik**, Gechingen (DE); **Steffen Koehl**, Stuttgart (DE); **Volker Leutz**, Neckartailfingen (DE); **Karl-Heinz Naegele**, Bondorf (DE); **Michael Raeth**, Tuebingen (DE); **Gorden Wagener**, Stuttgart (DE)

* cited by examiner

Primary Examiner — Melody N Brown

(74) *Attorney, Agent, or Firm* — Crowell & Moring LLP

(73) Assignee: **Daimler AG**, Stuttgart (DE)

(**) Term: **14 Years**

(21) Appl. No.: **29/311,766**

(22) Filed: **Jun. 15, 2009**

(30) **Foreign Application Priority Data**

Dec. 16, 2008 (DE) 402008006042

(51) **LOC (9) Cl.** **12-16**

(52) **U.S. Cl.** **D12/164**

(58) **Field of Classification Search** D12/86,
D12/90-92, 164; D21/433, 434; 296/181.1,
296/181.5

See application file for complete search history.

(56) **References Cited**

U.S. PATENT DOCUMENTS

D507,991 S 8/2005 Pfeiffer et al.
D514,026 S 1/2006 Pfeiffer et al.

(57) **CLAIM**

The ornamental design for a rear portion of a vehicle, toy replica and/or other replicas, as shown and described.

DESCRIPTION

This application contains subject matter related to the following U.S. patent applications:

Design patent application Ser. No. 29/311,765, filed herewith and entitled "Vehicle and Vehicle Shaped Articles";

Design patent application Ser. No. 29/311,355, filed Feb. 27, 2009 and entitled "Rear Bumper for a Vehicle"; and

Design patent application Ser. No. 29/311,649, filed May 15, 2009 and entitled Taillight for a Vehicle.

FIG. 1 is a left, front perspective view of a rear portion of a vehicle, toy replica and/or other replicas according to our design, the right, front perspective view being mirror symmetrical;


FIG. 2 is a front view thereof;

FIG. 3 is a left side view thereof, the right side view being mirror symmetrical; and,

FIG. 4 is a top view thereof.

The broken lines are for illustrative purposes only and form no part of the claimed design.

1 Claim, 3 Drawing Sheets



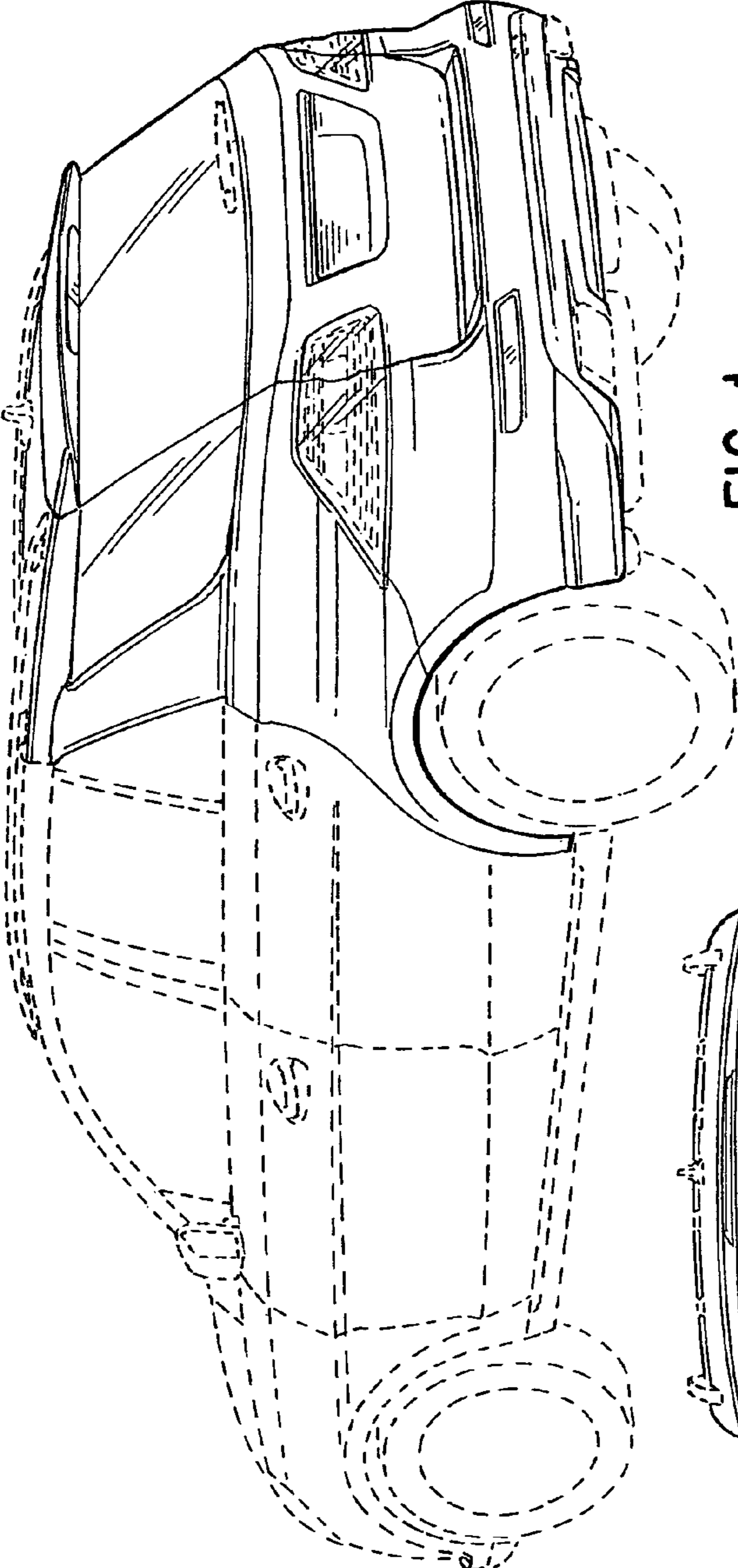


FIG. 1

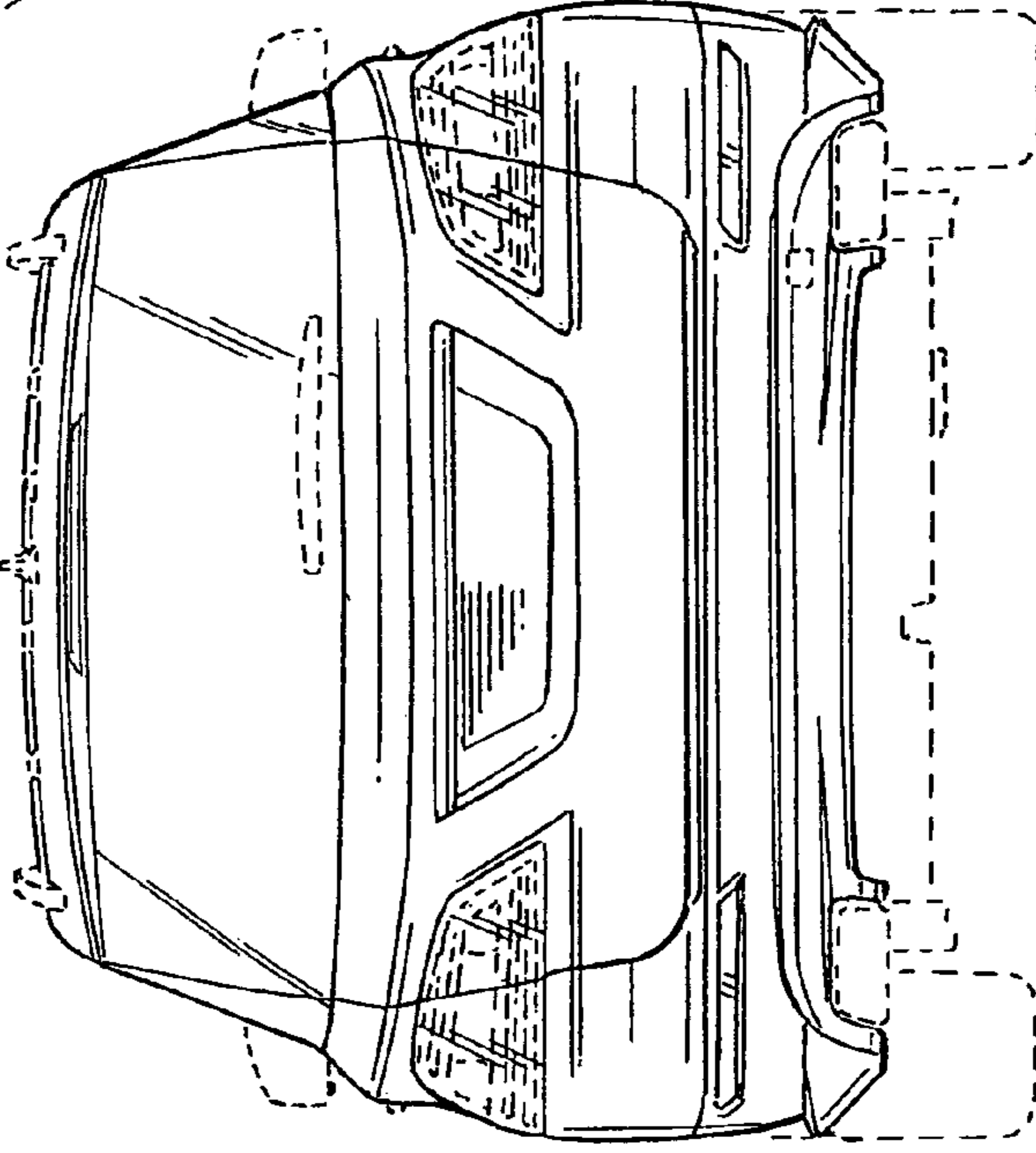


FIG. 2

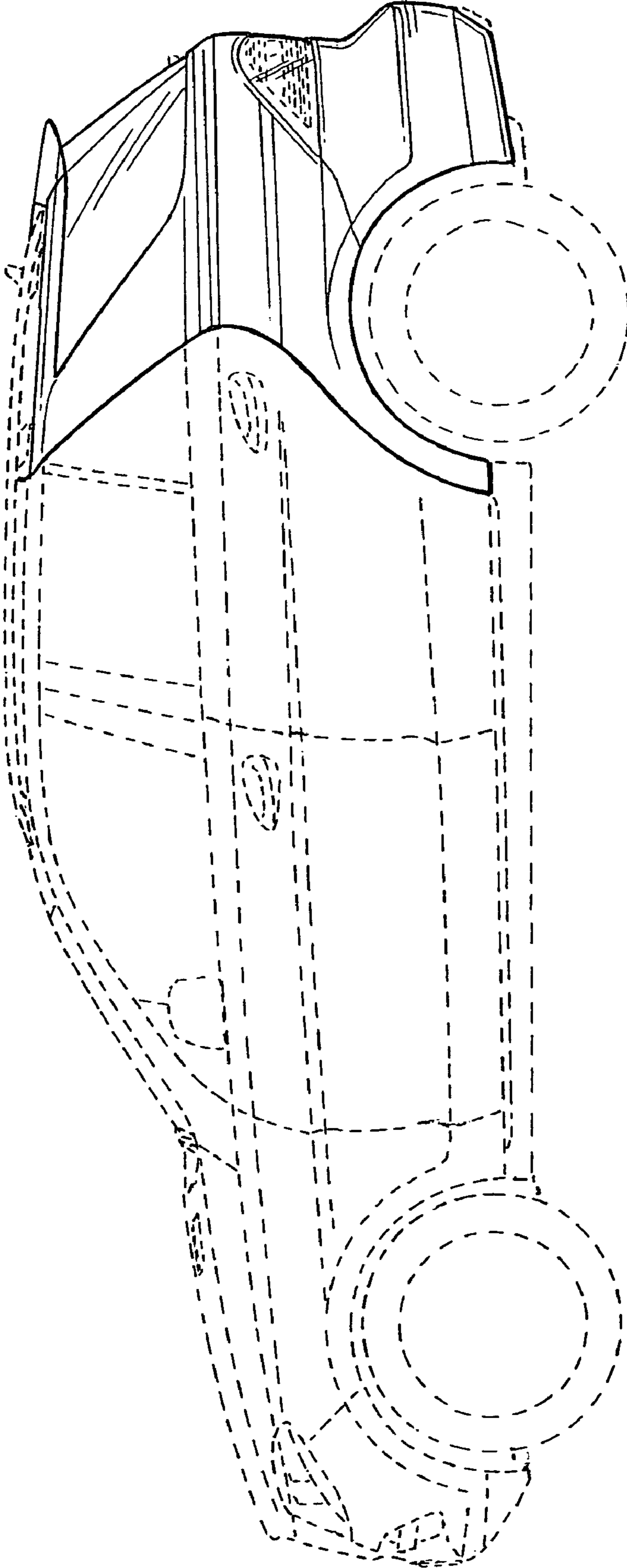


FIG. 3

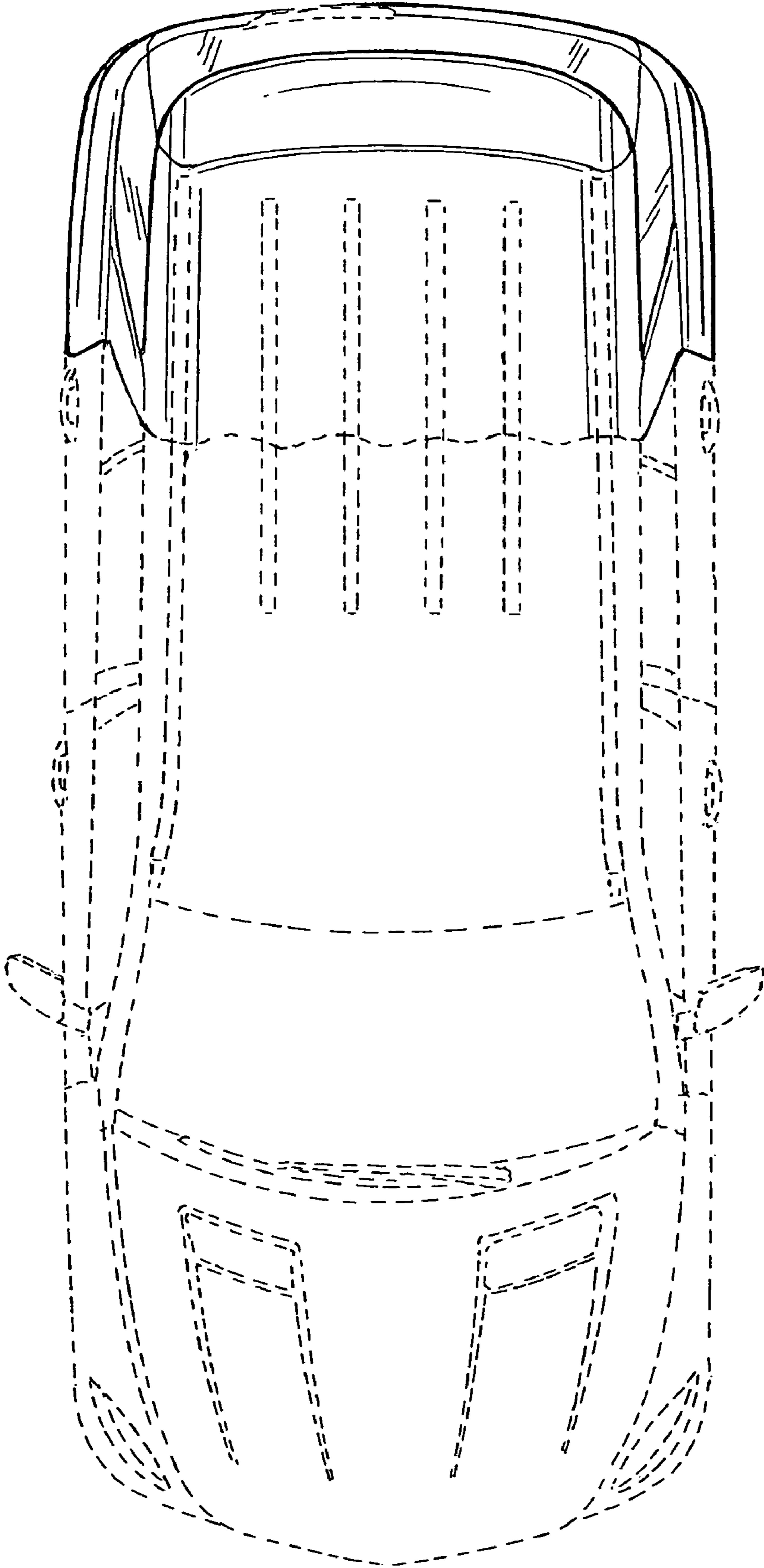


FIG. 4