



US00D638939S

(12) **United States Design Patent**
Eikhoff et al.

(10) **Patent No.:** **US D638,939 S**

(45) **Date of Patent:** **** May 31, 2011**

(54) **TATTOO AND PERMANENT MAKEUP
DEVICE**

(75) Inventors: **Jahn Eikhoff**, Berlin (DE); **Kurth
Mehnert**, Berlin (DE)

(73) Assignee: **MT. DERM GmbH**, Berlin (DE)

(**) Term: **14 Years**

(21) Appl. No.: **29/354,688**

(22) Filed: **Jan. 27, 2010**

(30) **Foreign Application Priority Data**

Jul. 27, 2009 (EM) 001594664-0002

(51) **LOC (9) Cl.** **24-02**

(52) **U.S. Cl.** **D24/144**

(58) **Field of Classification Search** D24/133,
D24/144, 146-147; D8/30; D19/35-36,
D19/41-46, 49-51, 55, 81-85; 30/362, 366,
30/368; 81/9.22; 606/1, 9, 184-186
See application file for complete search history.

(56) **References Cited**

U.S. PATENT DOCUMENTS

768,126 A * 8/1904 Humber 30/366
5,351,404 A * 10/1994 Smith 30/366

5,551,319 A * 9/1996 Spaulding et al. 81/9.22
D380,046 S * 6/1997 Domanowski D24/144
6,550,356 B1 * 4/2003 Underwood 81/9.22
D477,845 S * 7/2003 Lord et al. D19/51
D479,270 S * 9/2003 Strong D19/55
6,689,095 B1 * 2/2004 Garitano et al. 606/186
6,772,656 B2 * 8/2004 Godoy et al. 81/9.22
7,207,242 B1 * 4/2007 Daigle 81/9.22
7,651,490 B2 * 1/2010 Boukhny et al. 606/1
7,748,294 B2 * 7/2010 Jarboe et al. 81/9.22

* cited by examiner

Primary Examiner — Ian Simmons

Assistant Examiner — Wan Laymon

(74) *Attorney, Agent, or Firm* — Smith Patent Office

(57) **CLAIM**

We claim the ornamental design for a tattoo and permanent
makeup device, as shown and described.

DESCRIPTION

FIG. 1 is a perspective view of a tattoo and permanent makeup
device showing our new design;

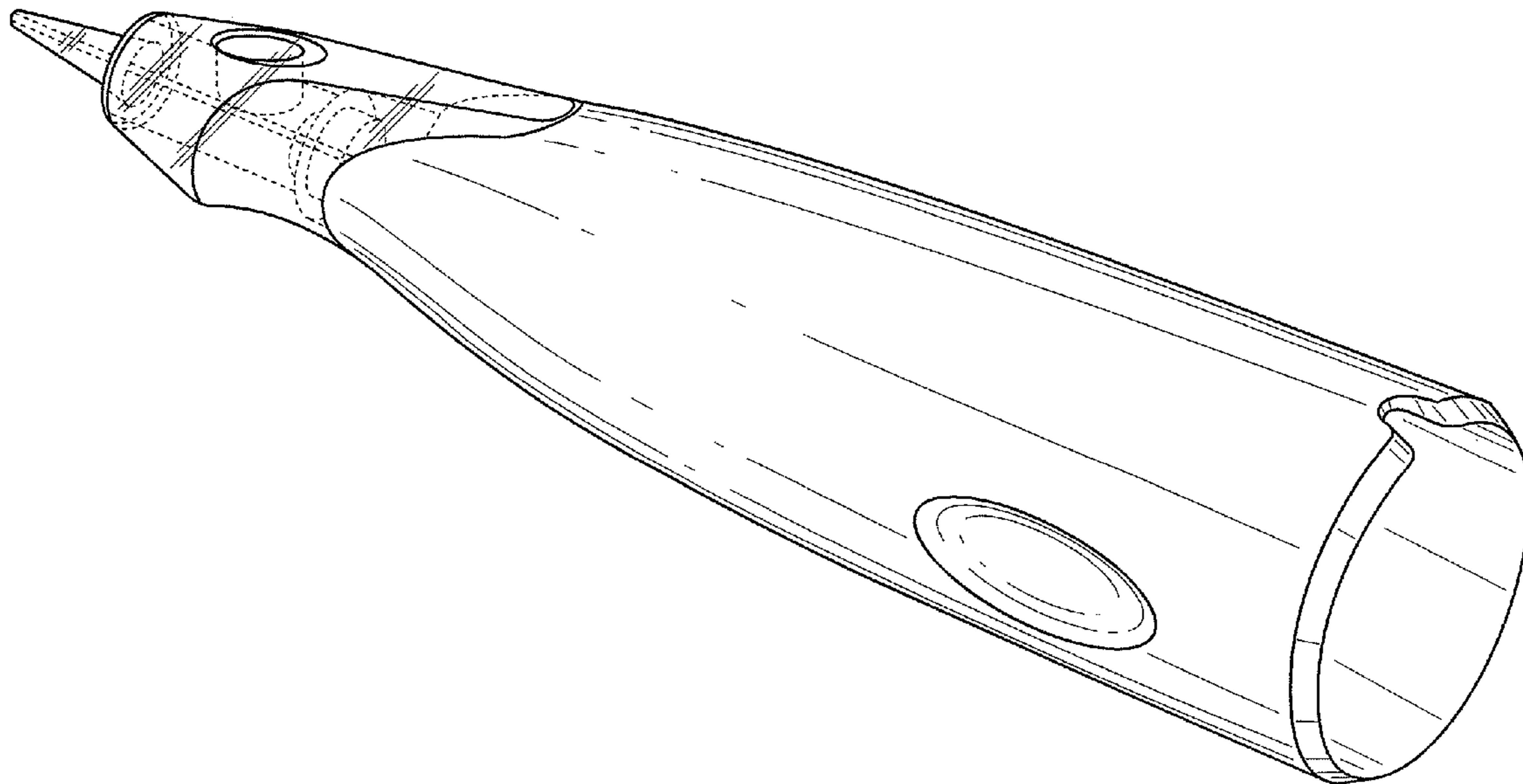
FIG. 2 is a front elevation view thereof; and,

FIG. 3 is a left side elevation view thereof.

The right side elevation view is a mirror image of the left side
elevation view shown in FIG. 3.

The broken lines in FIGS. 1-3 showing portions of a tattoo
and permanent makeup device are included for the purpose of
illustrating environmental structure and form no part of the
claimed design.

1 Claim, 3 Drawing Sheets



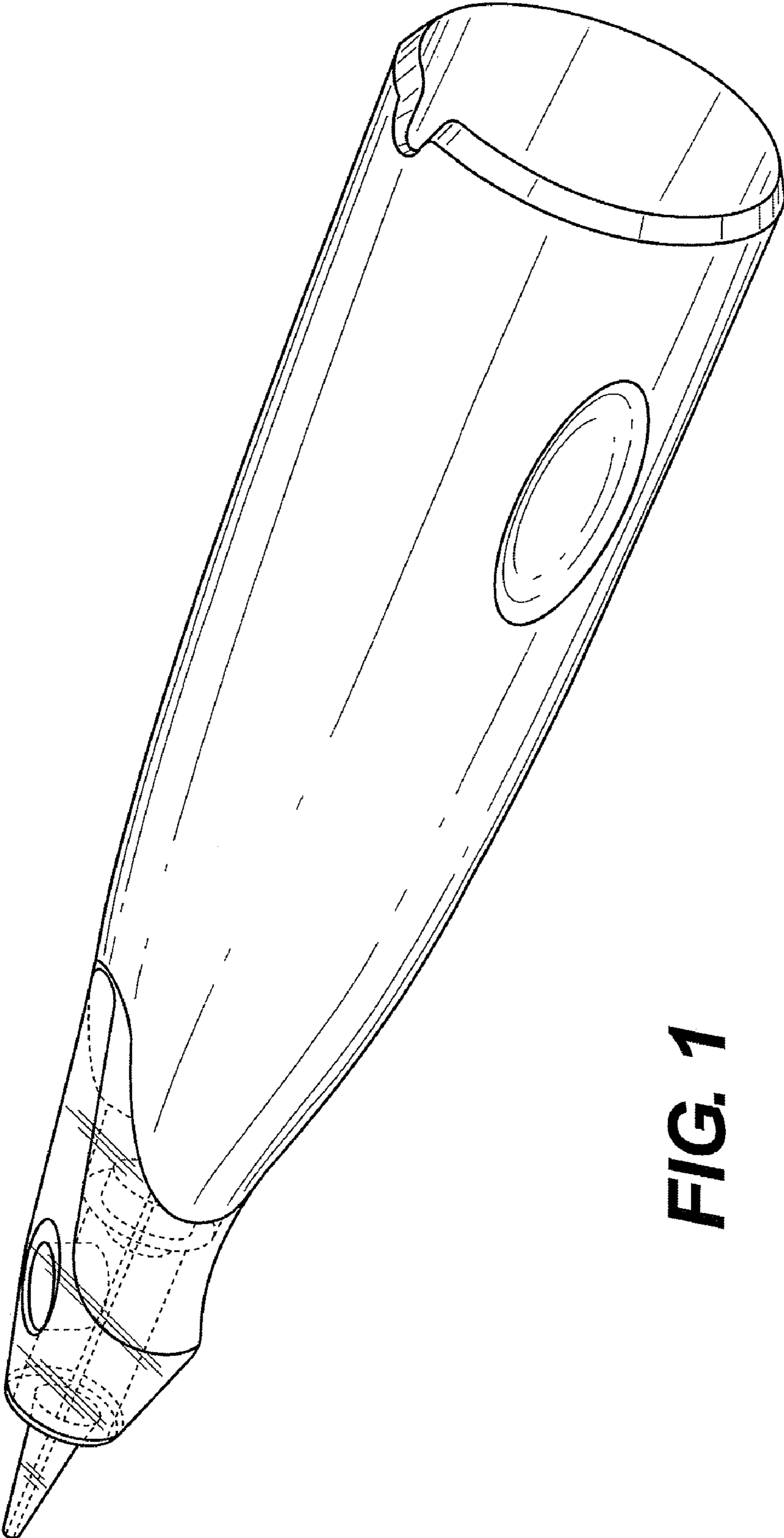


FIG. 1

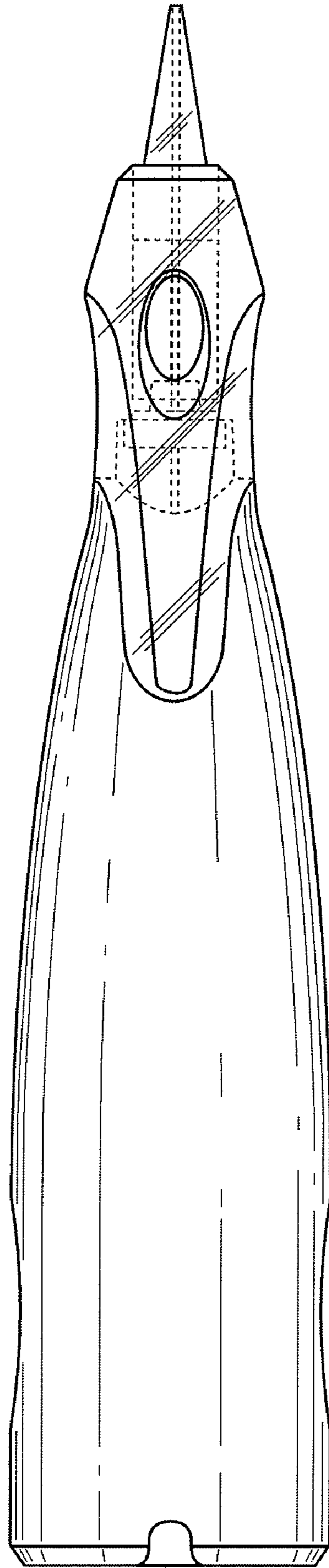


FIG. 2



FIG. 3