



US00D636268S

(12) **United States Design Patent**
Gautier

(10) **Patent No.:** **US D636,268 S**
(45) **Date of Patent:** **** Apr. 19, 2011**

(54) **FLASK FOR PERFUMERY PRODUCT**

(75) Inventor: **François Gautier**, Paris (FR)

(73) Assignee: **Parfums Christian Dior**, Paris (FR)

(**) Term: **14 Years**

(21) Appl. No.: **29/354,758**

(22) Filed: **Jan. 28, 2010**

(30) **Foreign Application Priority Data**

Jul. 28, 2009 (EM) 001155584-0001

(51) **LOC (9) Cl.** **09-01**

(52) **U.S. Cl.** **D9/545; D9/550; D9/551; D9/454**

(58) **Field of Classification Search** D9/682,
D9/686, 688, 689, 693, 516, 520, 529, 530,
D9/537, 540, 545, 549, 550, 551, 563, 564,
D9/571, 575, 435, 439, 454; 215/381-385,
215/379; 220/200, 203.13, 787, 789, 800,
220/801, 600, 602, 604, 608, 660, 662, 665,
220/669, 675

See application file for complete search history.

(56) **References Cited**

U.S. PATENT DOCUMENTS

D321,478 S * 11/1991 Sassoli D9/522
D348,388 S * 7/1994 Kuzma D9/682
D348,396 S * 7/1994 Kuzma D9/575

D353,330 S * 12/1994 Kudo et al. D9/522
D372,676 S * 8/1996 Desgrippes D9/550
D376,762 S * 12/1996 Fenton et al. D9/549
D439,150 S * 3/2001 Gonda et al. D9/682
D445,037 S * 7/2001 Kokenge et al. D9/571
D446,129 S * 8/2001 de Giovellina D9/575
D546,192 S * 7/2007 Faillant Dumas D9/571
D591,164 S * 4/2009 Ribadeneira Mejia
et al. D9/682

* cited by examiner

Primary Examiner — Stella M Reid

Assistant Examiner — Elizabeth J Oswecki

(74) *Attorney, Agent, or Firm* — Stites & Harbison PLLC;
Douglas E. Jackson

(57) **CLAIM**

The ornamental design for a flask for perfumery product, as shown and described.

DESCRIPTION

FIG. 1 is front view of a flask for perfumery product showing my design.

FIG. 2 is rear view thereof.

FIG. 3 is a right side view thereof, the left side view being a mirror image of FIG. 3.

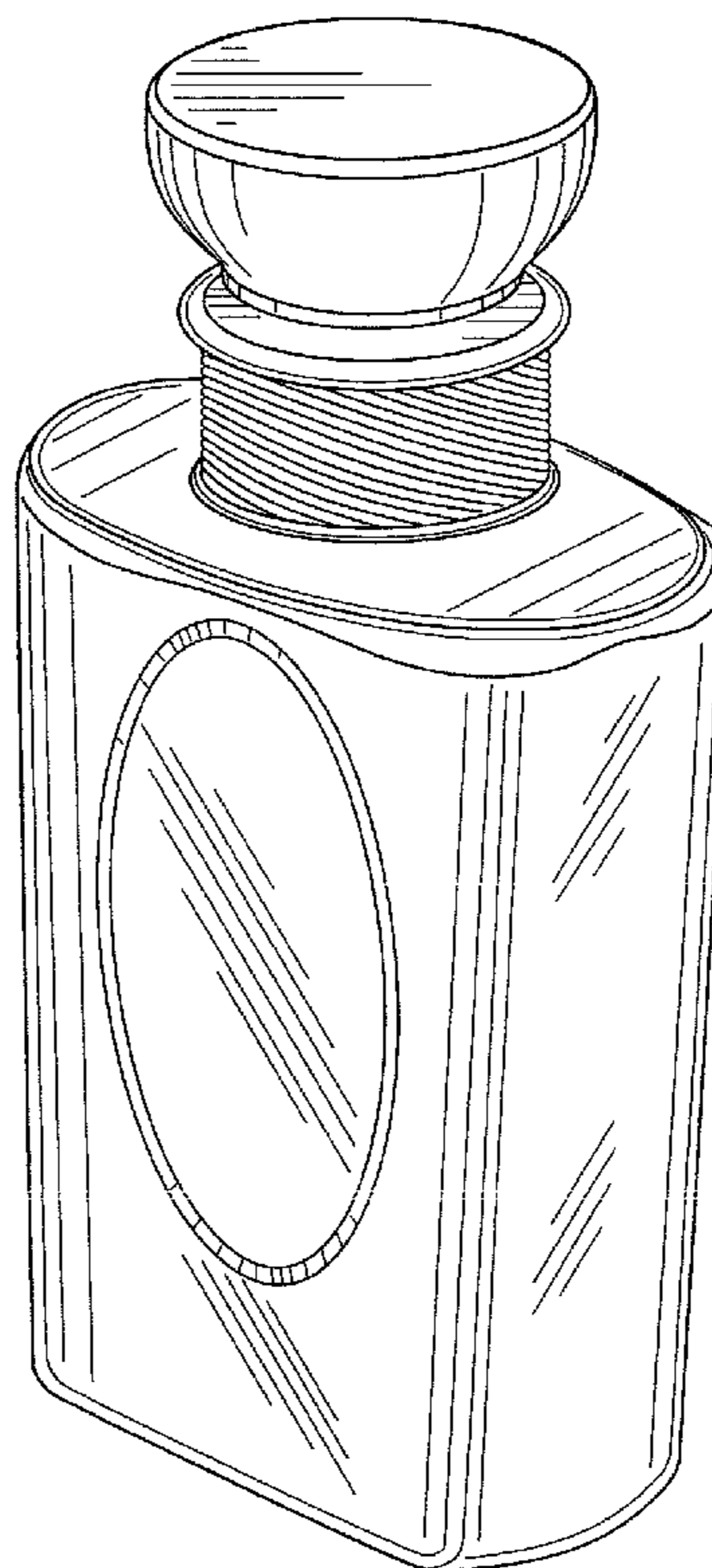
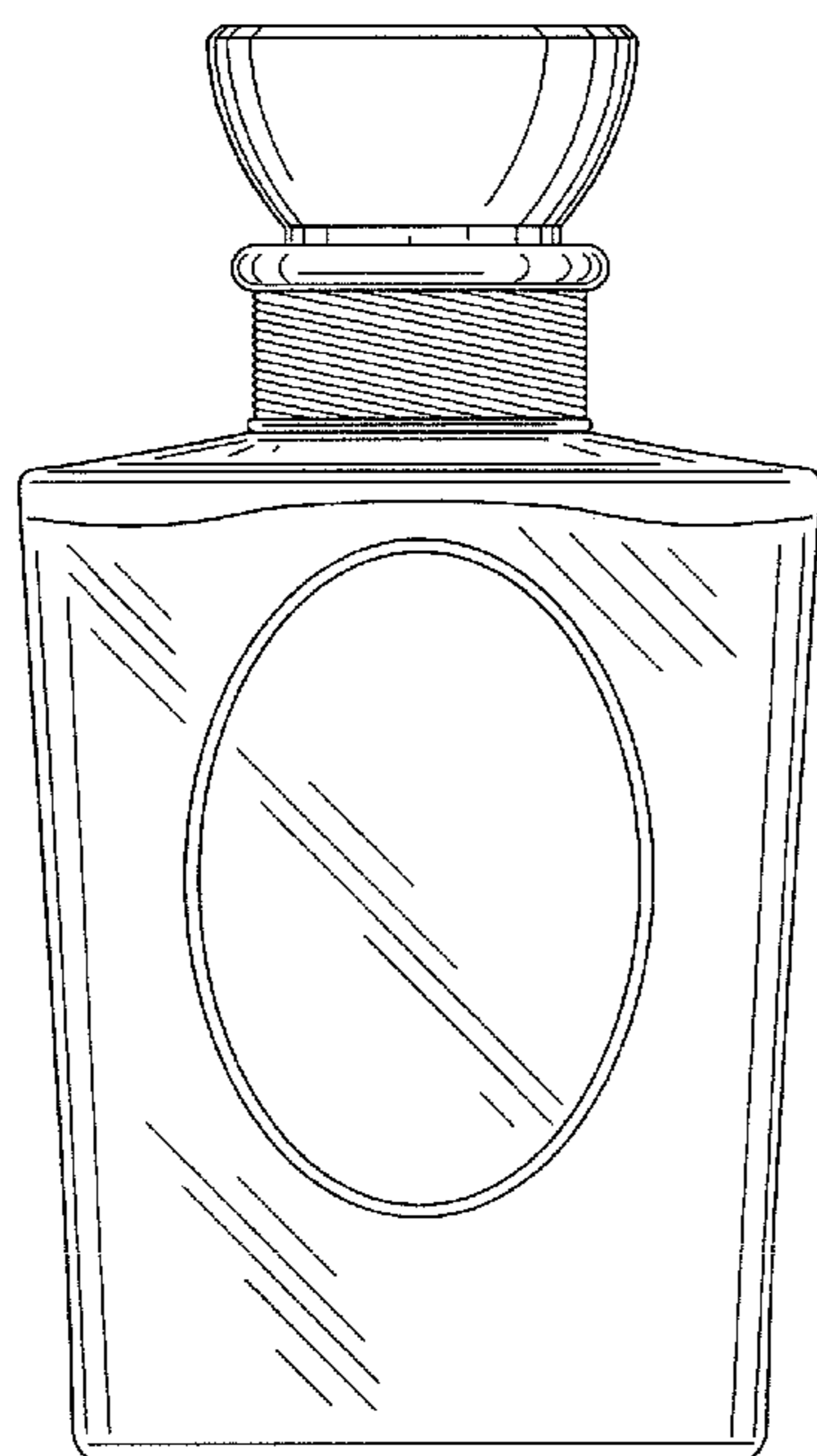
FIG. 4 is a top view thereof.

FIG. 5 is a bottom view thereof; and,

FIG. 6 is a perspective front, top and right side view thereof.

In the drawings, the broken lines in FIG. 5 depict portions of a bottom that form no part of the claimed design.

1 Claim, 5 Drawing Sheets






FIG. 1




FIG. 2

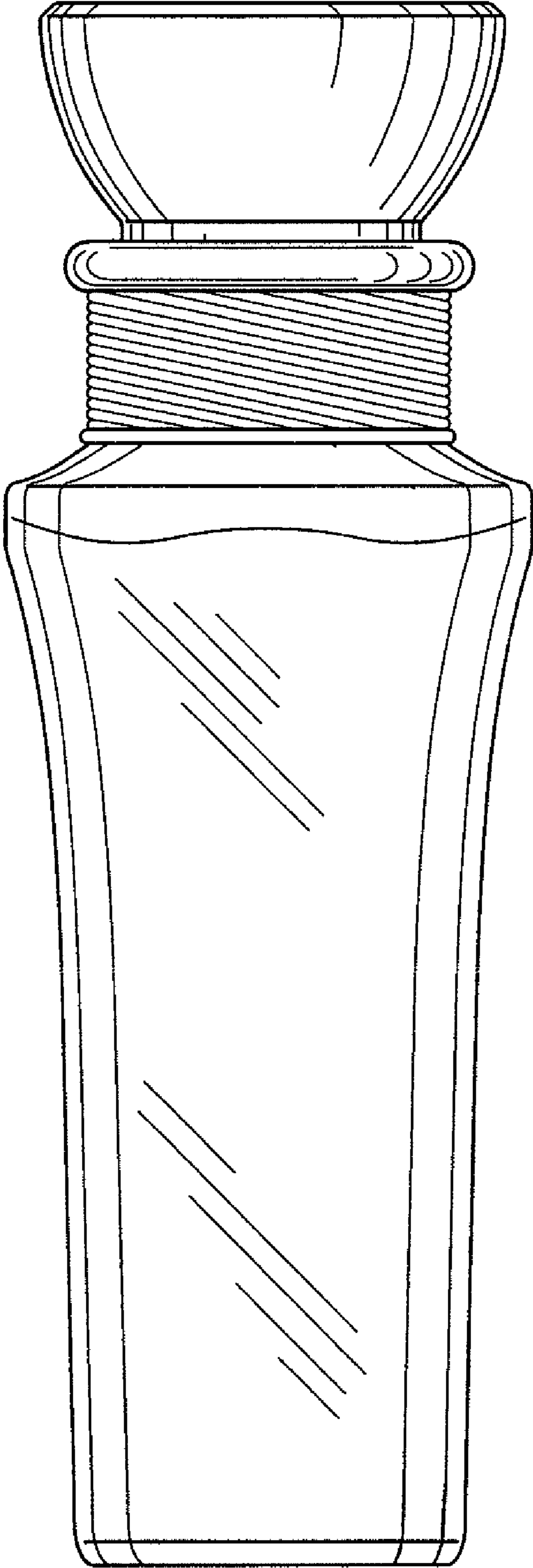


FIG. 3

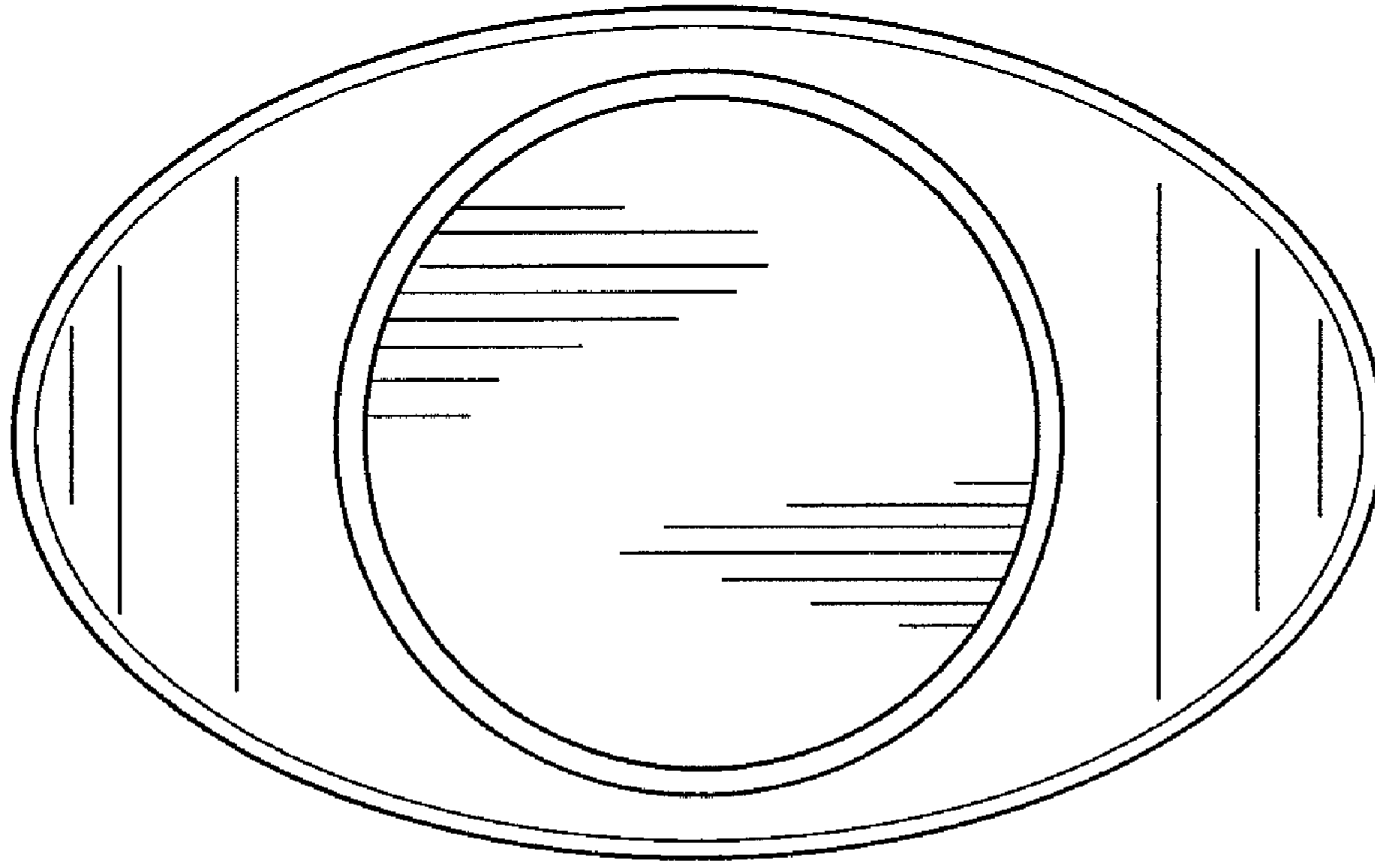


FIG. 4




FIG. 5




FIG. 6