



US00D633910S

(12) **United States Design Patent**
Cacioppo et al.

(10) **Patent No.:** **US D633,910 S**

(45) **Date of Patent:** **** Mar. 8, 2011**

(54) **REMOTE**

(75) Inventors: **Christopher M. Cacioppo**, Somerville, MA (US); **Manuel Perez**, Somerville, MA (US); **Hector Padilla**, Chelsea, MA (US); **Timothy Higgins**, Somerville, MA (US); **Louis Frank Genatossio**, Shrewsbury, MA (US); **Rick Burnham**, Gloucester, MA (US); **Dan DeOreo**, Manchester, MA (US)

(73) Assignee: **Sanford, L.P.**, Oak Brook, IL (US)

(**) Term: **14 Years**

(21) Appl. No.: **29/353,000**

(22) Filed: **Dec. 30, 2009**

(51) **LOC (9) Cl.** **14-02**

(52) **U.S. Cl.** **D14/388; D14/218**

(58) **Field of Classification Search** D14/388,
D14/399-401, 454, 341, 346, 356, 358, 141.3,
D14/191, 203.3, 203.7, 218; 341/22-28;
463/37; 345/168, 169; 455/556.1, 566, 575.1,
455/575.3, 575.4

See application file for complete search history.

(56) **References Cited**

U.S. PATENT DOCUMENTS

D325,912 S *	5/1992	Sakai et al.	D14/191
D326,094 S *	5/1992	Muraki et al.	D14/191
D350,782 S *	9/1994	Barr	D14/401
D374,661 S *	10/1996	Mieki et al.	D14/346
D376,180 S *	12/1996	Takahata et al.	D14/401
D386,497 S *	11/1997	Huslig et al.	D14/191
D408,441 S *	4/1999	Muntner	D18/7
D416,256 S *	11/1999	Griffin et al.	D14/191
D422,971 S *	4/2000	Leib	D14/346
D493,444 S *	7/2004	Donner	D14/191

D533,173 S *	12/2006	Lee et al.	D14/247
D535,654 S *	1/2007	Beamish et al.	D14/388
D542,792 S *	5/2007	Beamish et al.	D14/388
D585,931 S *	2/2009	Palmer	D18/7
D587,269 S *	2/2009	Keepports et al.	D14/358
D589,496 S *	3/2009	Legrand	D14/218
D612,839 S *	3/2010	Kato	D14/218
D612,850 S *	3/2010	Cabatic	D14/388
D613,341 S *	4/2010	Mar et al.	D21/329
2006/0218572 A1 *	9/2006	Thielman et al.	725/13
2006/0294552 A1 *	12/2006	Swanson et al.	725/80
2007/0192785 A1 *	8/2007	Pellinat et al.	725/24
2008/0108037 A1 *	5/2008	Beamish	434/350
2009/0253508 A1 *	10/2009	Koontz, II	463/37

* cited by examiner

Primary Examiner—Cathron C Brooks

Assistant Examiner—Deanna Fluegeman

(74) *Attorney, Agent, or Firm*—Marshall, Gerstein & Borun LLP

(57) **CLAIM**

The ornamental design for a remote, as shown and described.

DESCRIPTION

FIG. 1 is a perspective view showing our new design for a remote;

FIG. 2 is a front view of the remote of FIG. 1;

FIG. 3 is a back view of the remote of FIG. 1;

FIG. 4 is a left side view of the remote of FIG. 1;

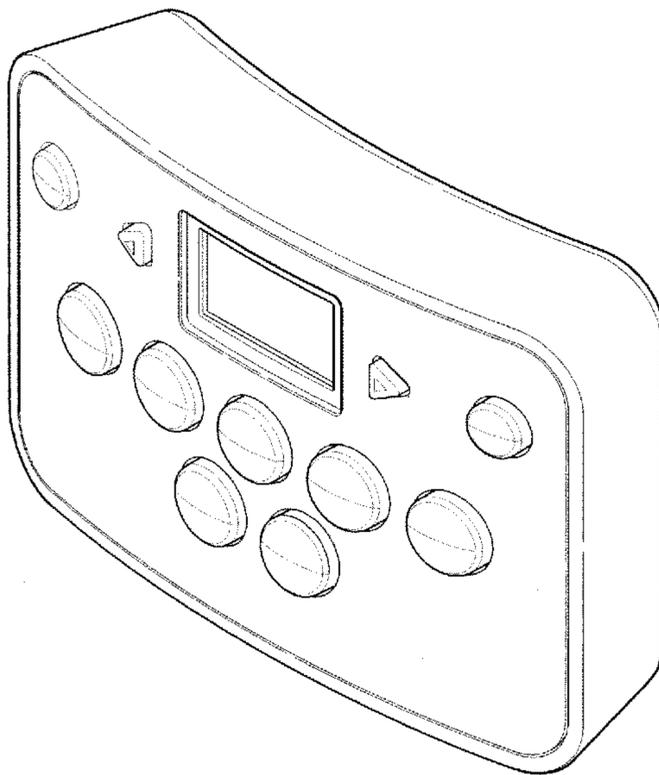
FIG. 5 is a right side view of the remote of FIG. 1;

FIG. 6 is a top plan view of the remote of FIG. 1; and,

FIG. 7 is a bottom plan view of the remote of FIG. 1.

The broken lines in the drawings illustrate unclaimed portions of the remote and form no part of the claimed design.

1 Claim, 5 Drawing Sheets



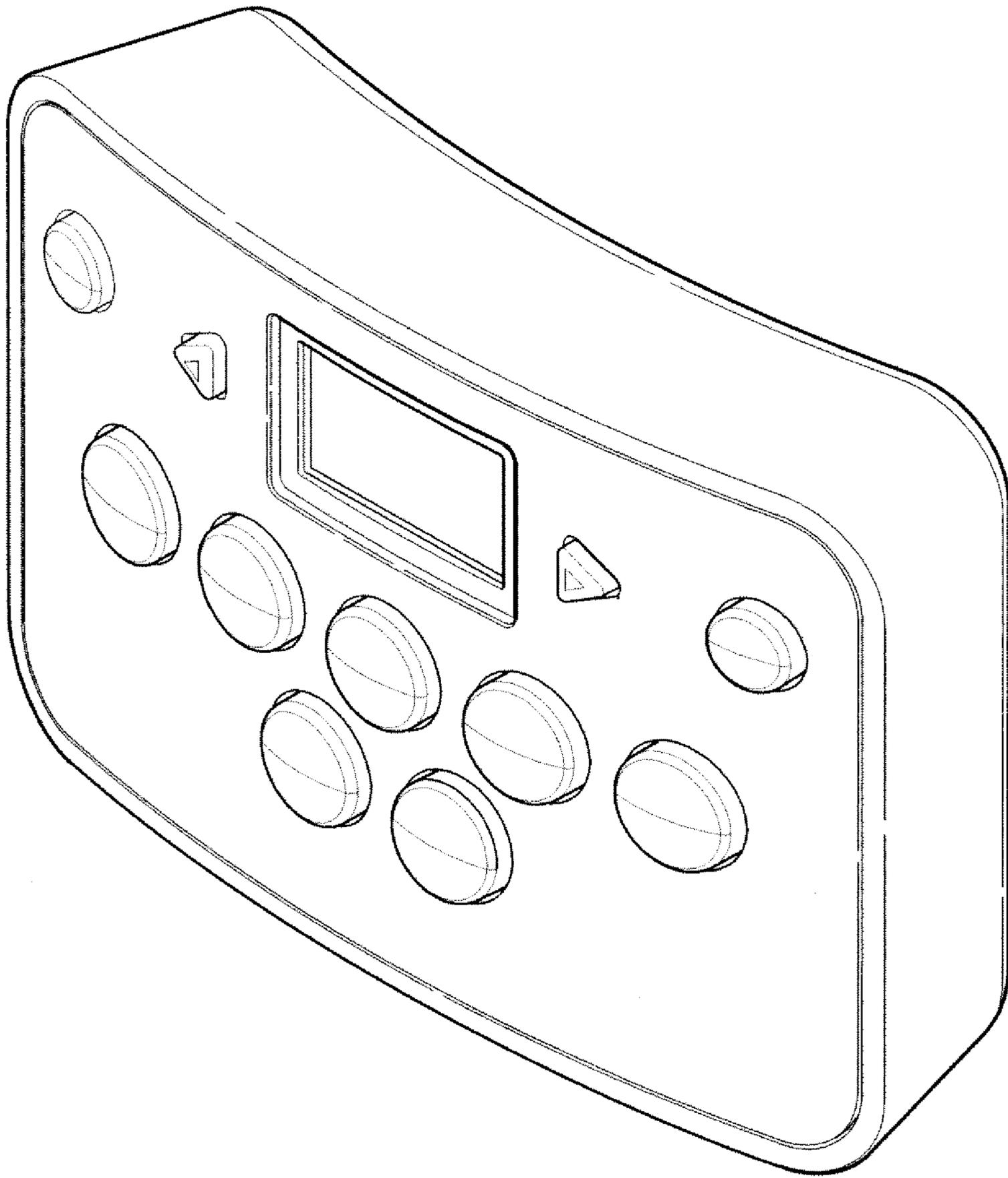


FIG. 1




FIG.2




FIG.3

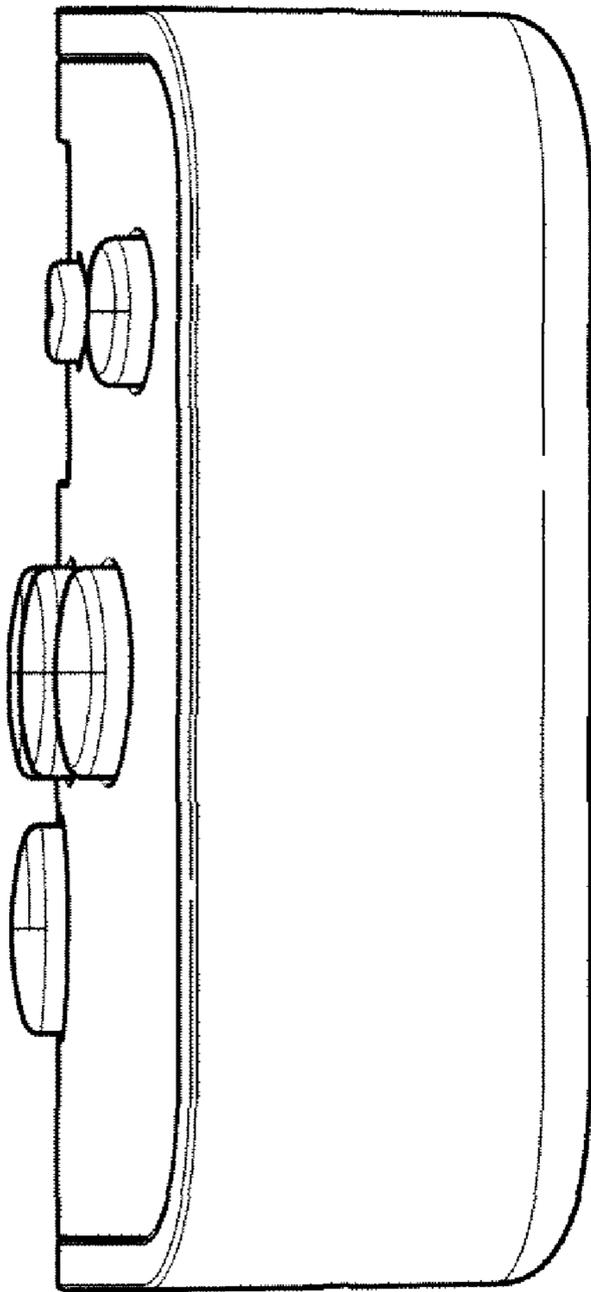


FIG. 4

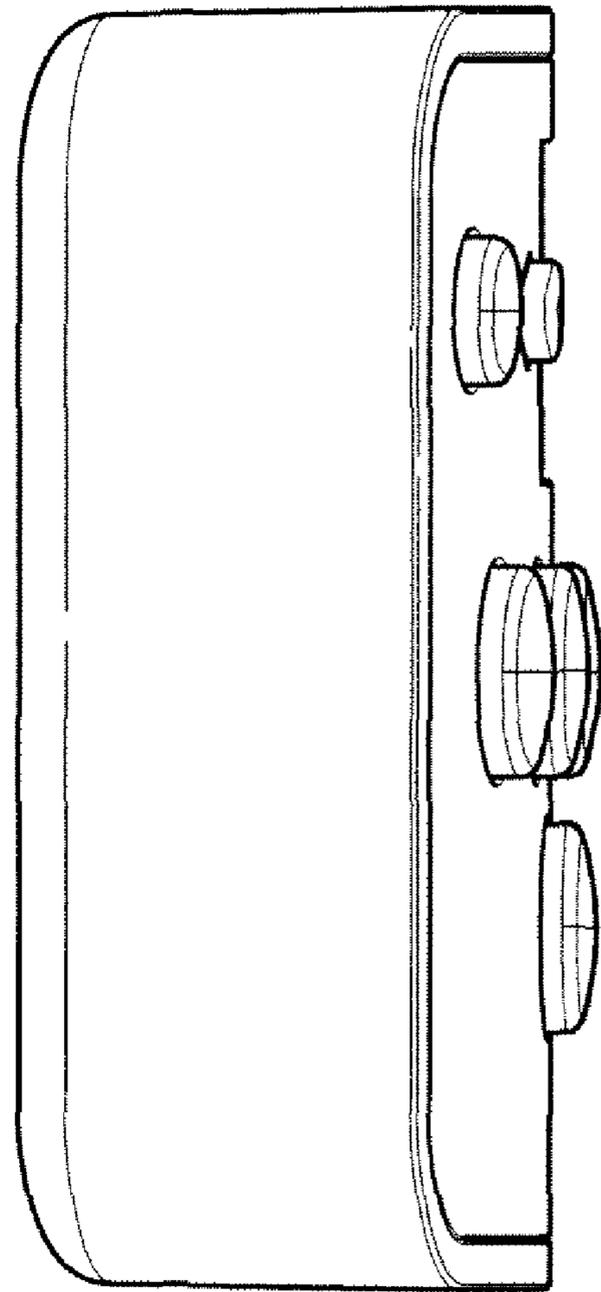


FIG. 5

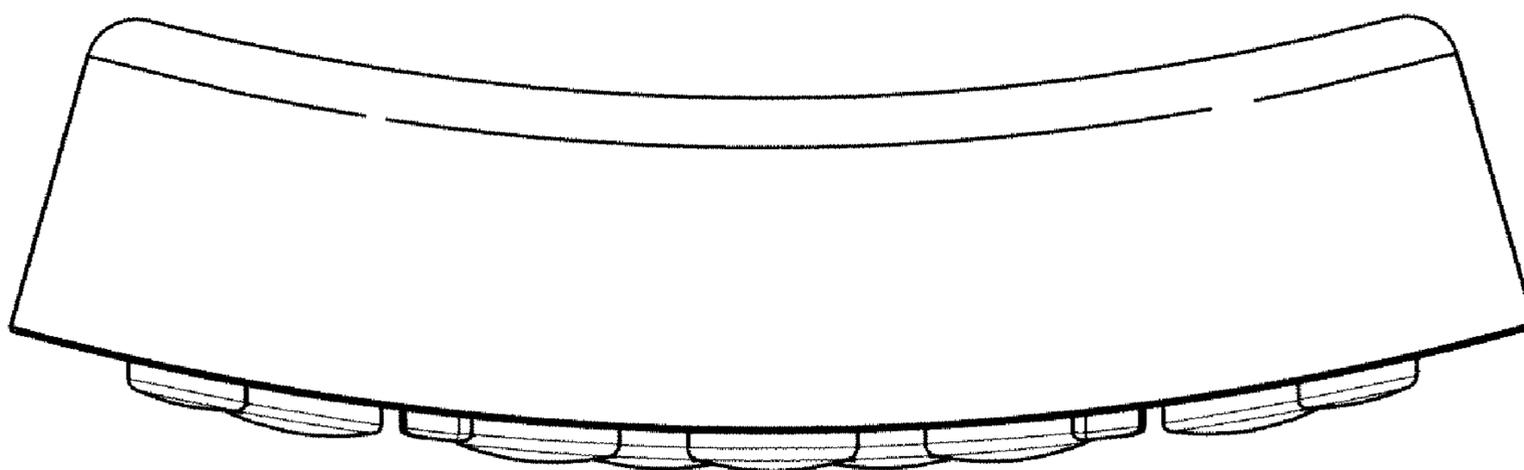


FIG. 6

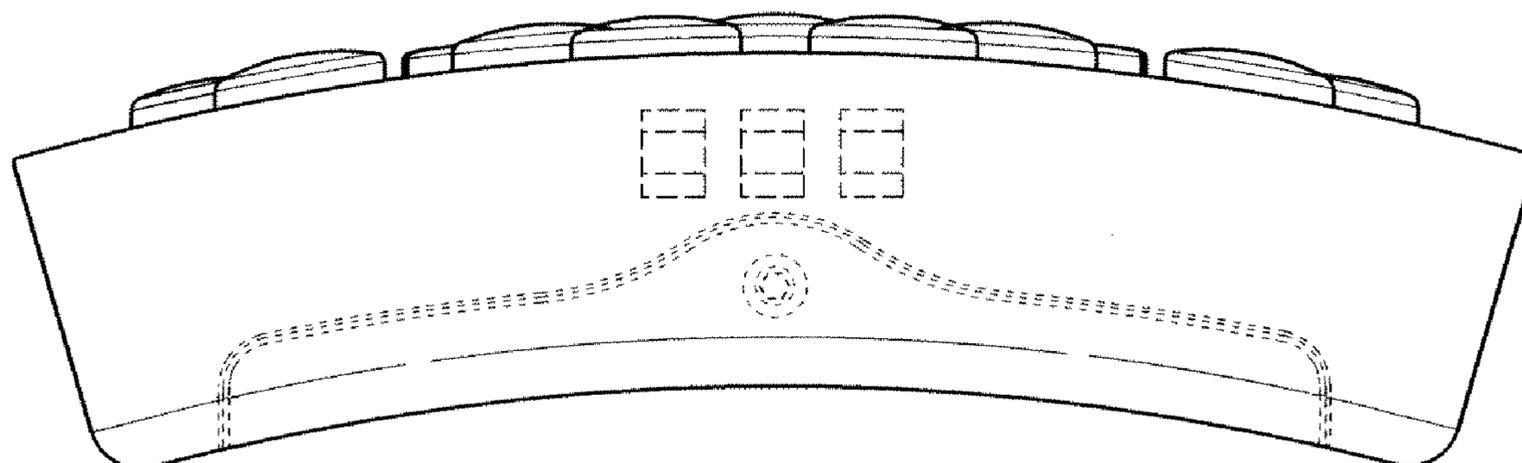


FIG. 7