



US00D627692S

(12) **United States Design Patent**
Cheng

(10) **Patent No.:** **US D627,692 S**

(45) **Date of Patent:** **** Nov. 23, 2010**

(54) **RADIATOR GRILLE**

(76) **Inventor:** **Wenliang Cheng**, No. 533, Sec. 2, Jye Sho Road, Pa-Te City, Tao-Yuan Hsien 334 (TW)

(**) **Term:** **14 Years**

(21) **Appl. No.:** **29/363,063**

(22) **Filed:** **Jun. 3, 2010**

(51) **LOC (9) Cl.** **12-16**

(52) **U.S. Cl.** **D12/163**

(58) **Field of Classification Search** D12/163, D12/196, 171, 216, 90-92, 86; 180/68.1, 180/68.6; 296/193.11

See application file for complete search history.

(56) **References Cited**

U.S. PATENT DOCUMENTS

- D455,381 S * 4/2002 Maher et al. D12/163
- D460,023 S * 7/2002 Beigel D12/96
- D466,450 S * 12/2002 Maher et al. D12/96
- D522,936 S * 6/2006 Beigel et al. D12/163
- D592,561 S * 5/2009 Otto et al. D12/163

- D608,697 S * 1/2010 Takabatake D12/163
- D612,776 S * 3/2010 Beigel et al. D12/163
- D619,054 S * 7/2010 Beigel et al. D12/163

* cited by examiner

Primary Examiner—Melody N Brown

(74) *Attorney, Agent, or Firm*—Leong C. Lei

(57) **CLAIM**

The ornamental design for a radiator grille, as shown and described.

DESCRIPTION

FIG. 1 is a perspective view of a radiator grille showing my new design;

FIG. 2 is a front elevational view thereof;

FIG. 3 is a rear elevational view thereof;

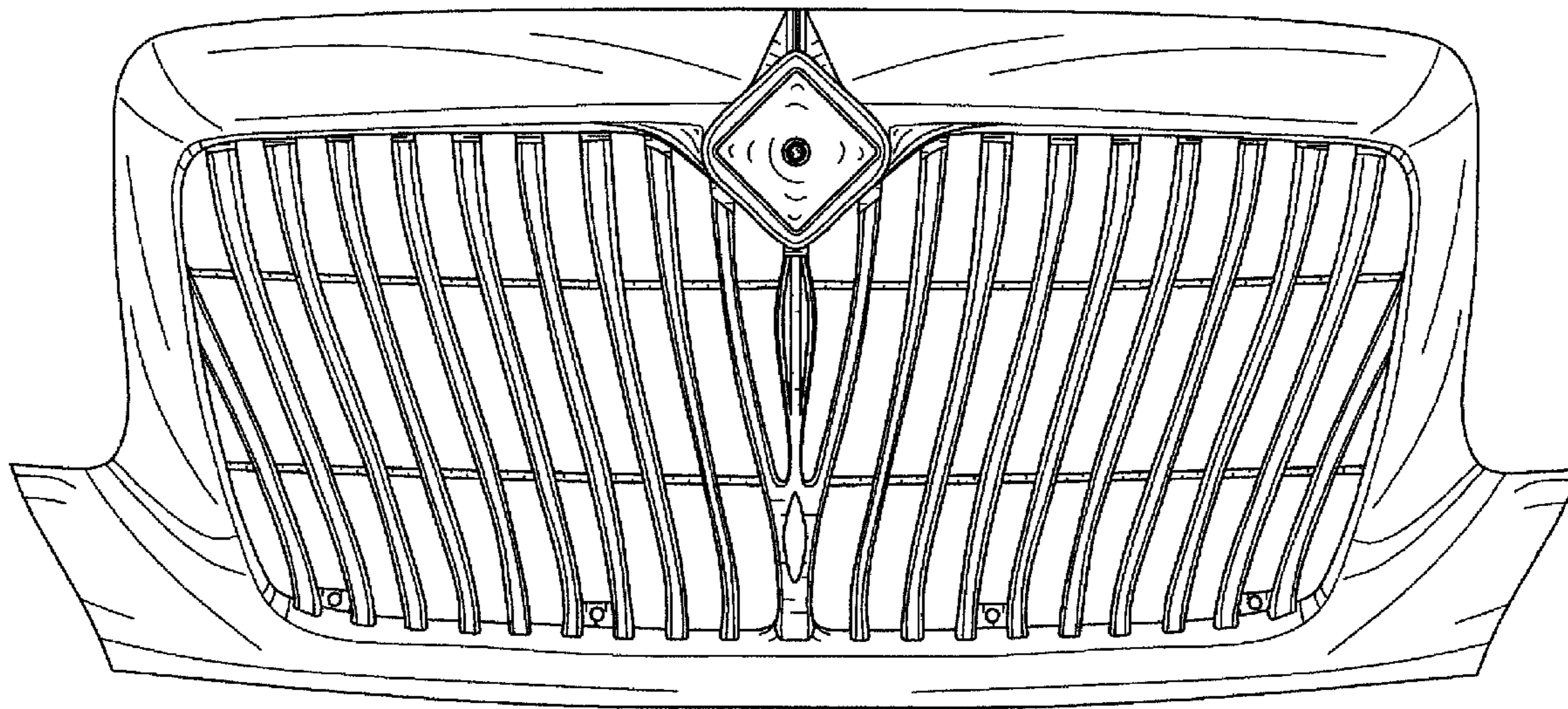
FIG. 4 is a left side elevational view thereof;

FIG. 5 is a right side elevational view thereof;

FIG. 6 is a top plan view thereof; and,

FIG. 7 is a bottom plan view thereof.

1 Claim, 6 Drawing Sheets



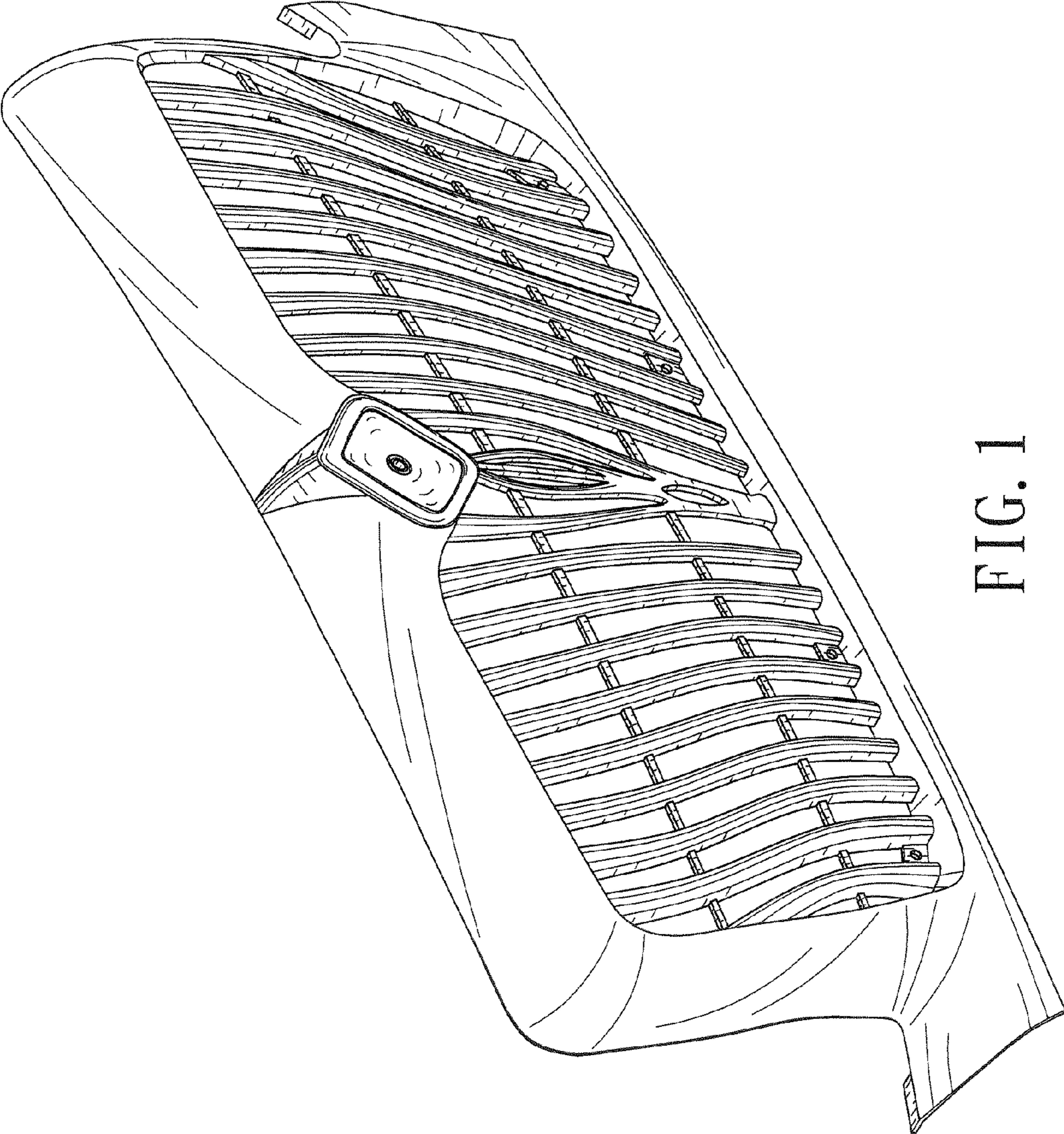


FIG. 1

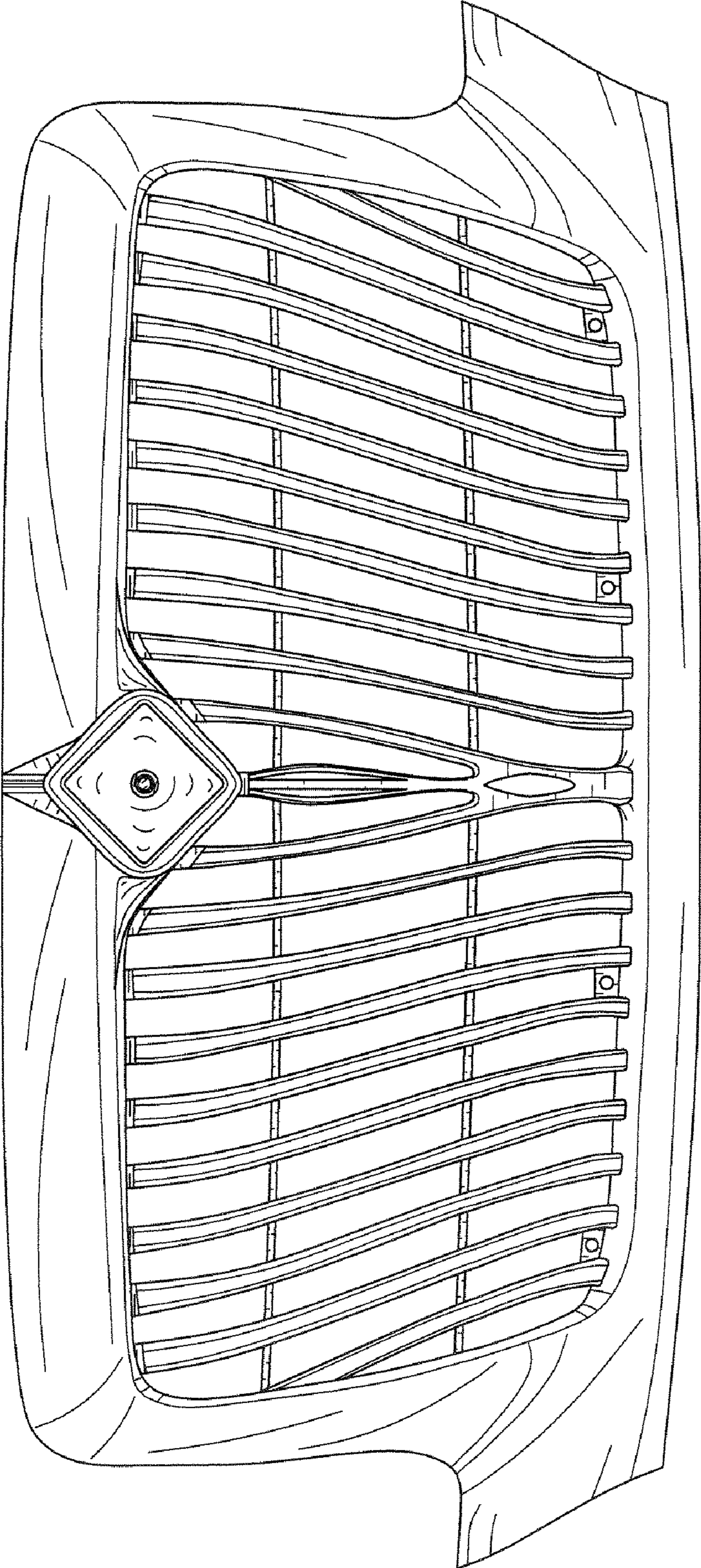


FIG. 2

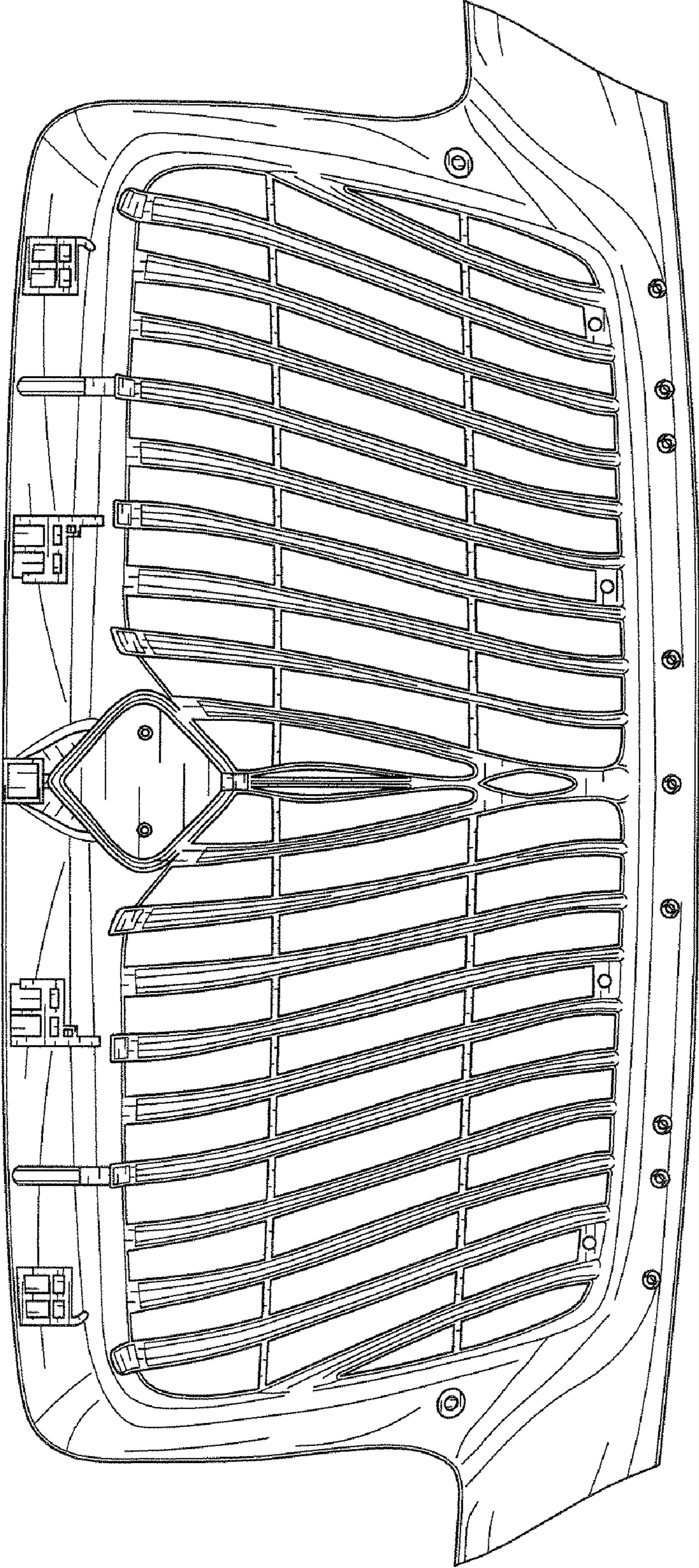


FIG. 3



FIG. 5



FIG. 4

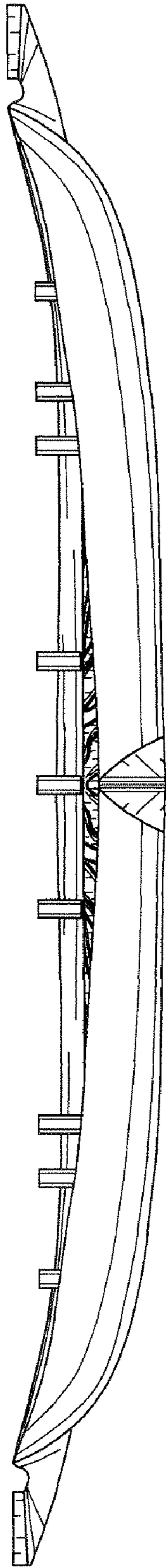


FIG. 6

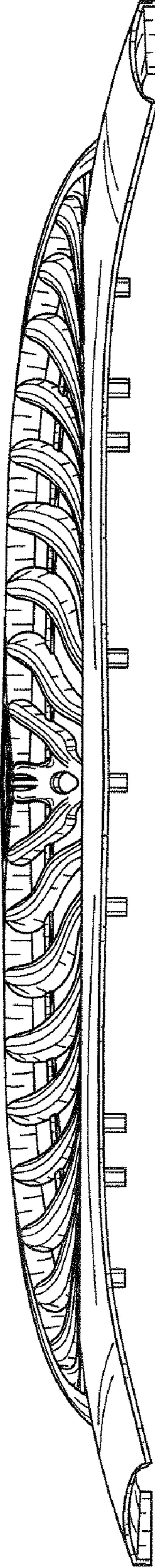


FIG. 7