



US00D626901S

(12) **United States Design Patent**  
**Fallot**

(10) **Patent No.:** **US D626,901 S**

(45) **Date of Patent:** **\*\* Nov. 9, 2010**

(54) **ACCELERATOR PEDAL**

D479,167 S \* 9/2003 Faust et al. .... D12/174  
D540,227 S \* 4/2007 Doucet ..... D12/174  
7,296,494 B2 \* 11/2007 Caba et al. .... 74/513

(75) Inventor: **Bradley Fallot**, Palm Coast, FL (US)

(73) Assignee: **Ernie Green Industries, Inc.**,  
Beavercreek, OH (US)

(\*\*) Term: **14 Years**

(21) Appl. No.: **29/355,520**

(22) Filed: **Feb. 9, 2010**

(51) **LOC (9) Cl.** ..... **12-16**

(52) **U.S. Cl.** ..... **D12/174**

(58) **Field of Classification Search** ..... D12/174;  
74/560-563, 594.4; 280/259, 291; 403/257  
See application file for complete search history.

(56) **References Cited**

**U.S. PATENT DOCUMENTS**

5,533,421 A \* 7/1996 Damerow et al. .... 74/563  
D447,102 S \* 8/2001 Saleen ..... D12/174

\* cited by examiner

*Primary Examiner*—Melody N Brown

(74) *Attorney, Agent, or Firm*—Laurence A. Greenberg;  
Werner H. Stemer; Ralph E. Locher

(57) **CLAIM**

The ornamental design for an accelerator pedal, as shown and described.

**DESCRIPTION**

FIG. 1 is a front perspective view of an accelerator pedal, showing my new design;

FIG. 2 is a rear perspective view thereof; and,

FIG. 3 is an enlarged perspective view showing an attachment portion of the accelerator pedal.

**1 Claim, 3 Drawing Sheets**

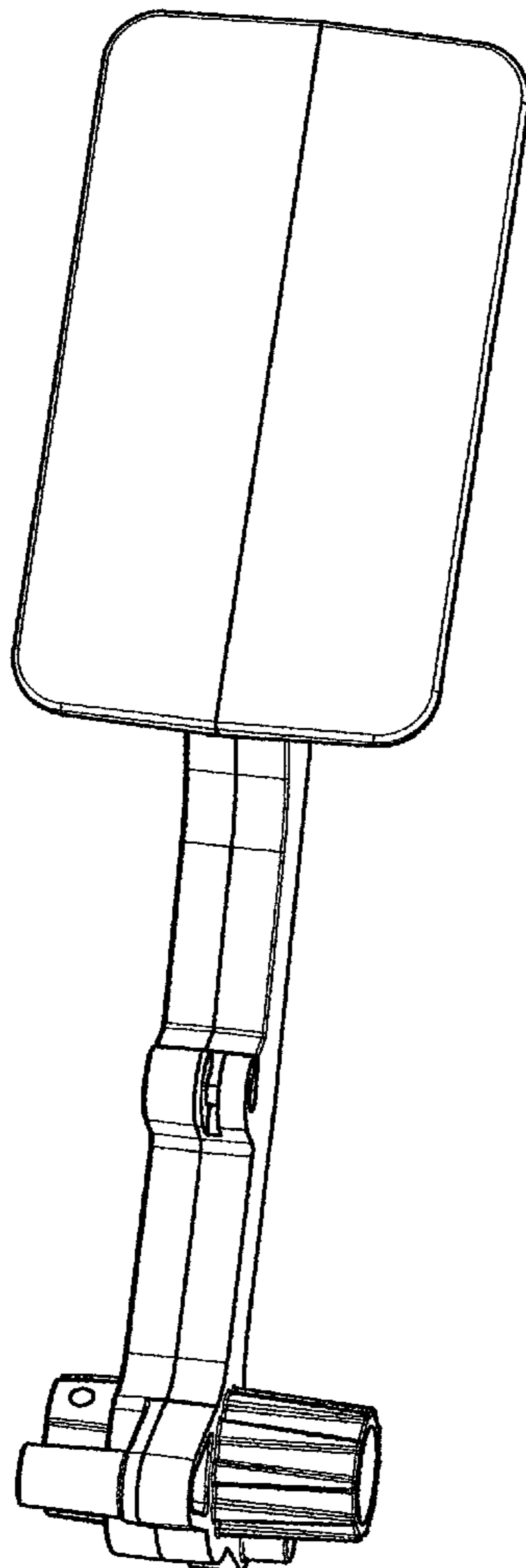


FIG. 1

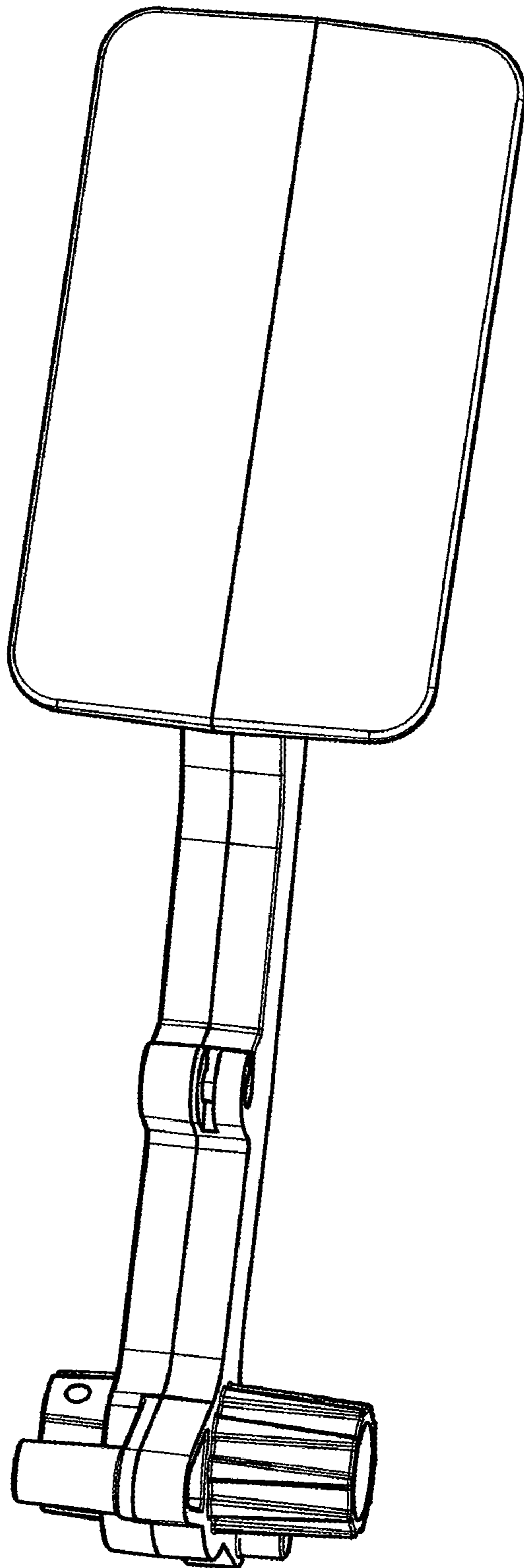


FIG. 2

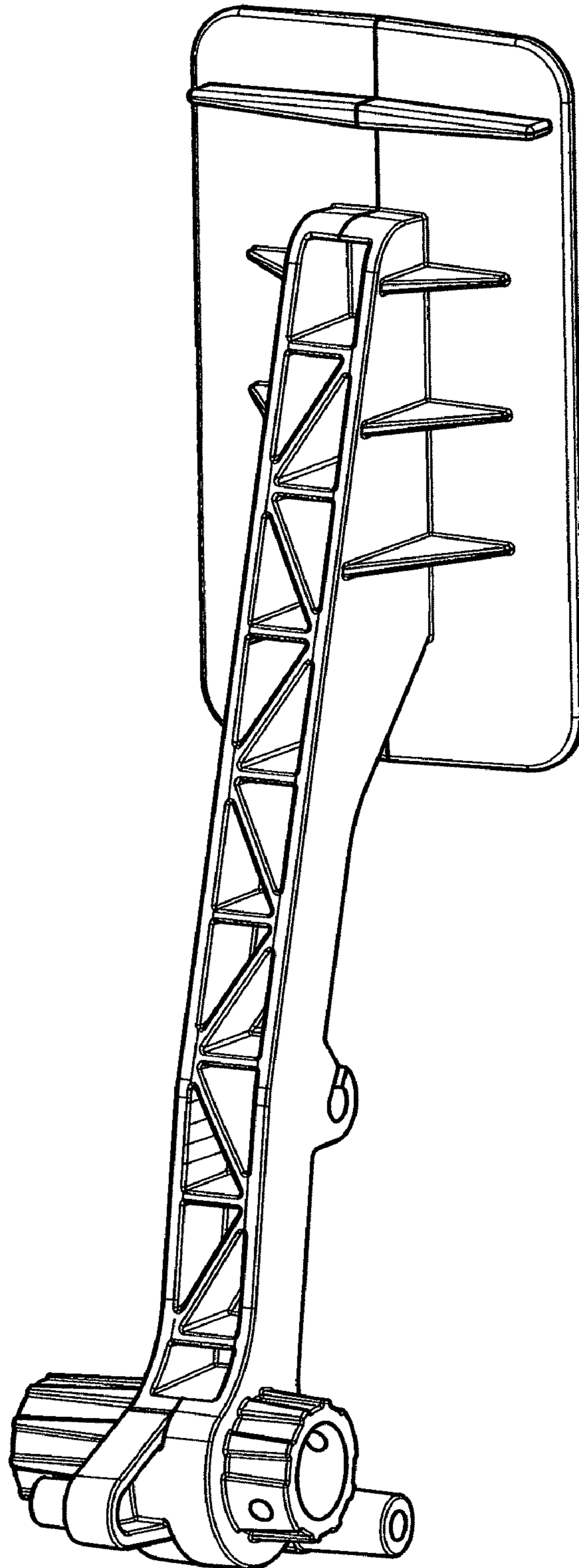


FIG. 3

