



US00D624729S

(12) **United States Design Patent**
Zaken

(10) **Patent No.:** **US D624,729 S**

(45) **Date of Patent:** **** Oct. 5, 2010**

(54) **MAGNETIC SHIRT SLEEVE HOLDER**

2006/0288463 A1* 12/2006 Bernard et al. 2/46

(76) Inventor: **David J. Zaken**, 105 Pemberton Pl.,
West Newton, PA (US) 15089

(**) Term: **14 Years**

(21) Appl. No.: **29/355,639**

(22) Filed: **Feb. 11, 2010**

(51) **LOC (9) Cl.** **02-02**

(52) **U.S. Cl.** **D2/858**

(58) **Field of Classification Search** D2/853,
D2/858, 999; 2/59, 125, 126, 269, 270; 24/15;
D6/315

See application file for complete search history.

(56) **References Cited**

U.S. PATENT DOCUMENTS

4,475,252	A	10/1984	Peysen et al.	
D300,682	S *	4/1989	Ciavatta	D2/853
D339,979	S *	10/1993	Wehrley	D8/372
5,692,239	A	12/1997	Lewis	
6,023,786	A *	2/2000	Burnett	2/170
6,081,925	A	7/2000	Reiber	
D436,721	S *	1/2001	Myers	D2/999
6,175,961	B1	1/2001	Linden et al.	
6,272,691	B1	8/2001	Henricksen et al.	
6,775,846	B1	8/2004	LaFauci et al.	
D508,156	S *	8/2005	LaFauci et al.	D2/610
D521,891	S	5/2006	Stromko	
7,039,958	B2 *	5/2006	Henricksen	2/338
7,086,092	B1	8/2006	Cruz	
D613,479	S *	4/2010	Farmer	D2/853
2004/0111784	A1	6/2004	Henricksen	

OTHER PUBLICATIONS

WWW.WOMENSPORTSLINK.COM Sports Theme Sleeve
Scrunchies; Internet; as of Feb. 11, 2010.

WWW.Womensportslink.Com; Sports Theme Sleeve Scrunchies;
Internet; as of Feb. 11, 2010.

WWW.Soccerlockeralaska.Com; Flex II/Stretch Sleeve Bands;
Internet; as of Feb. 11, 2010.

* cited by examiner

Primary Examiner—Ian Simmons

Assistant Examiner—Rashida Johnson

(57) **CLAIM**

The ornamental design for a magnetic shirt sleeve holder, as
shown and described.

DESCRIPTION

FIG. 1 is a magnetic shirt sleeve holder, showing my new
design;

FIG. 2 is a front view thereof;

FIG. 3 is a back view thereof;


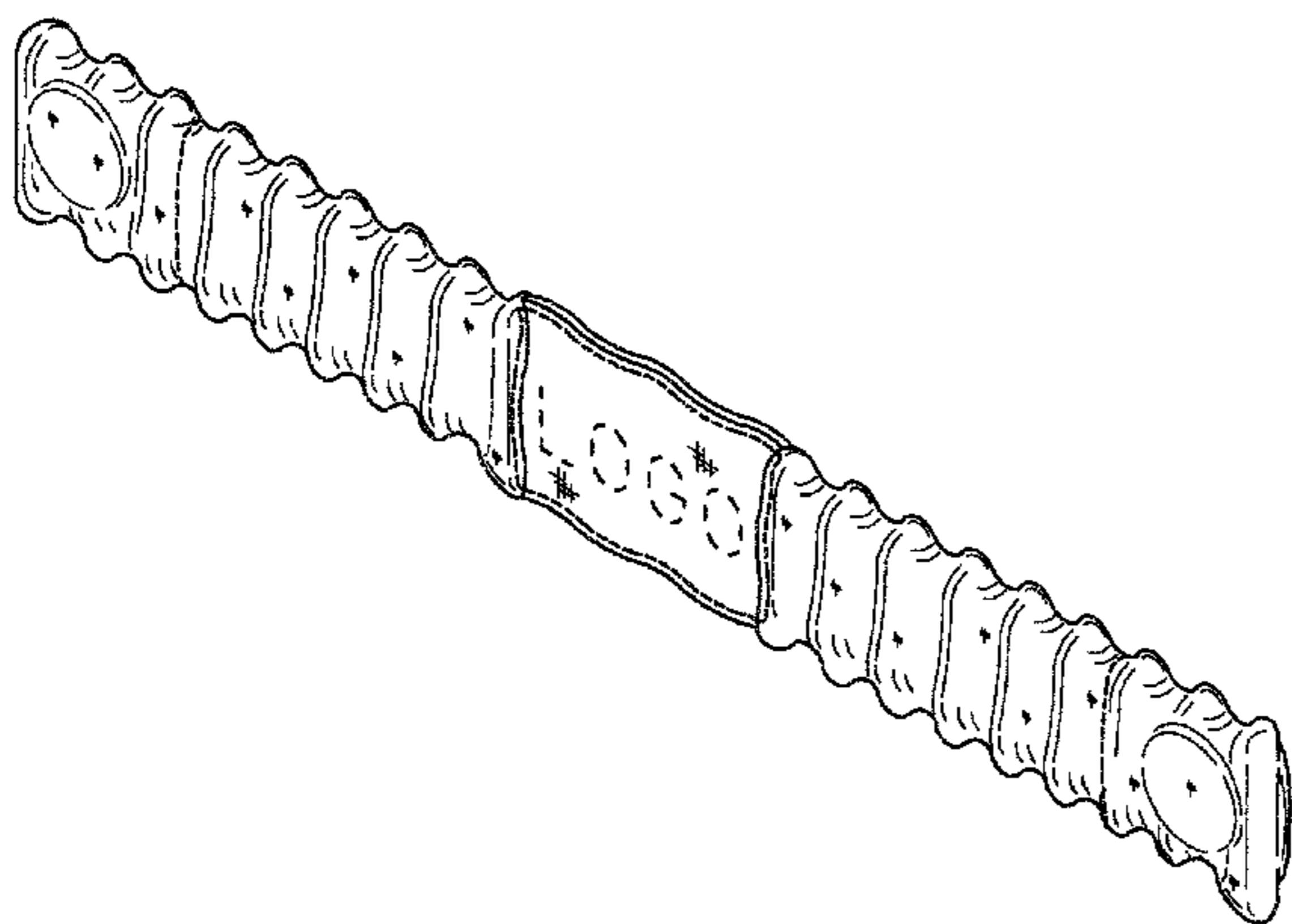
FIG. 4 is a side view (opposite side view is mirror image)
thereof; and,

FIG. 5 is a top view (bottom view is mirror image) thereof.

The broken lines in FIGS. 1-3 indicating a “LOGO” are
included for illustrative purposes and form no part of the
claimed design.

The remaining broken lines on the surface of the sleeve holder
represent stitching.

1 Claim, 2 Drawing Sheets



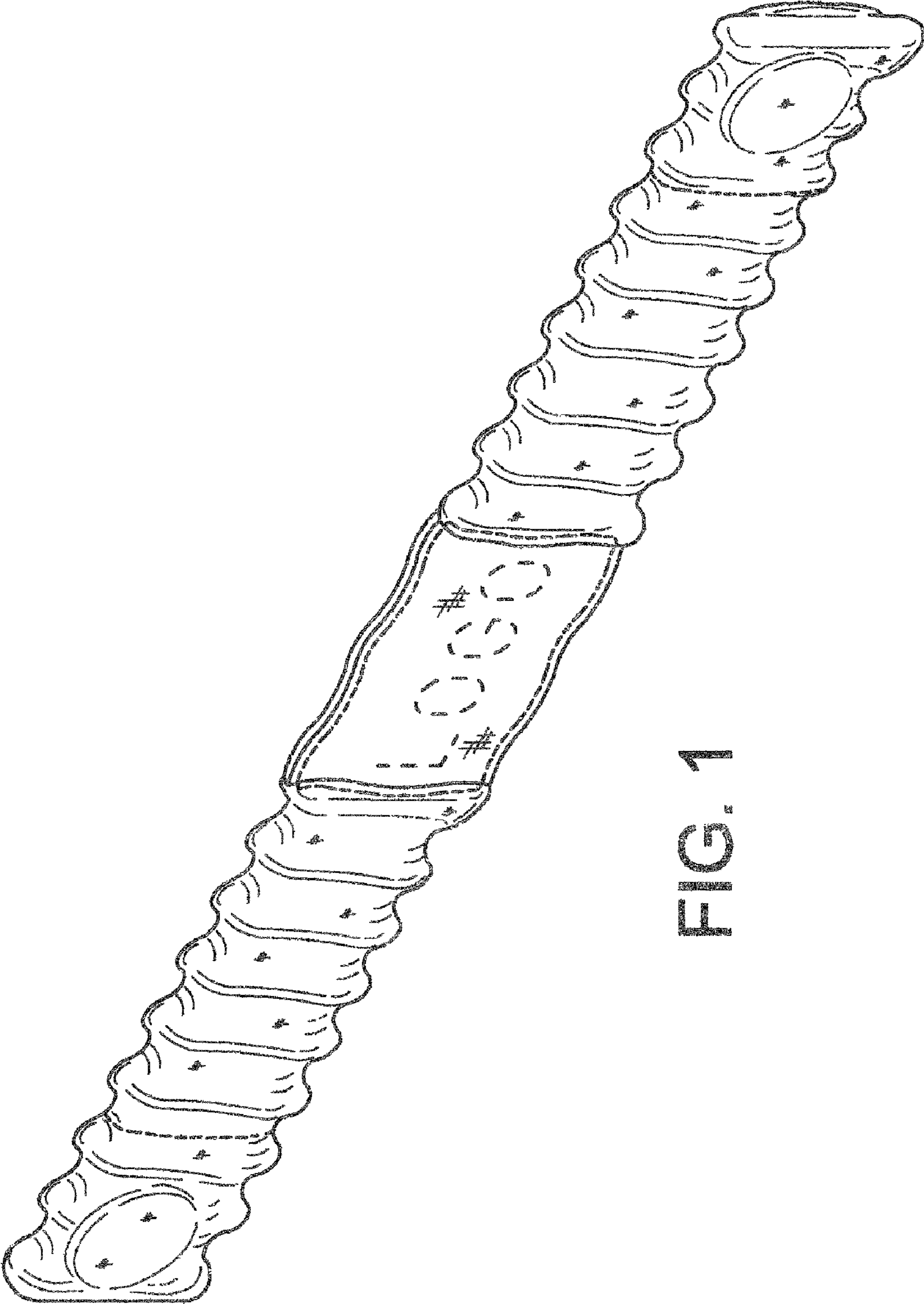


FIG. 1

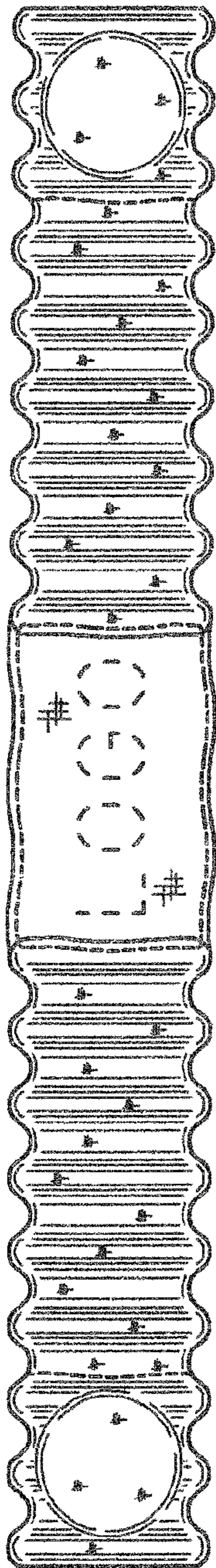


FIG. 2

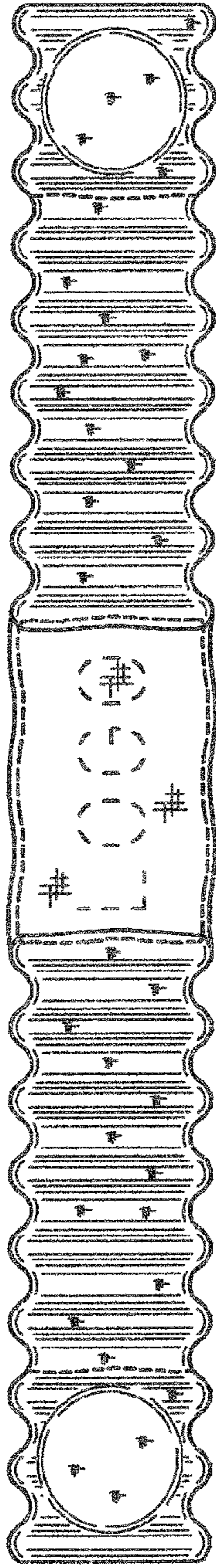


FIG. 3




FIG. 4




FIG. 5