



US00D623553S

(12) **United States Design Patent**  
**Aletto et al.**

(10) **Patent No.:** **US D623,553 S**  
(45) **Date of Patent:** **\*\* Sep. 14, 2010**

(54) **PICK HOLDER JEWELRY ARTICLE**

(76) Inventors: **Mark V. Aletto**, 199 Windsor Dr., Moon Township, PA (US) 15108; **Richard J. MacKey**, 221 Shafer Rd., Moon Township, PA (US) 15108

(\*\*) Term: **14 Years**

(21) Appl. No.: **29/357,477**

(22) Filed: **Mar. 12, 2010**

**Related U.S. Application Data**

(60) Continuation-in-part of application No. 29/338,972, filed on Jun. 22, 2009, which is a division of application No. 29/281,638, filed on Jun. 27, 2007, now Pat. No. Des. 596,980.

(51) **LOC (9) Cl.** ..... **11-03**

(52) **U.S. Cl.** ..... **D11/104**

(58) **Field of Classification Search** ..... D11/1-2, D11/40-41, 43-50, 53, 56, 60, 63, 65, 67, D11/75-78.1, 86, 89, 95-105, 108-109, 115-116, D11/79-83; 63/1.11, 1.12, 1.13, 1.14, 1.16, 63/1.18, 13, 14.1, 35, 38, 39; D3/207-211  
See application file for complete search history.

(56) **References Cited**

**U.S. PATENT DOCUMENTS**

- D25,673 S 6/1896 Pitt
- 731,957 A 6/1903 Schierhorst
- D120,914 S \* 6/1940 Horther ..... D27/114
- D121,482 S \* 7/1940 Silson ..... D11/2
- D231,272 S 4/1974 Gardner et al.

- D243,938 S 4/1977 Aymar
- 4,091,805 A \* 5/1978 Clark ..... 601/80
- D256,512 S \* 8/1980 Sims ..... D1/104
- D258,860 S \* 4/1981 DiPietro ..... D7/676
- D260,866 S 9/1981 Richards
- 4,378,215 A \* 3/1983 Sparks ..... 434/113
- D269,559 S \* 7/1983 Sellares ..... D1/104
- D340,264 S \* 10/1993 Anthony ..... D32/46
- D506,569 S \* 6/2005 Chen ..... D27/149
- D544,767 S 6/2007 Kelleghan

\* cited by examiner

*Primary Examiner*—Ralf Seifert

(74) *Attorney, Agent, or Firm*—McNees Wallace & Nurick, LLC

(57) **CLAIM**

The ornamental design for a pick holder jewelry article, as shown and described.

**DESCRIPTION**

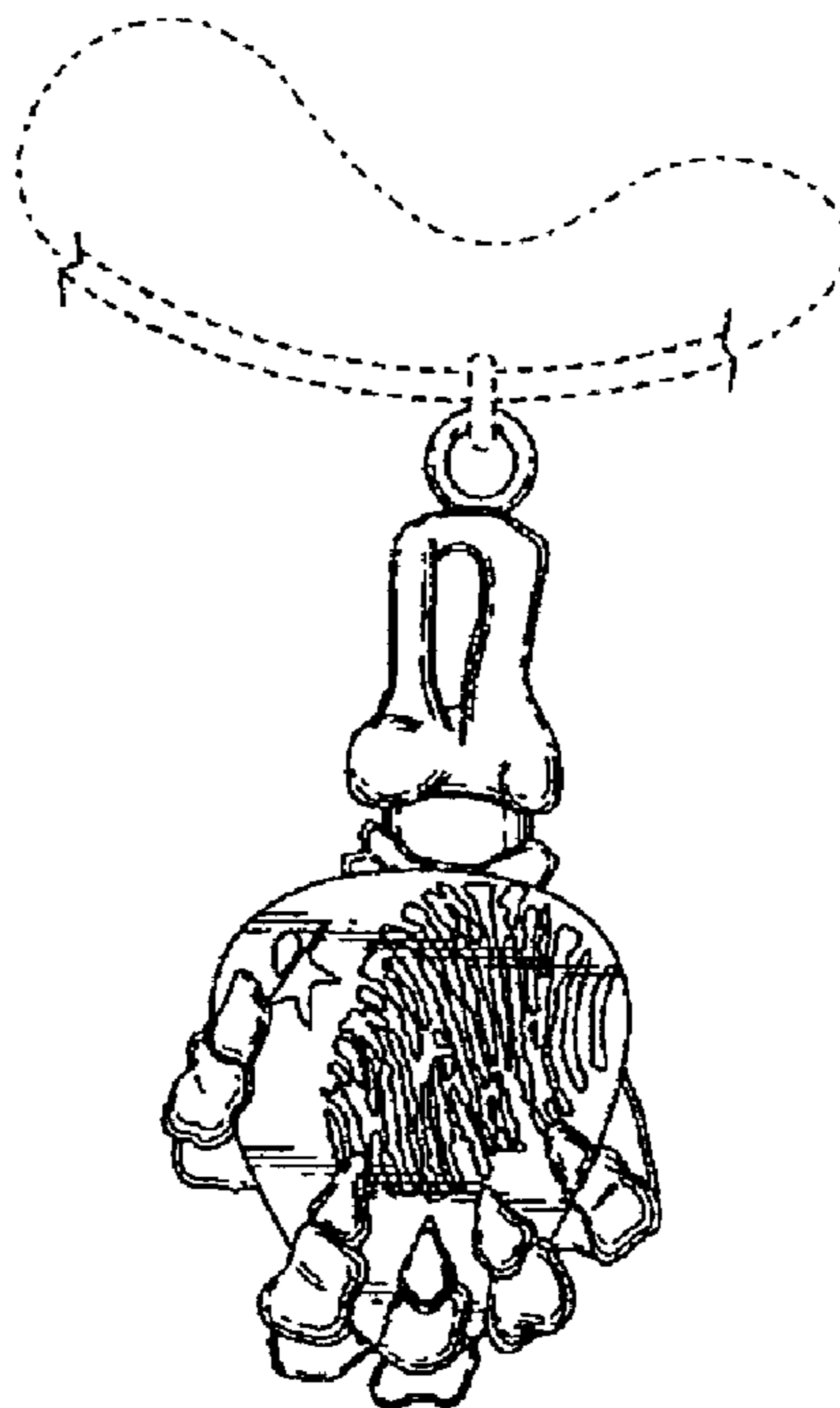
FIG. 1 is a front elevational view of an eight embodiment of the pick holder jewelry showing our new and ornamental design;

FIG. 2 is a rear elevational view of the embodiment of FIG. 1; and,

FIG. 3 is a front elevational view of the embodiment FIG. 1 including a pick.

The broken lines shown in the drawings are for illustrative purposes only and form no part of the claimed design. Additionally, while described as a pick holder jewelry article, use of the ornamental jewelry design is not limited to containing picks.

**1 Claim, 1 Drawing Sheet**



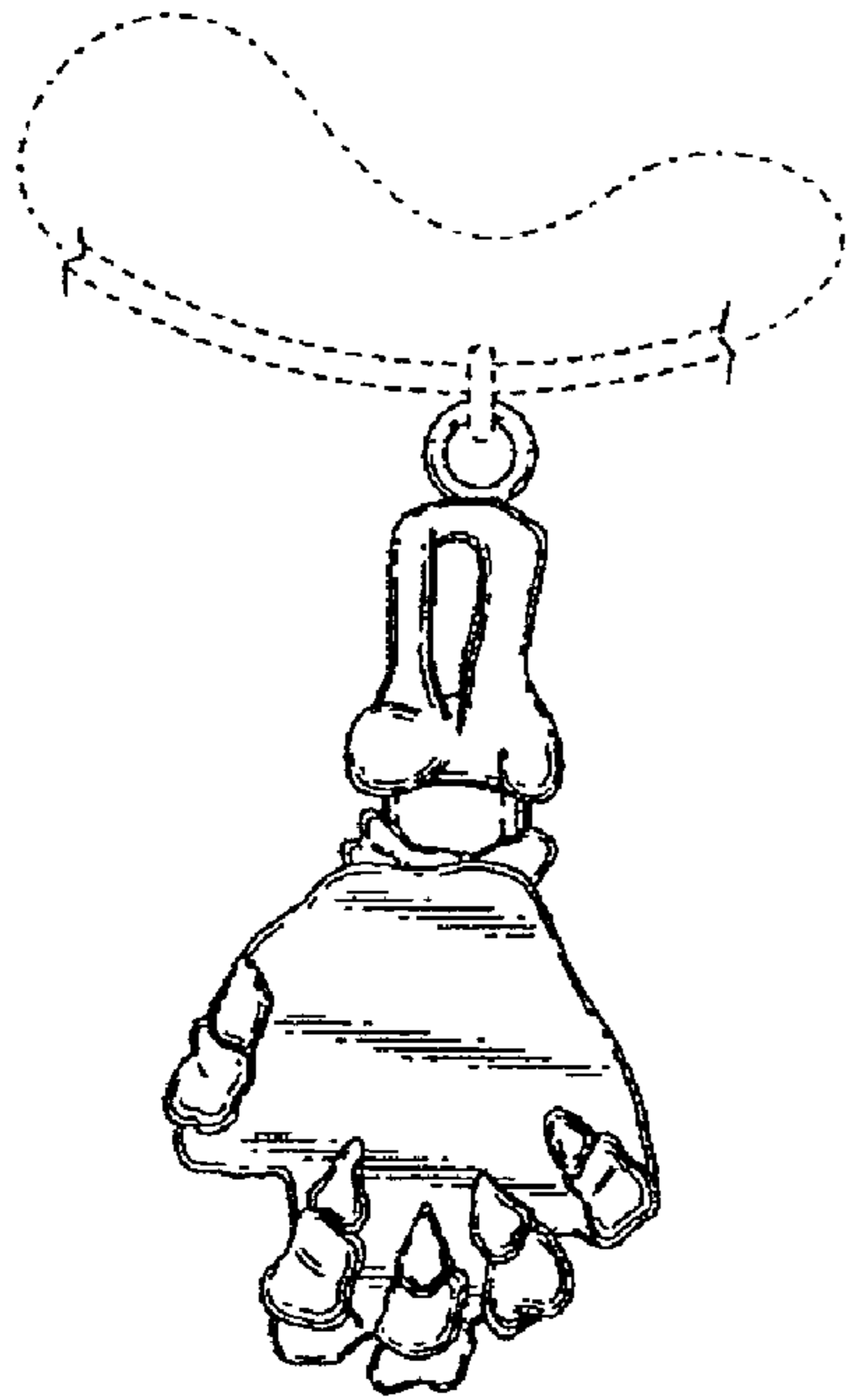


FIG 1

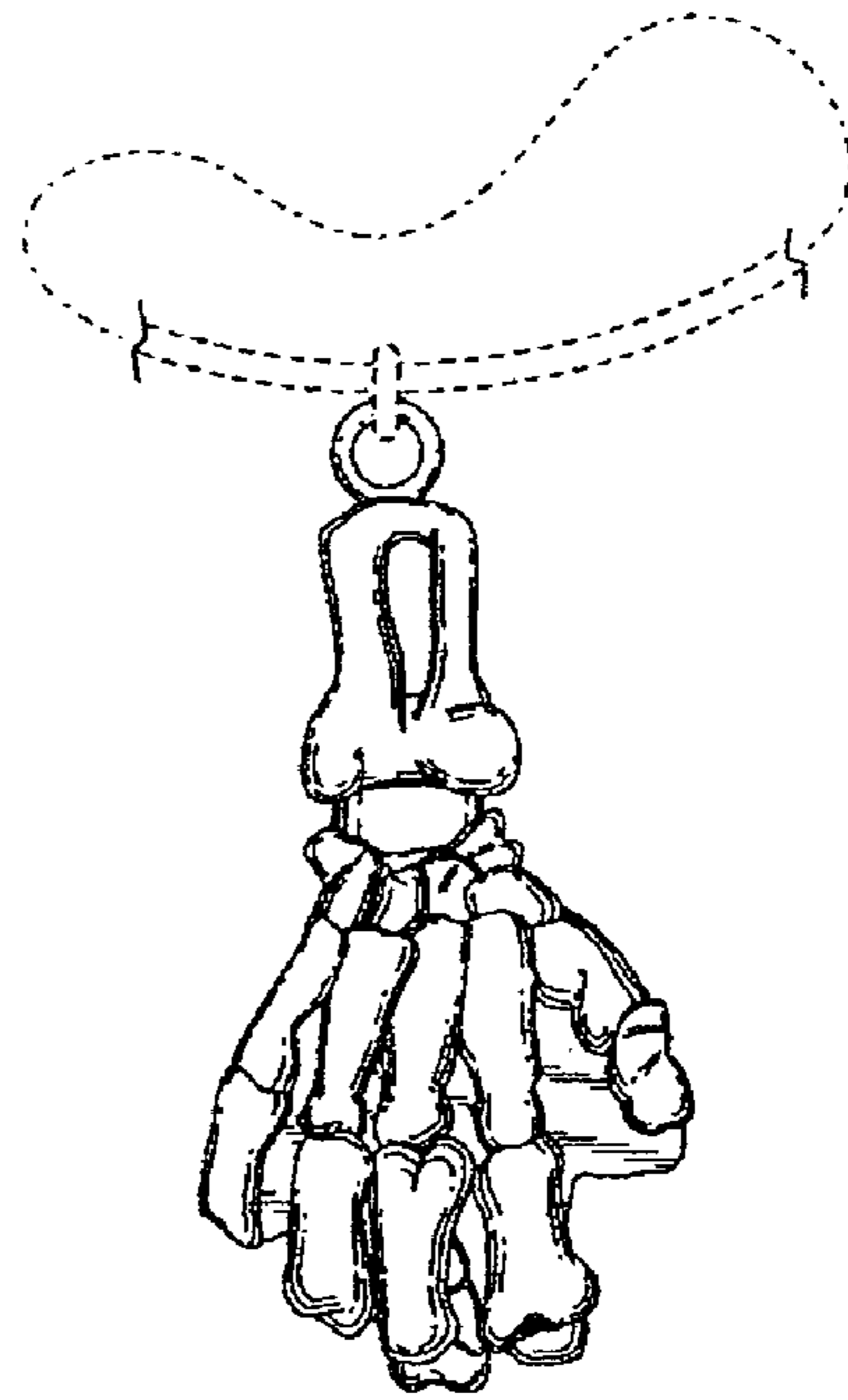


FIG 2

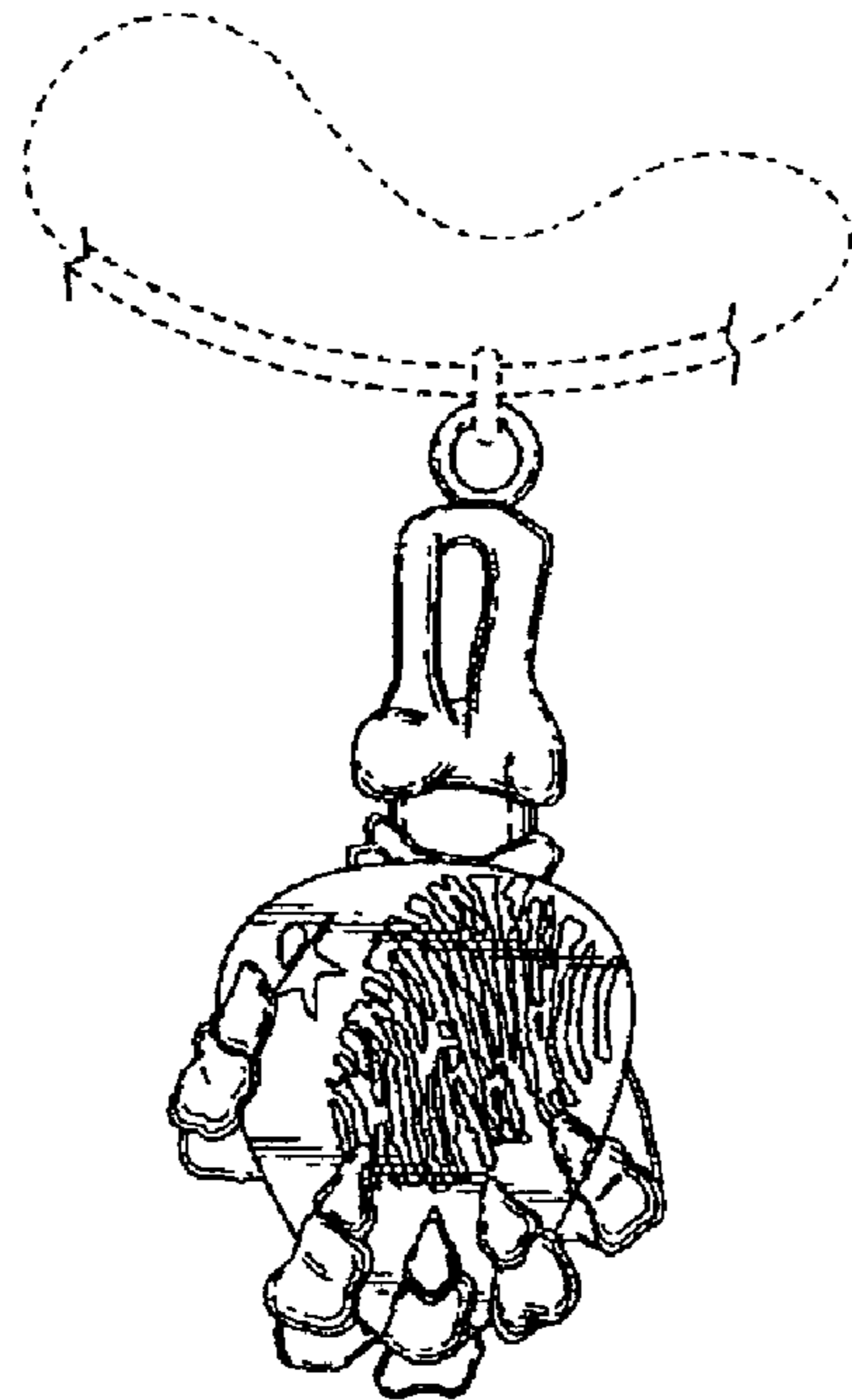


FIG 3