



US00D622902S

(12) **United States Design Patent**
An

(10) **Patent No.:** **US D622,902 S**
(45) **Date of Patent:** **** Aug. 31, 2010**

(54) **CIGAR LIGHTER**

(75) Inventor: **Yong-Gyoon An**, Kimpo (KR)

(73) Assignee: **Prometheus International, Inc.**,
Commerce, CA (US)

(**) Term: **14 Years**

(21) Appl. No.: **29/352,634**

(22) Filed: **Dec. 23, 2009**

(51) **LOC (9) Cl.** **27-05**

(52) **U.S. Cl.** **D27/154; D27/157; D27/160**

(58) **Field of Classification Search** D27/139,
D27/141, 154, 155, 157, 160; 131/185, 234,
131/249; D7/416, 417; 431/129, 143, 153,
431/253–256, 273–277

See application file for complete search history.

(56) **References Cited**

U.S. PATENT DOCUMENTS

- D80,180 S * 12/1929 Lederer D27/157
- D153,840 S * 5/1949 Anbender et al. D28/91.1
- 3,148,522 A 9/1964 Court
- D223,781 S 6/1972 Wright
- D224,339 S 7/1972 Goto
- D243,348 S 2/1977 Stuetzer
- 4,040,541 A 8/1977 Brooks
- D246,471 S 11/1977 Stutzer et al.
- D247,448 S 3/1978 Rappoport
- D291,371 S 8/1987 Stutzer
- D315,616 S * 3/1991 Suzuki D27/159
- D337,853 S 7/1993 Bruzzi
- D343,472 S 1/1994 Kang
- D345,438 S 3/1994 Tracol
- D348,119 S 6/1994 Maruyama
- D376,668 S 12/1996 Maruyama
- D387,474 S 12/1997 Fontaine, Jr.
- D397,498 S 8/1998 Segawa
- D421,150 S 2/2000 Wong
- D423,139 S 4/2000 Williamson
- D428,194 S 7/2000 Chen
- D443,717 S 6/2001 Minagawa et al.
- D446,603 S 8/2001 Chen

- 6,298,856 B1 10/2001 Park
- D452,037 S 12/2001 Smith
- D454,222 S 3/2002 Park
- D454,223 S 3/2002 Park
- D454,224 S 3/2002 Park
- D458,706 S 6/2002 Park
- D459,834 S 7/2002 Park
- D460,211 S 7/2002 Park
- D463,617 S 9/2002 Park
- D463,881 S 10/2002 Smith
- D464,464 S 10/2002 Park
- D472,342 S 3/2003 Harel
- D475,803 S 6/2003 Park
- D484,640 S 12/2003 Park
- D492,061 S 6/2004 Reynolds
- D498,330 S * 11/2004 Koike D27/157
- D499,508 S 12/2004 Park

(Continued)

Primary Examiner—Stella M Reid

Assistant Examiner—Keli L Hill

(74) *Attorney, Agent, or Firm*—Stetina Brunda Garred & Brucker

(57) **CLAIM**

The ornamental design for a cigar lighter, as shown and described.

DESCRIPTION

FIG. 1 is a perspective view of the cigar lighter of the present invention showing my new design;

FIG. 2 is a top plan view thereof;

FIG. 3 is a left side elevational view thereof;

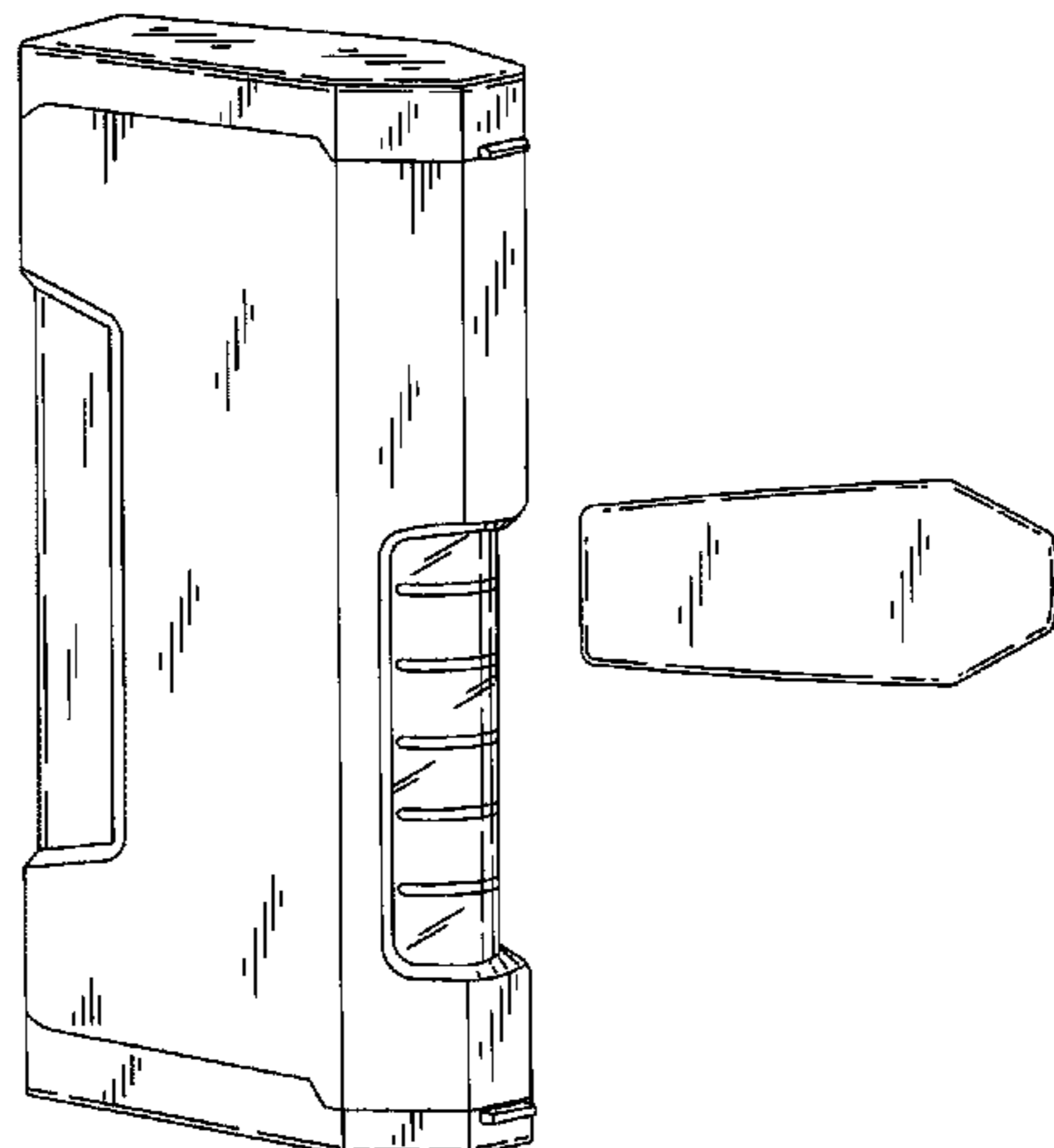
FIG. 4 is a front elevational view thereof;

FIG. 5 is a right side elevational view thereof; and,

FIG. 6 is a bottom plan view thereof.

The broken lines shown are included for the purpose of illustrating the unclaimed portions of the article and form no part of the claim.

1 Claim, 2 Drawing Sheets



US D622,902 S

Page 2

U.S. PATENT DOCUMENTS

D515,732 S	*	2/2006	Smith	D27/143	D539,975 S		4/2007	Park	
D529,226 S		9/2006	Park		D550,897 S	*	9/2007	Smith	D27/159
D529,660 S		10/2006	Park		D556,375 S	*	11/2007	Smith	D27/143
D536,480 S		2/2007	Park		D605,350 S	*	12/2009	Smith	D27/154

* cited by examiner

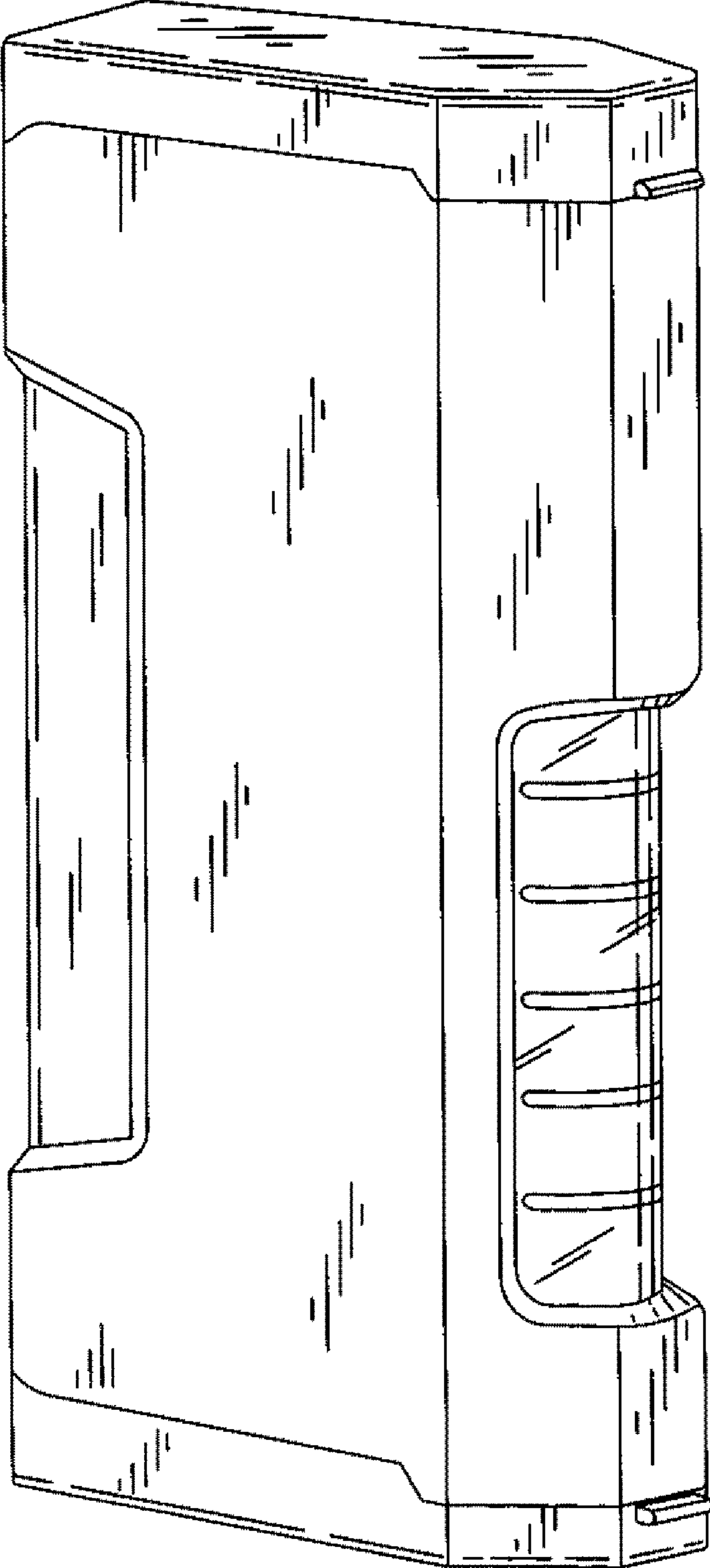


Fig. 1

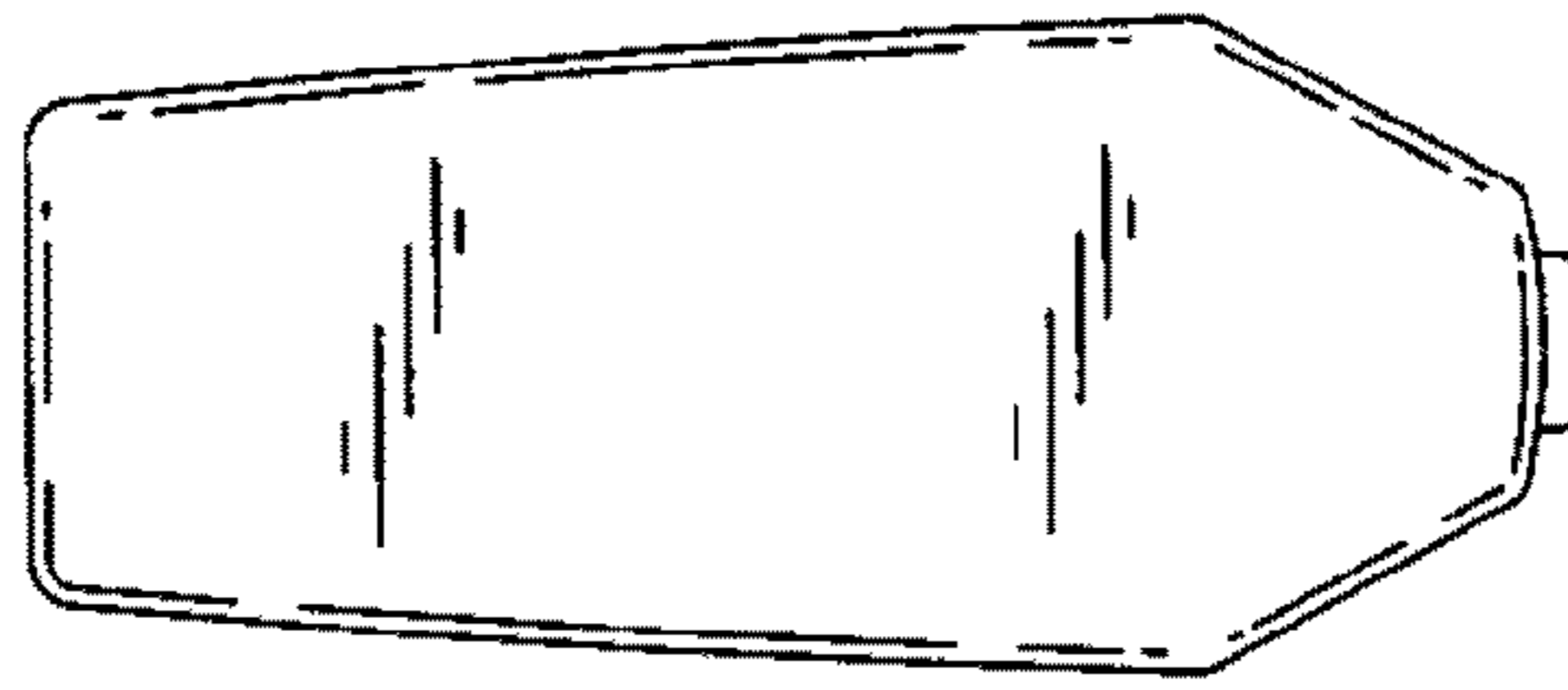


Fig. 2

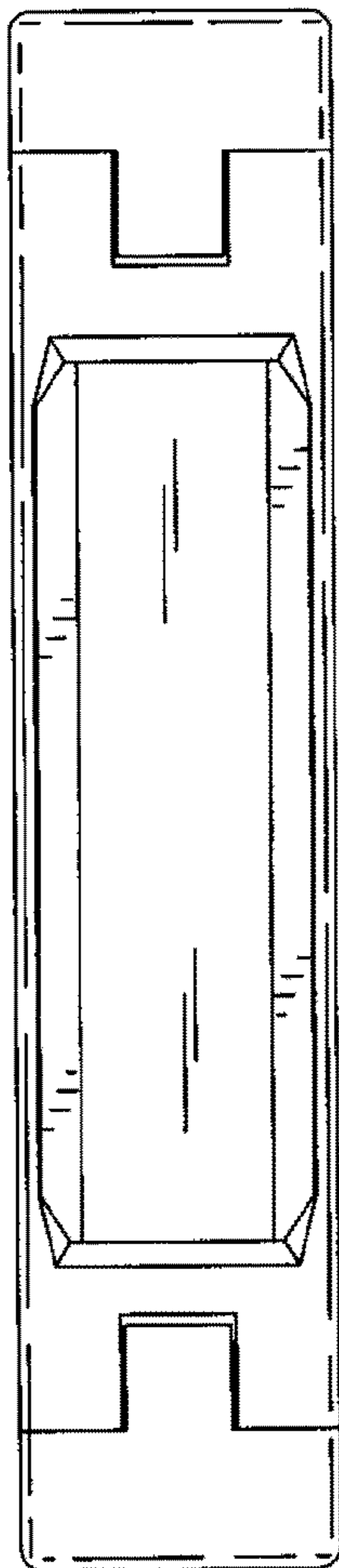


Fig. 3

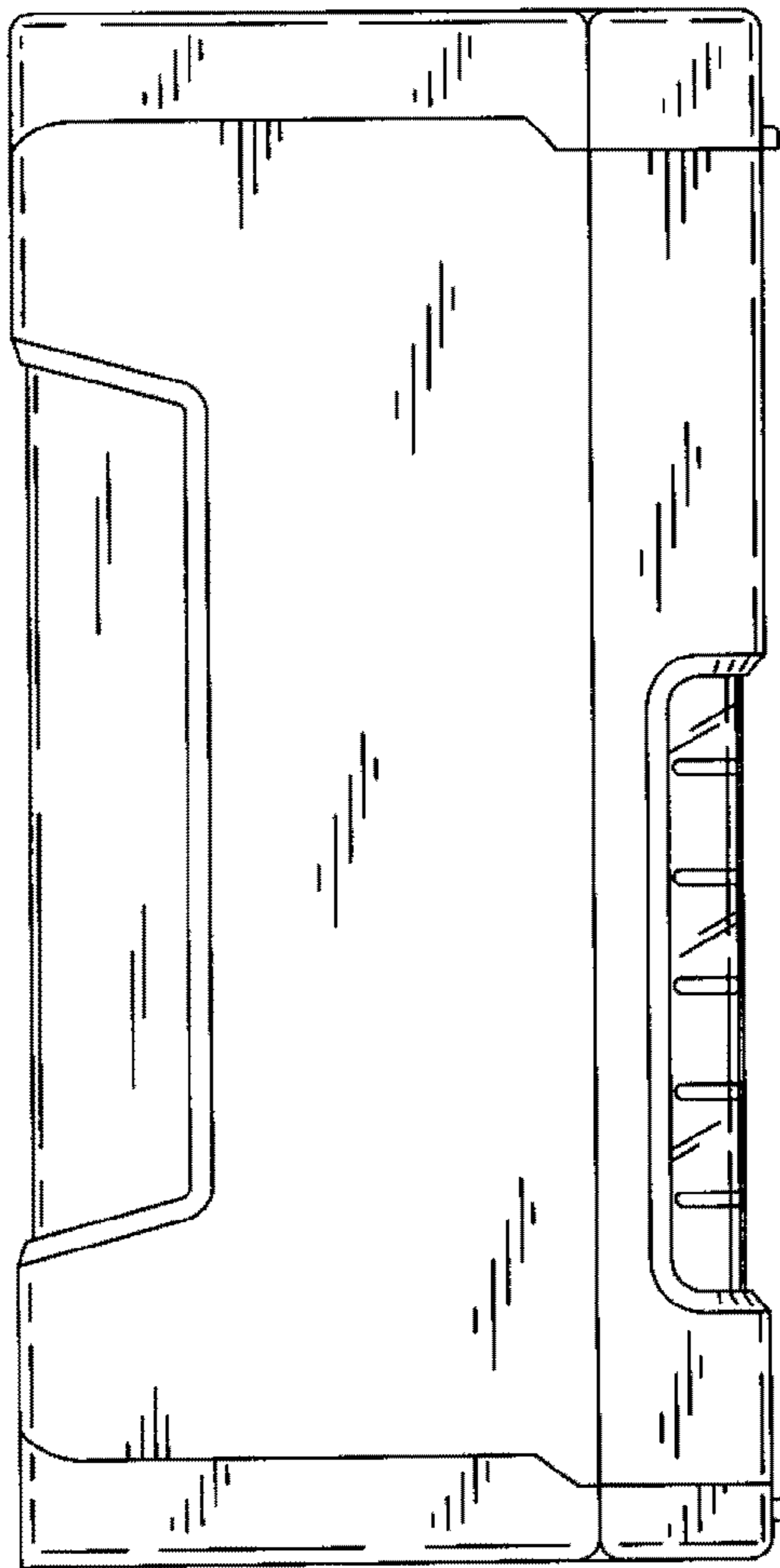


Fig. 4

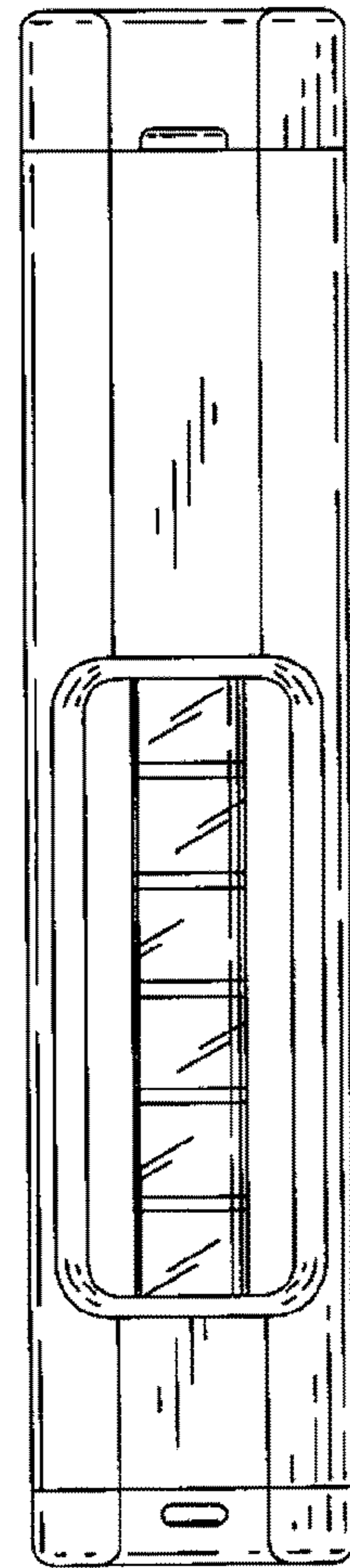


Fig. 5

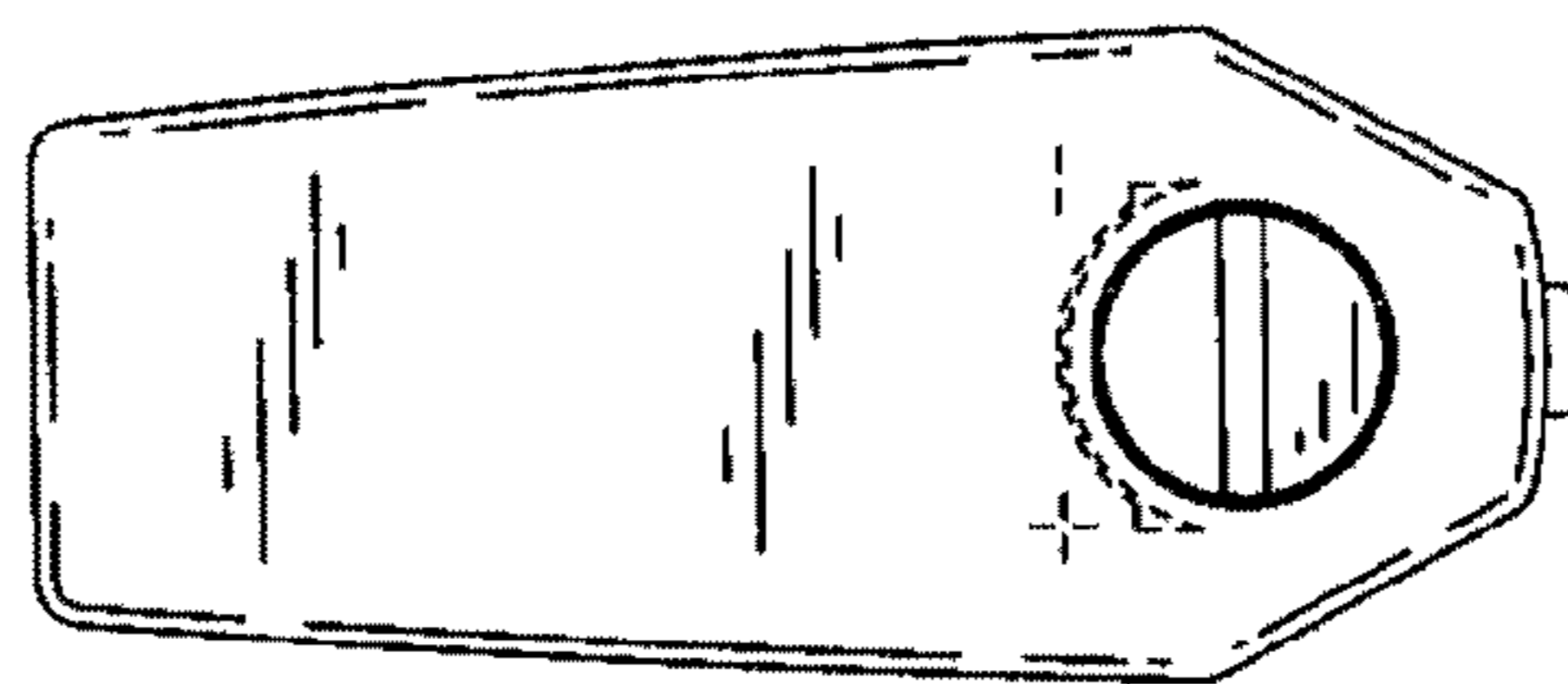


Fig. 6