



US00D614529S

(12) **United States Design Patent**
Trautmann

(10) **Patent No.:** **US D614,529 S**

(45) **Date of Patent:** **** Apr. 27, 2010**

(54) **SHIP PLAQUE**

(76) Inventor: **Roland Trautmann**, IM Abemwald
32/14, Stuttgart (DE) 70599

(**) Term: **14 Years**

(21) Appl. No.: **29/297,379**

(22) Filed: **Nov. 9, 2007**

(30) **Foreign Application Priority Data**

May 10, 2007 (EM) 000721022-0001

(51) **LOC (9) Cl.** **11-02**

(52) **U.S. Cl.** **D11/132**

(58) **Field of Classification Search** D11/133,
D11/132, 140, 95, 96, 137; 416/226, 42;
156/228

See application file for complete search history.

(56) **References Cited**

U.S. PATENT DOCUMENTS

D250,520 S *	12/1978	Heavener	D11/140
D282,355 S *	1/1986	Hartzell	D11/132
D320,762 S *	10/1991	Cone	D11/140
D354,455 S *	1/1995	Hosker	D11/132
D393,603 S *	4/1998	Cerisano	D11/133
D405,719 S *	2/1999	Marsh	D11/132

D446,745 S *	8/2001	Richardson	D11/133
D450,623 S *	11/2001	Baldwin	D11/131
D459,566 S *	6/2002	Spencer	D99/17
D493,101 S *	7/2004	Dougherty et al.	D9/722
D565,999 S *	4/2008	Bartlett	D11/132

* cited by examiner

Primary Examiner—Holly H Baynham

Assistant Examiner—Michelle E Wilson

(74) *Attorney, Agent, or Firm*—John L. Rogitz

(57) **CLAIM**

The ornamental design for the ship plaque, as shown and described.

DESCRIPTION

FIG. 1 is a front view of the ship plaque;

FIG. 2 is a top view thereof;

FIG. 3 is a perspective view thereof;


FIG. 4 is a back view thereof;

FIG. 5 is a side edge view thereof;

FIG. 6 is a front view of the ship plaque similar to FIG. 1, but with alternate shading; and,

FIG. 7 is a top view of the ship plaque similar to FIG. 2, but with alternate shading.

1 Claim, 4 Drawing Sheets






FIG. 1

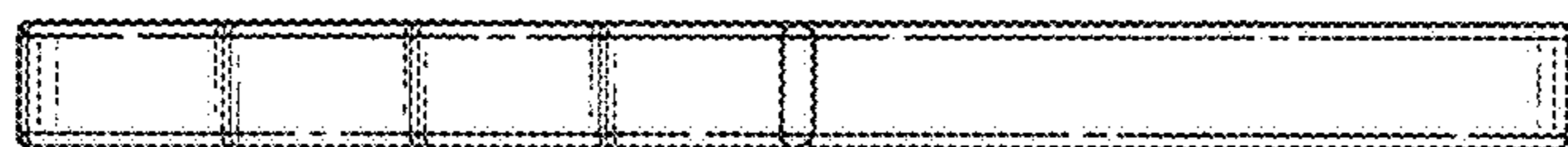


FIG. 2

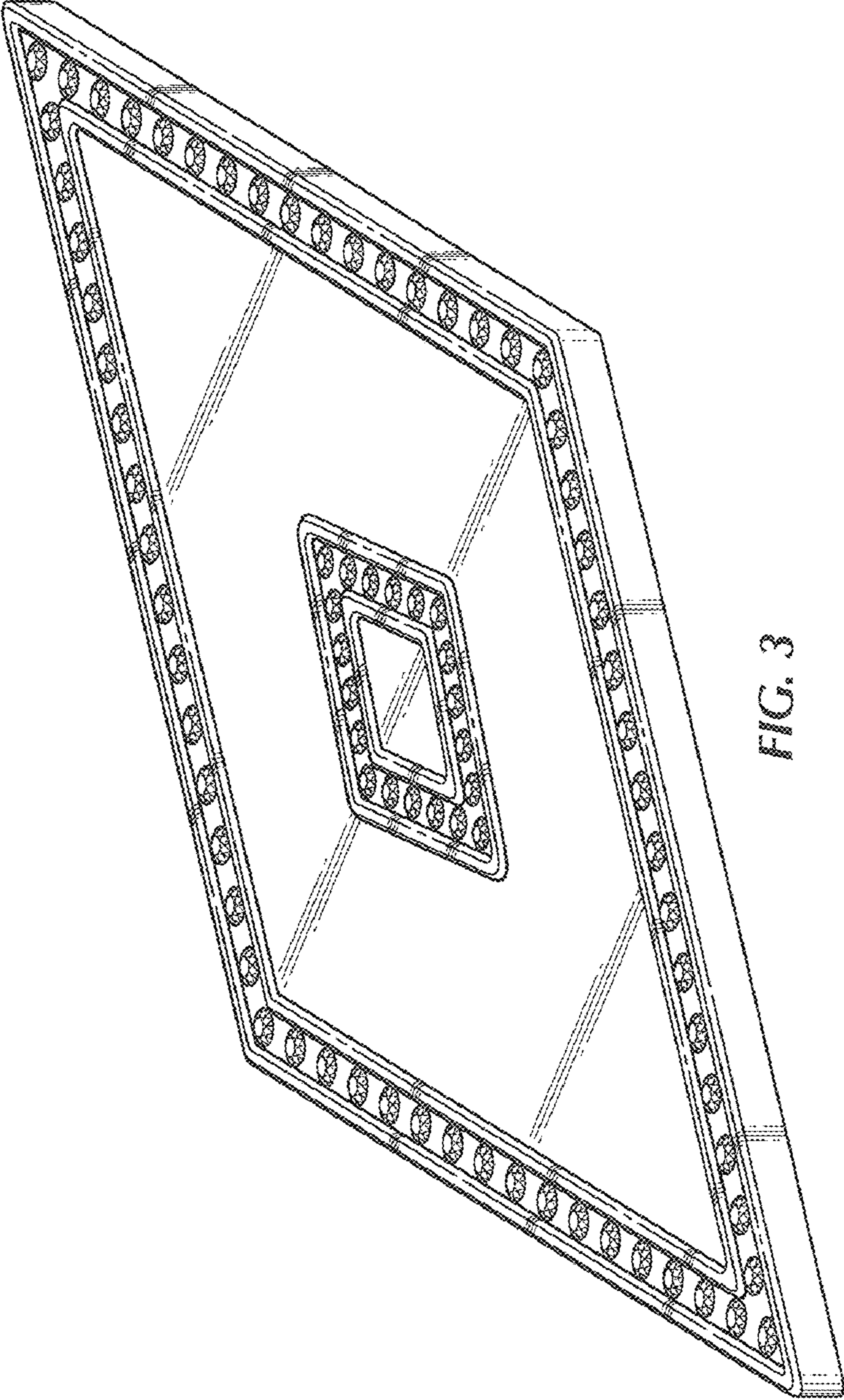


FIG. 3

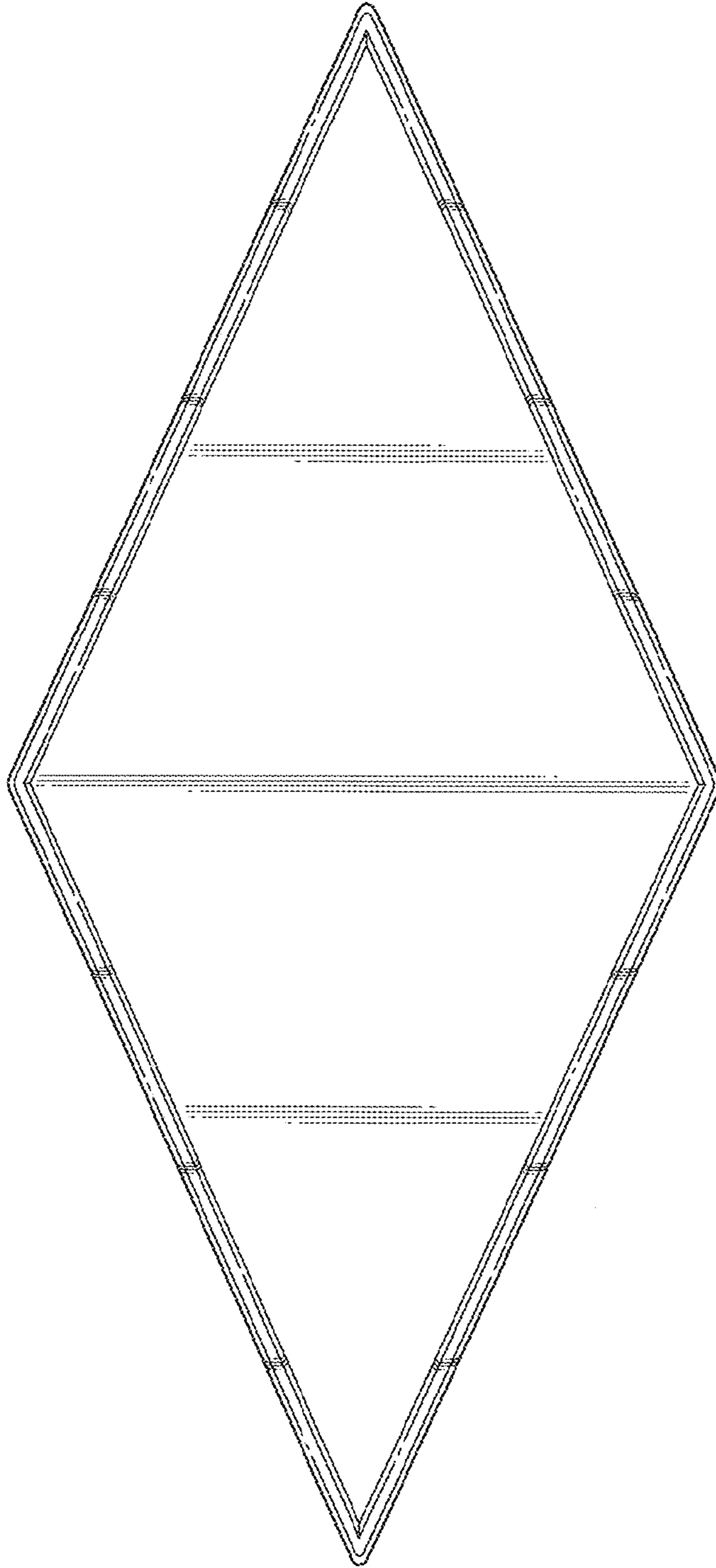


FIG. 4



FIG. 5




FIG. 6



FIG. 7