



US00D611352S

(12) **United States Design Patent**
Bourne

(10) **Patent No.:** **US D611,352 S**
(45) **Date of Patent:** **** Mar. 9, 2010**

(54) **BOTTLE**

(75) Inventor: **Damien Bourne**, Le Havre (FR)

(73) Assignee: **Sidel Participations**, Octeville sur Mer (FR)

(**) Term: **14 Years**

(21) Appl. No.: **29/326,308**

(22) Filed: **Oct. 15, 2008**

(30) **Foreign Application Priority Data**

Apr. 16, 2008 (EM) 000918230-0003

(51) **LOC (9) Cl.** **09-01**

(52) **U.S. Cl.** **D9/529; D9/560; D9/575**

(58) **Field of Classification Search** D9/516,
D9/520, 522, 529, 530, 537-543, 552, 553,
D9/556, 558-560, 565, 566, 569, 571-575,
D9/434, 435, 444, 445, 686, 687, 693, 694;
215/382-384; 220/662, 669, 675

See application file for complete search history.

(56) **References Cited**

U.S. PATENT DOCUMENTS

D88,110 S * 10/1932 Scurlock D9/522
D219,505 S * 12/1970 Wakamatsu D9/572
D274,499 S * 7/1984 Soos D9/575

D361,271 S * 8/1995 Goldstein et al. D9/572
D493,364 S * 7/2004 Papiernik D9/687
D499,341 S * 12/2004 Lovison D9/529
D502,105 S * 2/2005 Schmedes D9/575
D523,344 S * 6/2006 Toth et al. D9/529

* cited by examiner

Primary Examiner—Stella M Reid

Assistant Examiner—Keli L Hill

(74) *Attorney, Agent, or Firm*—McKenna Long & Aldridge LLP

(57) **CLAIM**

The ornamental design for a bottle, as shown and described.

DESCRIPTION

FIG. 1 is a top front right side perspective view of a bottle showing my new design;

FIG. 2 is a bottom front right side perspective view thereof;

FIG. 3 is a left side elevational view thereof;

FIG. 4 is a front elevational view thereof;

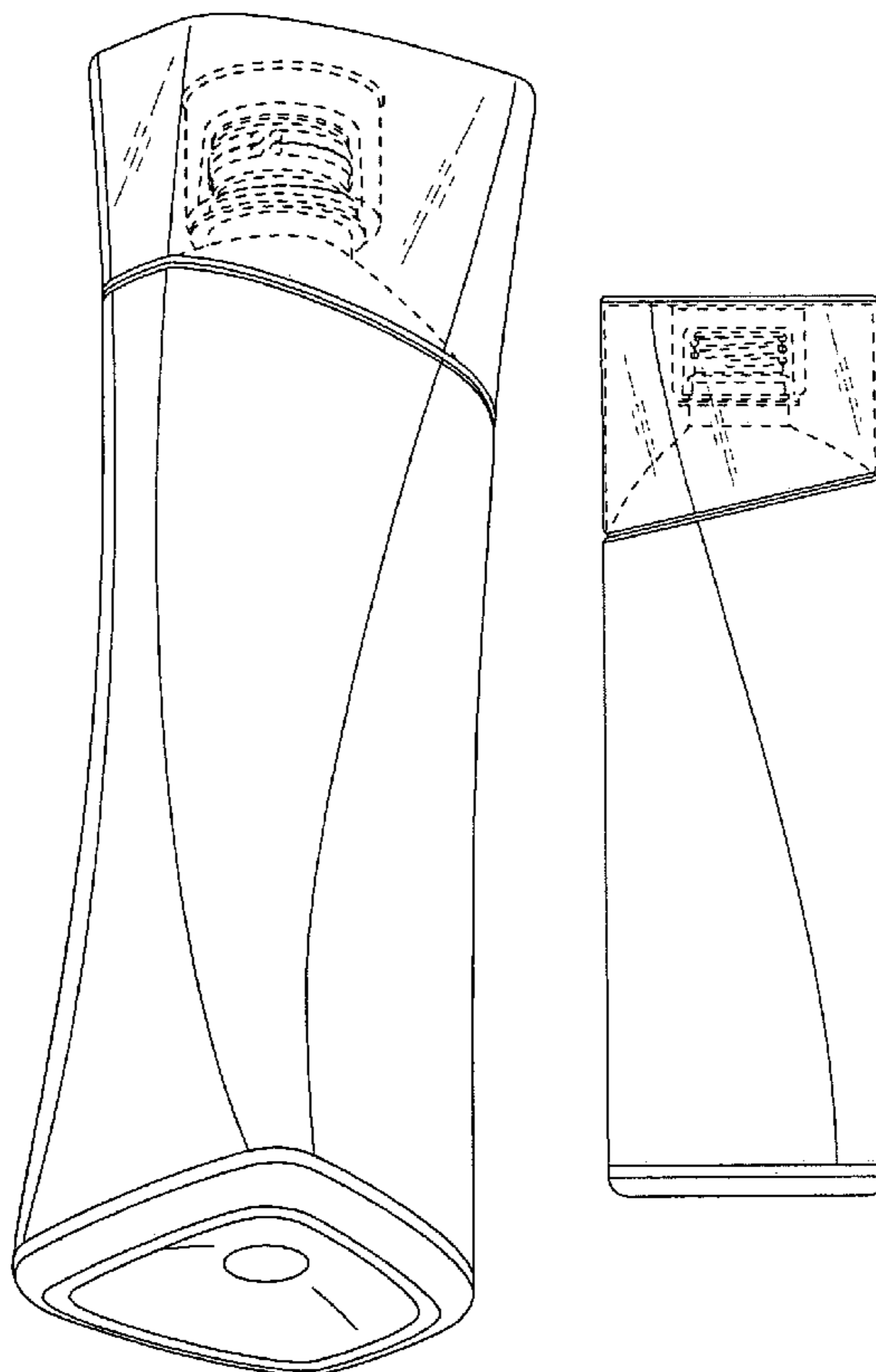
FIG. 5 is a right side elevational view thereof;

FIG. 6 is a top plan view thereof; and,

FIG. 7 is a bottom plan view thereof.

The broken lines represent the portions of the design that form no part of the claim.

1 Claim, 2 Drawing Sheets



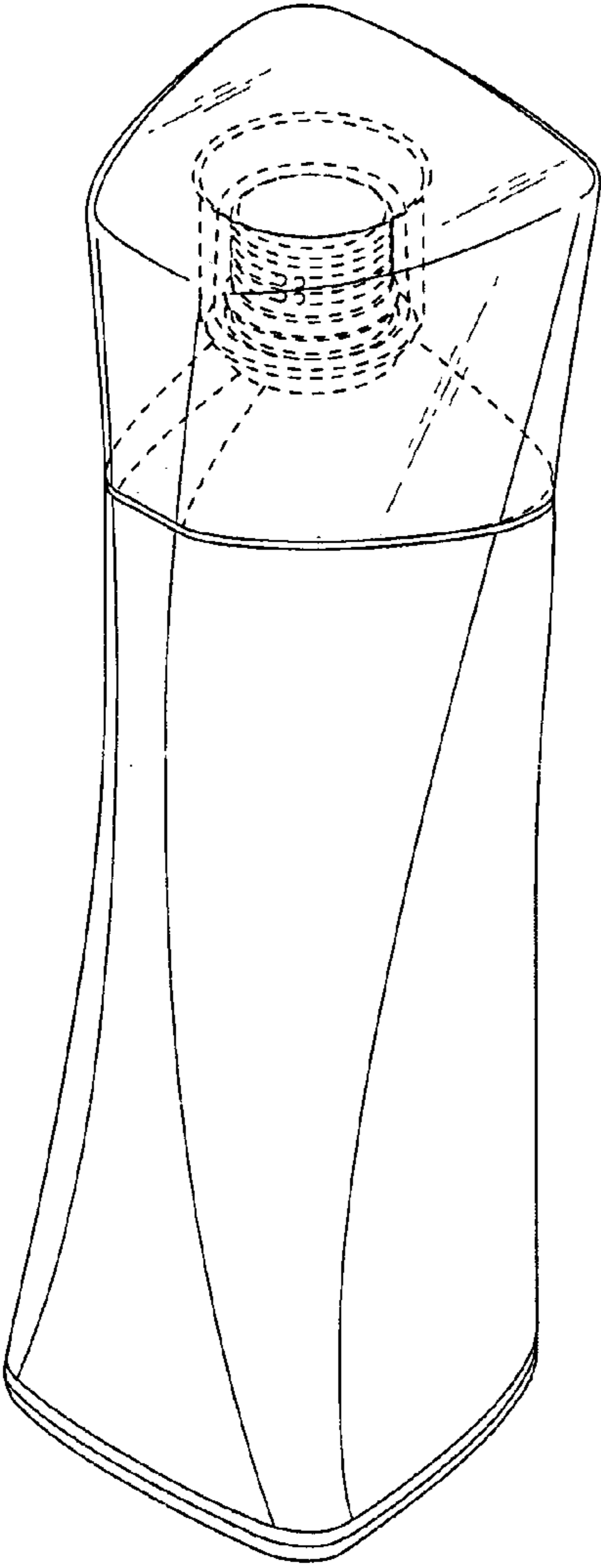


FIG. 1

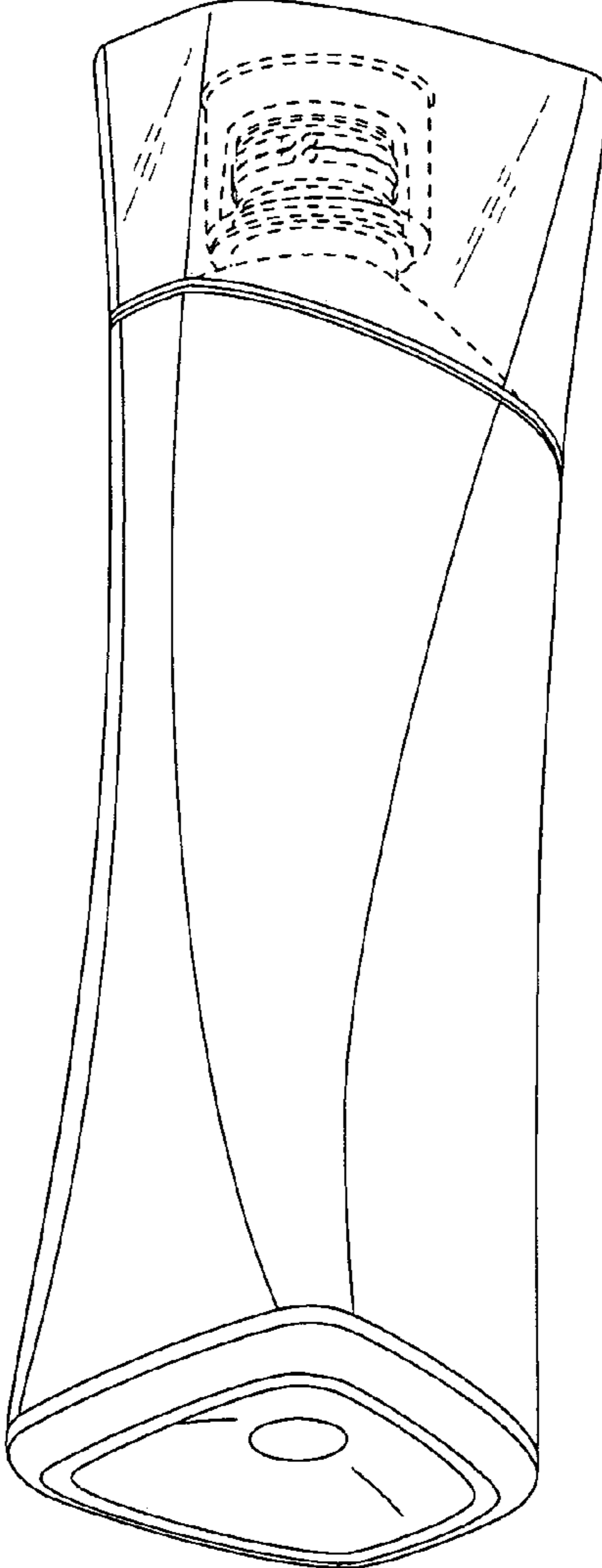


FIG. 2

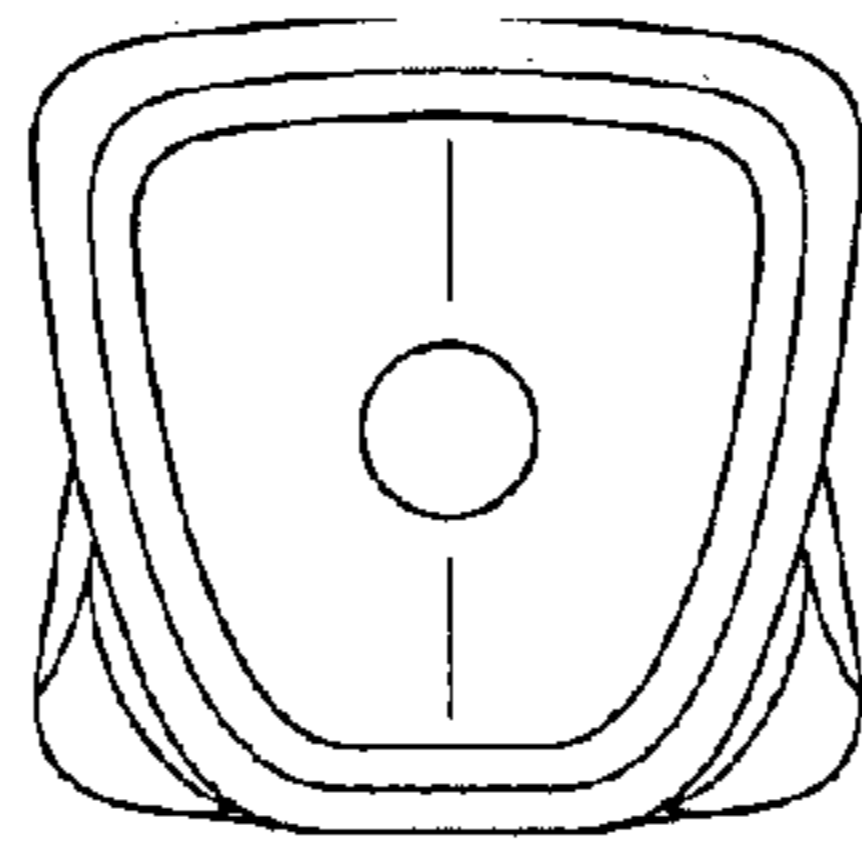


FIG. 7




FIG. 3




FIG. 4

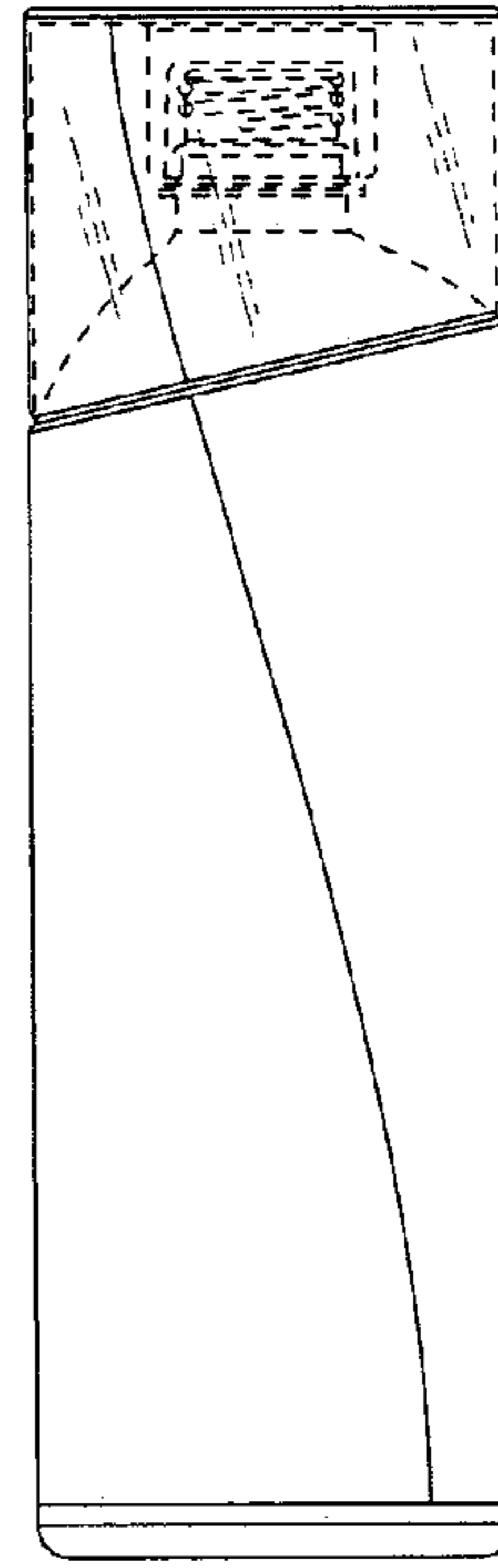


FIG. 5

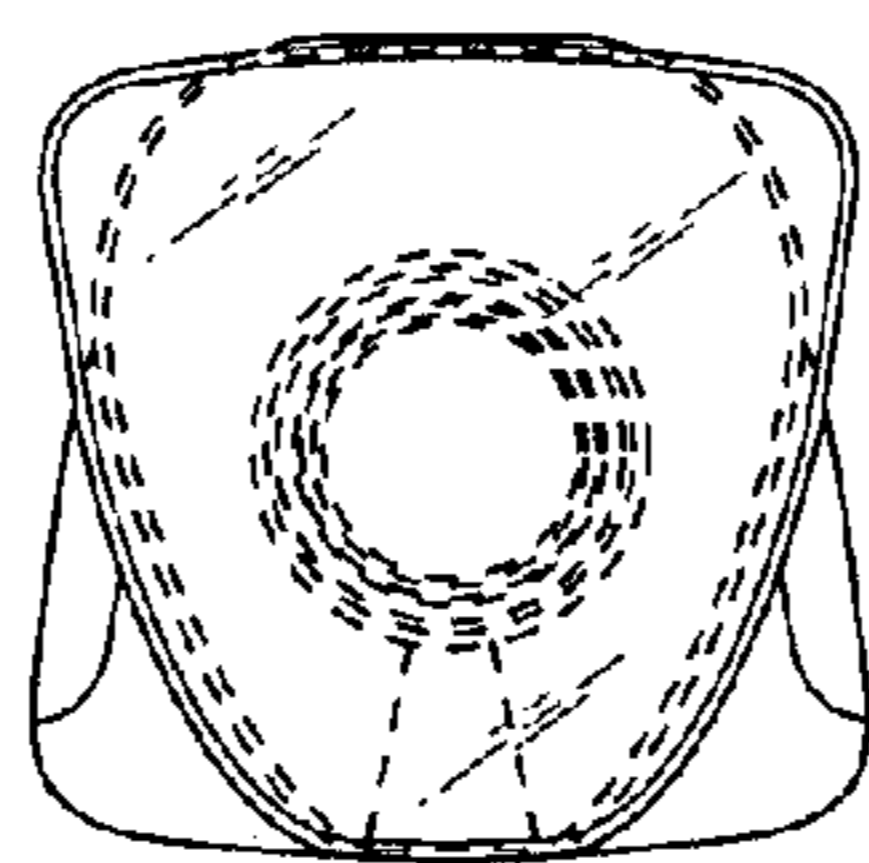


FIG. 6