

US00D607779S

(12) **United States Design Patent**  
**Kulla**

(10) **Patent No.:** **US D607,779 S**  
(45) **Date of Patent:** **\*\* Jan. 12, 2010**

(54) **AUTOMOBILE**

(75) Inventor: **Matthias Kulla**, Leonberg (DE)

(73) Assignee: **Dr. Ing. h.c. F. Porsche AG**, Stuttgart (DE)

(\*\*) Term: **14 Years**

(21) Appl. No.: **29/299,388**

(22) Filed: **Dec. 26, 2007**

(30) **Foreign Application Priority Data**

Jun. 26, 2007 (DE) ..... 4 07 03 363

(51) **LOC (9) Cl.** ..... **12-08**

(52) **U.S. Cl.** ..... **D12/92**

(58) **Field of Classification Search** ..... D12/86,  
D12/90-92; D21/424, 433, 434; 296/181.1,  
296/181.5

See application file for complete search history.

(56) **References Cited**

**U.S. PATENT DOCUMENTS**

D526,599 S \* 8/2006 Moruzzi ..... D12/92

D547,240 S \* 7/2007 Kulla ..... D12/92

D547,698 S \* 7/2007 Kulla ..... D12/92

D549,614 S \* 8/2007 Kulla et al. .... D12/92

D560,557 S \* 1/2008 Kulla et al. .... D12/92

D589,403 S \* 3/2009 Saracoglu ..... D12/92

D590,300 S \* 4/2009 Saracoglu ..... D12/92

D590,301 S \* 4/2009 Saracoglu ..... D12/92

\* cited by examiner

*Primary Examiner*—Melody N Brown

(57) **CLAIM**

The ornamental design for the automobile, as shown and described.

**DESCRIPTION**

FIG. 1 is a front view of the automobile showing my new design;

FIG. 2 is a rear view thereof;

FIG. 3 is a left-side view thereof;

FIG. 4 is a right-side view thereof;

FIG. 5 is a top, plan view thereof;

FIG. 6 is a front/side perspective view thereof; and,

FIG. 7 is a rear/side perspective view thereof.

**1 Claim, 4 Drawing Sheets**





FIG. 1



FIG. 2




FIG. 3




FIG. 4




FIG. 5



FIG. 6




FIG. 7