



US00D604268S

(12) **United States Design Patent**  
**Choe**

(10) **Patent No.:** **US D604,268 S**

(45) **Date of Patent:** **\*\* Nov. 17, 2009**

(54) **STEREO HEADSET**

(76) **Inventor:** **Nina Choe**, 939 W. College St., #209,  
Los Angeles, CA (US) 90012

(\*\*) **Term:** **14 Years**

(21) **Appl. No.:** **29/332,171**

(22) **Filed:** **Feb. 10, 2009**

(51) **LOC (9) Cl.** ..... **14-01**

(52) **U.S. Cl.** ..... **D14/205**

(58) **Field of Classification Search** ..... D14/205,  
D14/206, 223; 181/129, 130; 379/430, 444;  
381/380, 381, 370, 374, 378, 383, 379; 63/1.11;  
2/209; D29/112; D2/865, 895; D28/41,  
D28/43; 132/273, 275; D11/130  
See application file for complete search history.

(56) **References Cited**

**U.S. PATENT DOCUMENTS**

1,528,463	A *	3/1925	Yungk	.....	116/148
2,586,644	A *	2/1952	Gilbert	.....	381/382
3,211,160	A *	10/1965	Miller	.....	132/275
3,441,032	A *	4/1969	Barrett	.....	132/275
D269,611	S *	7/1983	Saito	.....	D14/205
D316,551	S *	4/1991	Ichikawa	.....	D14/205
D318,669	S *	7/1991	Nakayama	.....	D14/205
D337,587	S *	7/1993	Nakayama	.....	D14/205
D357,335	S *	4/1995	Cathcart	.....	D28/41
D399,206	S *	10/1998	Yasutomi et al.	.....	D14/205
D422,693	S *	4/2000	Packard et al.	.....	D24/106
6,056,082	A *	5/2000	Lindgren et al.	.....	181/130
D426,880	S *	6/2000	Leight	.....	D24/106
6,105,714	A *	8/2000	Lindgren	.....	181/135
6,123,168	A *	9/2000	Berg et al.	.....	181/129
6,237,611	B1 *	5/2001	LeCrone et al.	.....	132/275
D471,176	S *	3/2003	Suzuki	.....	D14/205
6,688,316	B1 *	2/2004	Klug	.....	132/286
6,690,808	B2 *	2/2004	Urwyler	.....	381/381
6,721,433	B2 *	4/2004	Sato	.....	381/379

6,741,719	B1 *	5/2004	Orten	.....	381/380
D502,463	S *	3/2005	Bhakta	.....	D14/205
D502,938	S *	3/2005	Shibata et al.	.....	D14/205
D512,982	S *	12/2005	Rodarte	.....	D14/205
D512,983	S *	12/2005	Tachikawa	.....	D14/205
D525,235	S *	7/2006	Koizumi	.....	D14/205
D538,269	S *	3/2007	Tragatschnig	.....	D14/223
D544,464	S *	6/2007	Lee	.....	D14/205
D557,685	S *	12/2007	Lee	.....	D14/205
D579,442	S *	10/2008	Kim et al.	.....	D14/205
D579,606	S *	10/2008	Scholl et al.	.....	D28/41
D587,680	S *	3/2009	Komiyama	.....	D14/205
D588,100	S *	3/2009	Densho et al.	.....	D14/205
D593,538	S *	6/2009	Chon et al.	.....	D14/205

\* cited by examiner

*Primary Examiner*—Paula Greene

(57) **CLAIM**

The ornamental design for a stereo headset, as shown and described.

**DESCRIPTION**

FIG. 1 is a perspective front view of a stereo headset showing my new design;

FIG. 2 is a perspective back view thereof;

FIG. 3 is a front elevational view thereof;

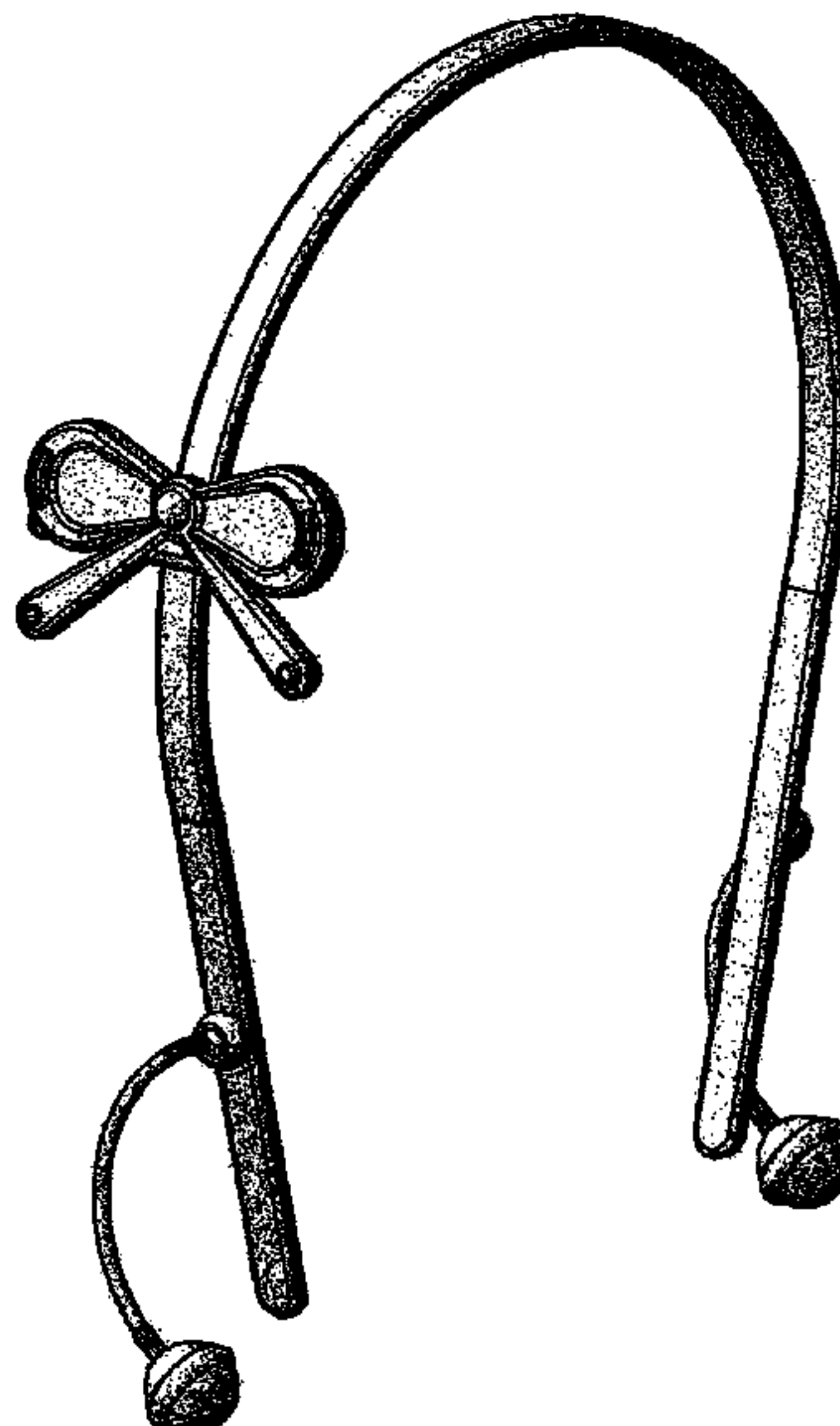
FIG. 4 is a side view of the stereo headset in relation to a human head thereof;

FIG. 5 is a perspective view of adjusted earpieces, rotated forward thereof; and,

FIG. 6 is a perspective view of adjusted earpieces, rotated upwards thereof.

The broken lines showing in FIG. 4 is for illustrative purposes only and forms no part of the claimed design or a specified embodiment thereof.

**1 Claim, 5 Drawing Sheets**



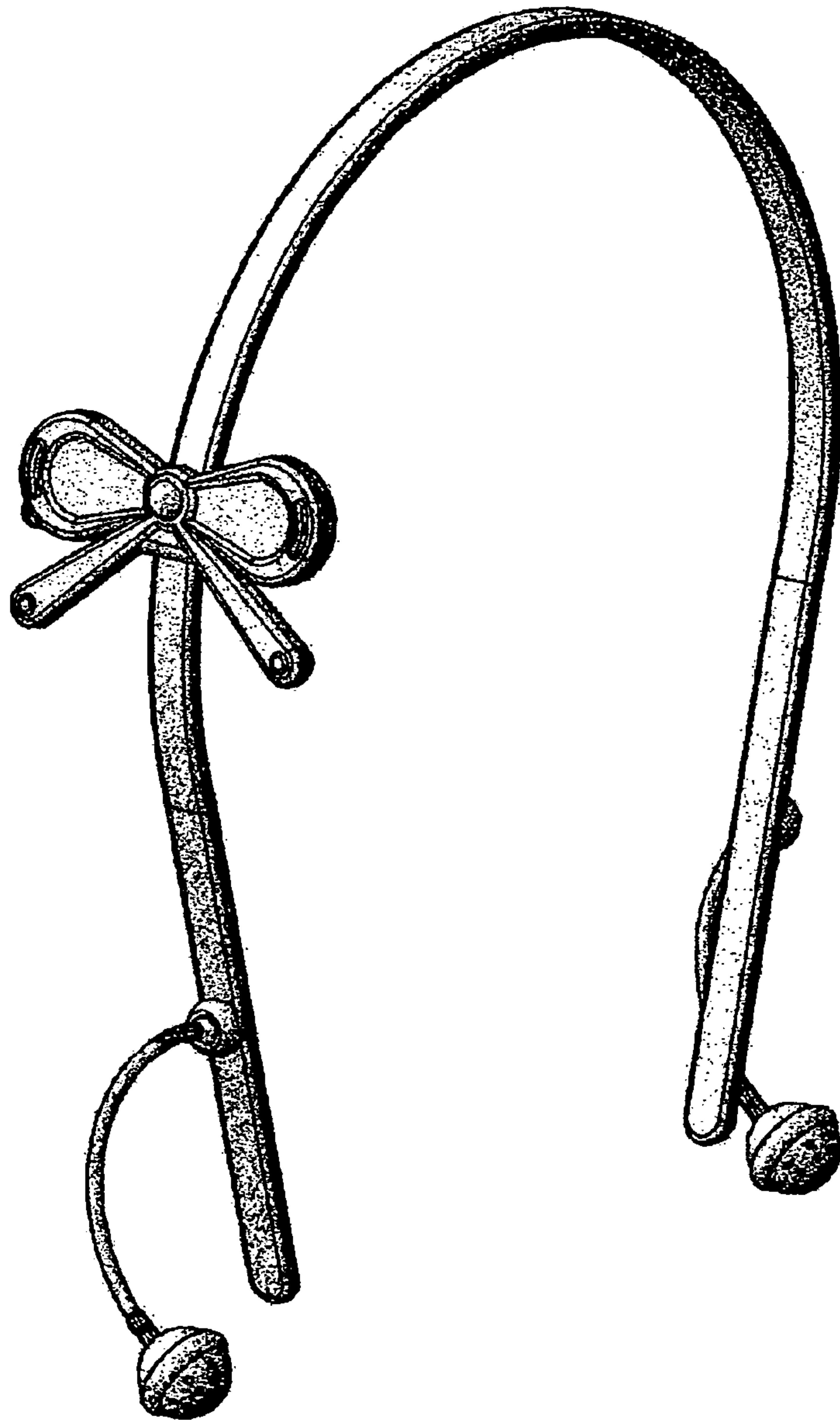


FIG. 1

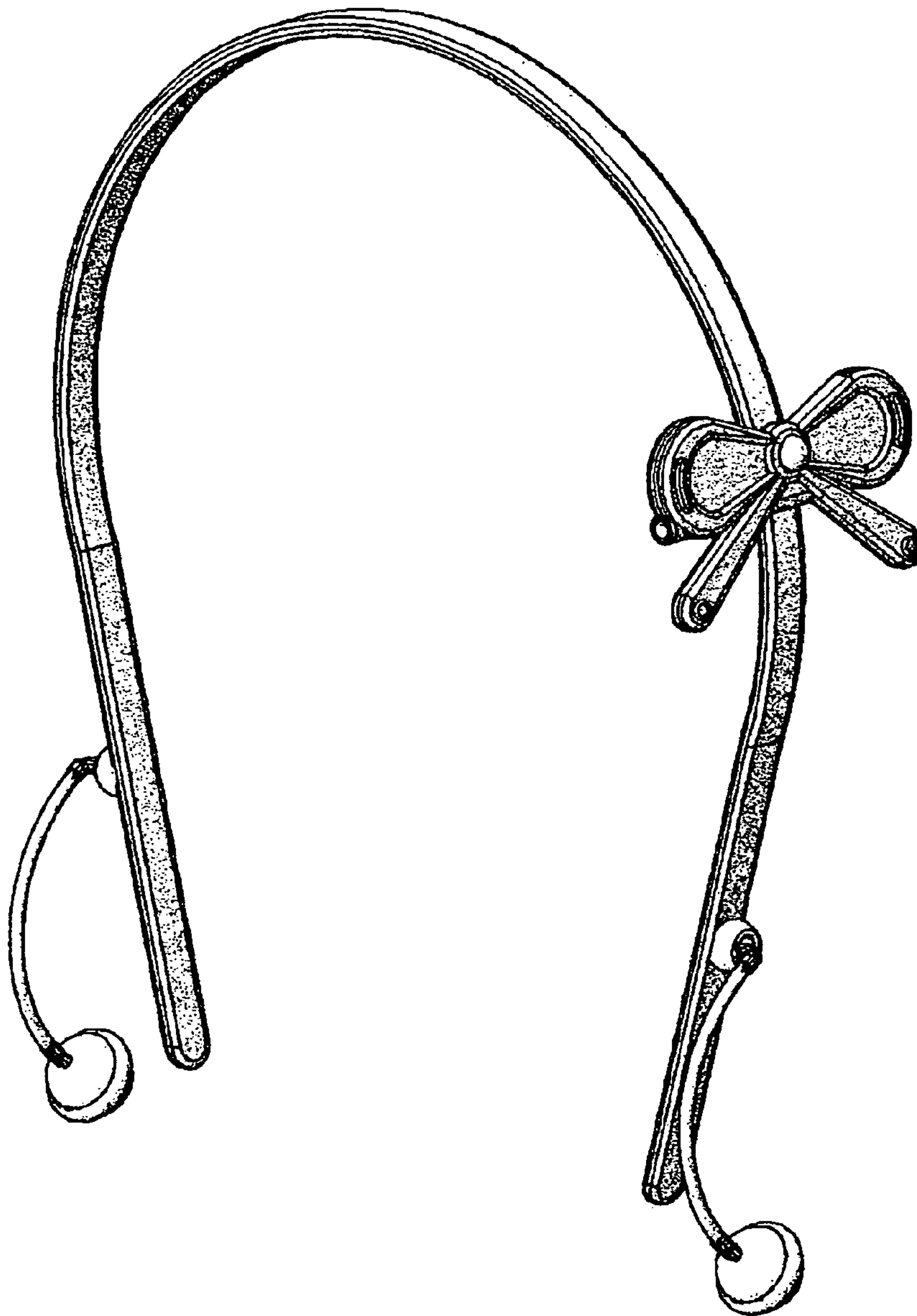


FIG. 2



FIG. 3

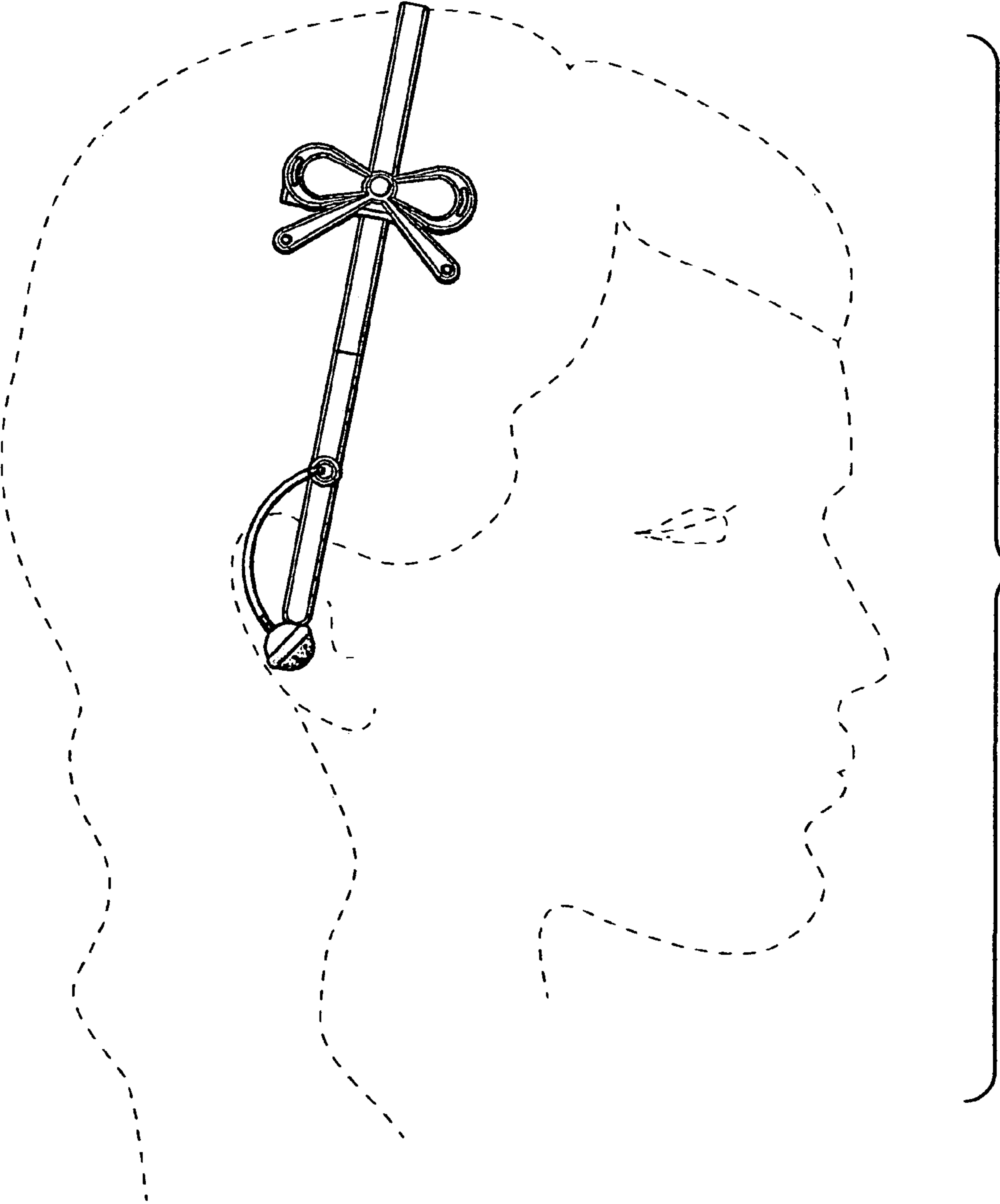


FIG. 4






FIG. 5




FIG. 6