



US00D598345S

(12) **United States Design Patent**
Juraschek

(10) **Patent No.:** **US D598,345 S**

(45) **Date of Patent:** **** Aug. 18, 2009**

(54) **AUTOMOBILE AIR VENT**

(75) Inventor: **Romuald Juraschek**, Calw (DE)

(73) Assignee: **Dr. Ing. h.c. F. Porsche**
Aktiengesellschaft, Weissach (DE)

(**) Term: **14 Years**

(21) Appl. No.: **29/331,129**

(22) Filed: **Jan. 21, 2009**

Related U.S. Application Data

(63) Continuation of application No. 29/281,565, filed on Jun. 26, 2007, now abandoned.

(30) **Foreign Application Priority Data**

Dec. 27, 2006 (DE) 40606484

(51) **LOC (9) Cl.** **12-08**

(52) **U.S. Cl.** **D12/181**

(58) **Field of Classification Search** D12/181,
D12/191, 196, 400, 190, 88; 280/727, 770,
280/848; 296/180.1-180.5, 91; 180/903
See application file for complete search history.

(56) **References Cited**

U.S. PATENT DOCUMENTS

D294,498 S * 3/1988 Sun D14/144

D361,968 S * 9/1995 Oyama D12/163

D417,423 S * 12/1999 Horbury et al. D12/196

D447,451 S * 9/2001 Im D12/163

D452,465 S * 12/2001 Sacco et al. D12/163

D539,195 S * 3/2007 Shimoguchi et al. D12/163

* cited by examiner

Primary Examiner—Caron Veynar

Assistant Examiner—Katrina A Kile

(57) **CLAIM**

The ornamental design for a automobile air vent, as shown and described.

DESCRIPTION

FIG. 1 is a front, perspective view of the automobile air vent, showing my new design;

FIG. 2 is a left-side view thereof;

FIG. 3 is a right-side view thereof;

FIG. 4 is a perspective view thereof;

FIG. 5 is a top, perspective view thereof; and,

FIG. 6 is a bottom, perspective view thereof.

1 Claim, 3 Drawing Sheets






FIG. 1

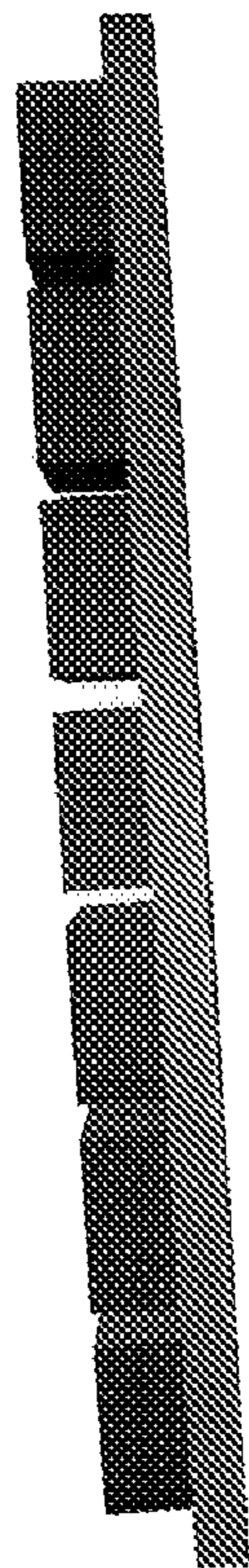


FIG. 2

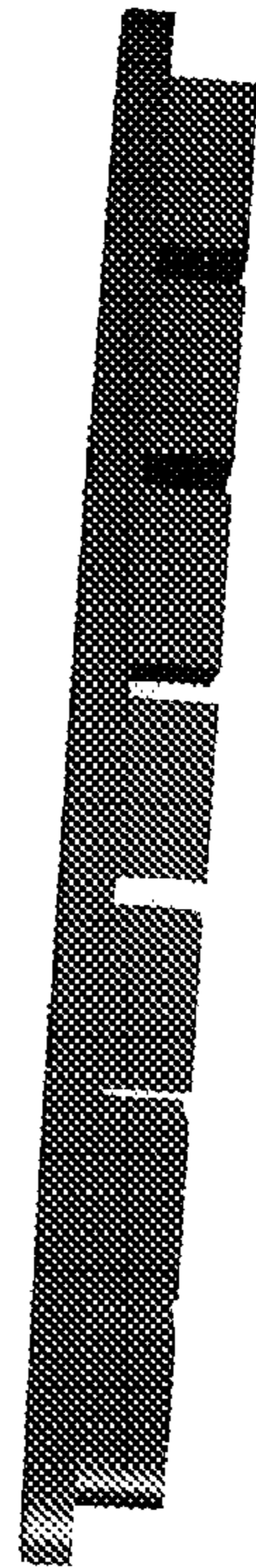


FIG. 3




FIG. 4

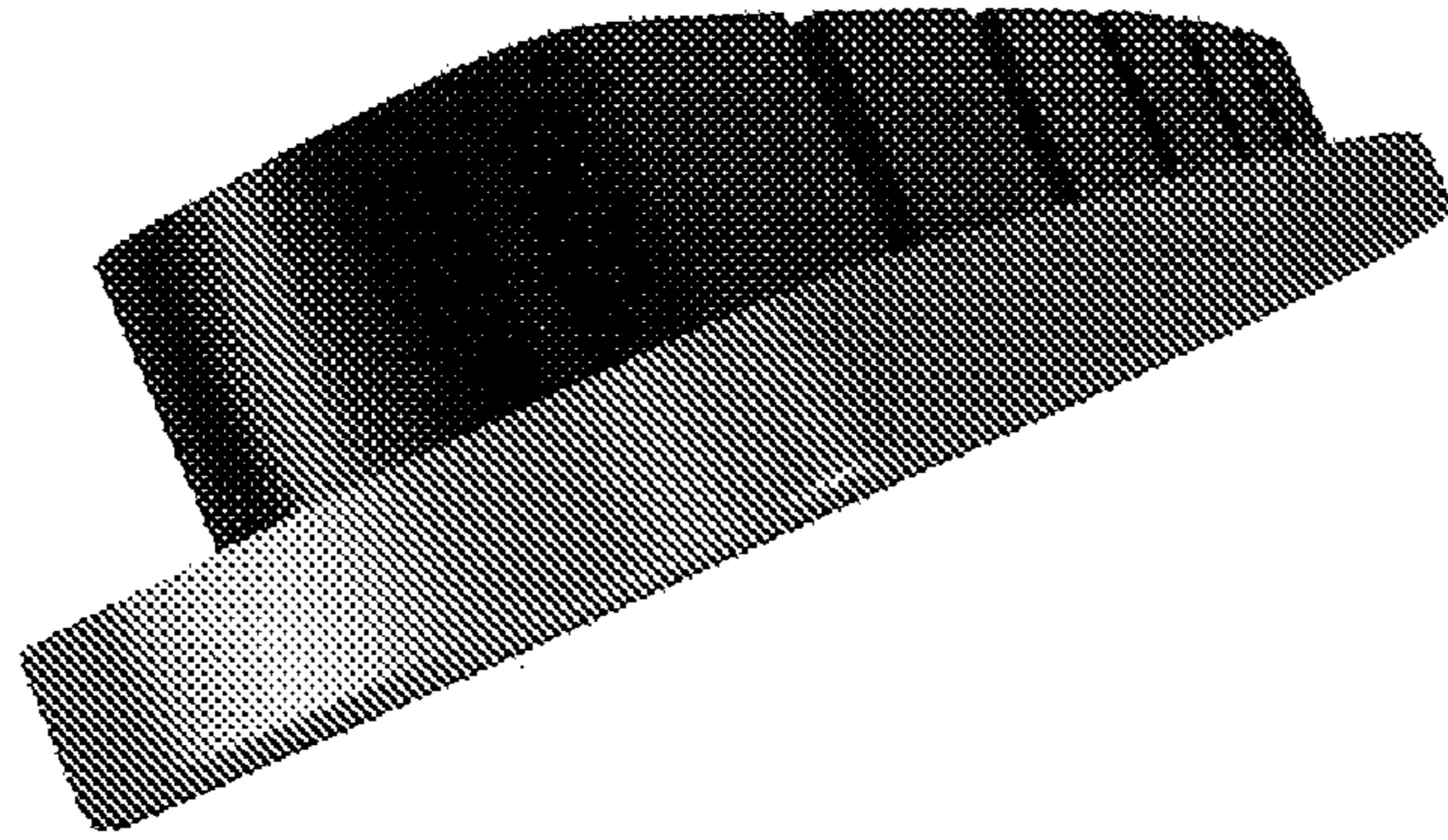


FIG. 5




FIG. 6