

US00D596788S

(12) **United States Design Patent**
Fuente

(10) **Patent No.:** **US D596,788 S**
(45) **Date of Patent:** **** Jul. 21, 2009**

(54) **CIGAR CASE**

(75) Inventor: **Carlos P. Fuente**, Santiago (DO)

(73) Assignee: **Fuente Marketing Ltd.** (VG)

(**) Term: **14 Years**

(21) Appl. No.: **29/318,334**

(22) Filed: **May 18, 2008**

Related U.S. Application Data

(63) Continuation-in-part of application No. 29/318,332, filed on May 18, 2008, which is a continuation-in-part of application No. 29/242,203, filed on Nov. 7, 2005, now Pat. No. Des. 573,303.

(51) **LOC (9) Cl.** **27-06**

(52) **U.S. Cl.** **D27/189**

(58) **Field of Classification Search** D27/185–192, D27/183, 184; 206/236–241, 242–276, 831
See application file for complete search history.

(56) **References Cited**

U.S. PATENT DOCUMENTS

175,171 A 3/1876 Rumpp

(Continued)

FOREIGN PATENT DOCUMENTS

FR 2488492 * 2/1982

OTHER PUBLICATIONS

www.NeptuneCigar.com, Three Robusto Black Leather Pouch, Aug. 19, 2004, Wayback Machine Web Site, <http://web.archive.org>.

(Continued)

Primary Examiner—Jennifer Rivard

(74) *Attorney, Agent, or Firm*—Finnegan, Henderson, Farabow, Garrett & Dunner LLP

(57) **CLAIM**

The ornamental design for a cigar case, as shown and described.

DESCRIPTION

FIG. 1 is a three-dimensional view of the claimed design illustrating an inner casing inserted into an outer casing.

FIG. 2 is a top-side view of the claimed design illustrating an outer casing either with or without an inserted inner casing.

FIG. 3 is a bottom-side view of the claimed design illustrating an inner casing inserted into an outer casing.

FIG. 4 is a left-side view of claimed design illustrating an inner casing inserted into an outer casing.

FIG. 5 is a right-side view of the claimed design illustrating an inner casing inserted into an outer casing.

FIG. 6 is a front-plan view of the claimed design illustrating an inner casing inserted into an outer casing.

FIG. 7 is a back-plan view of the claimed design illustrating an inner casing inserted into an outer casing.

FIG. 8 is a three-dimensional view of the claimed design illustrating an outer casing.

FIG. 9 is a bottom-side view of the claimed design illustrating an outer casing.

FIG. 10 is a top-side view of the claimed design illustrating an outer casing.

FIG. 11 is a left-side view the claimed design illustrating an outer casing, the right-side view being a mirror image thereof.

FIG. 12 is front-plan view the claimed design illustrating an outer casing, the back-plan view being a mirror image thereof.

FIG. 13 is a three-dimensional view of the claimed design illustrating an inner casing.

FIG. 14 is a bottom-side view of the claimed design illustrating an inner casing.

FIG. 15 is a top-side view of the claimed design illustrating an inner casing.

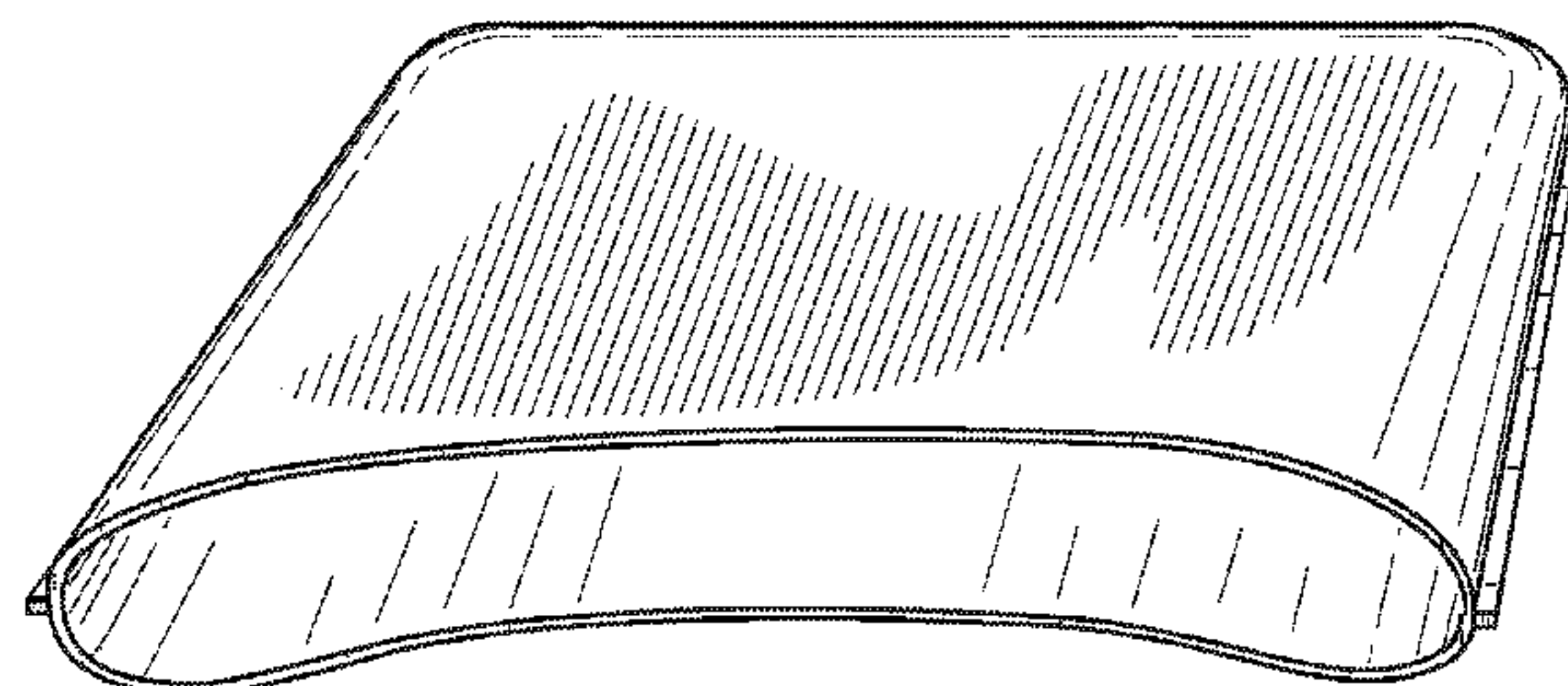
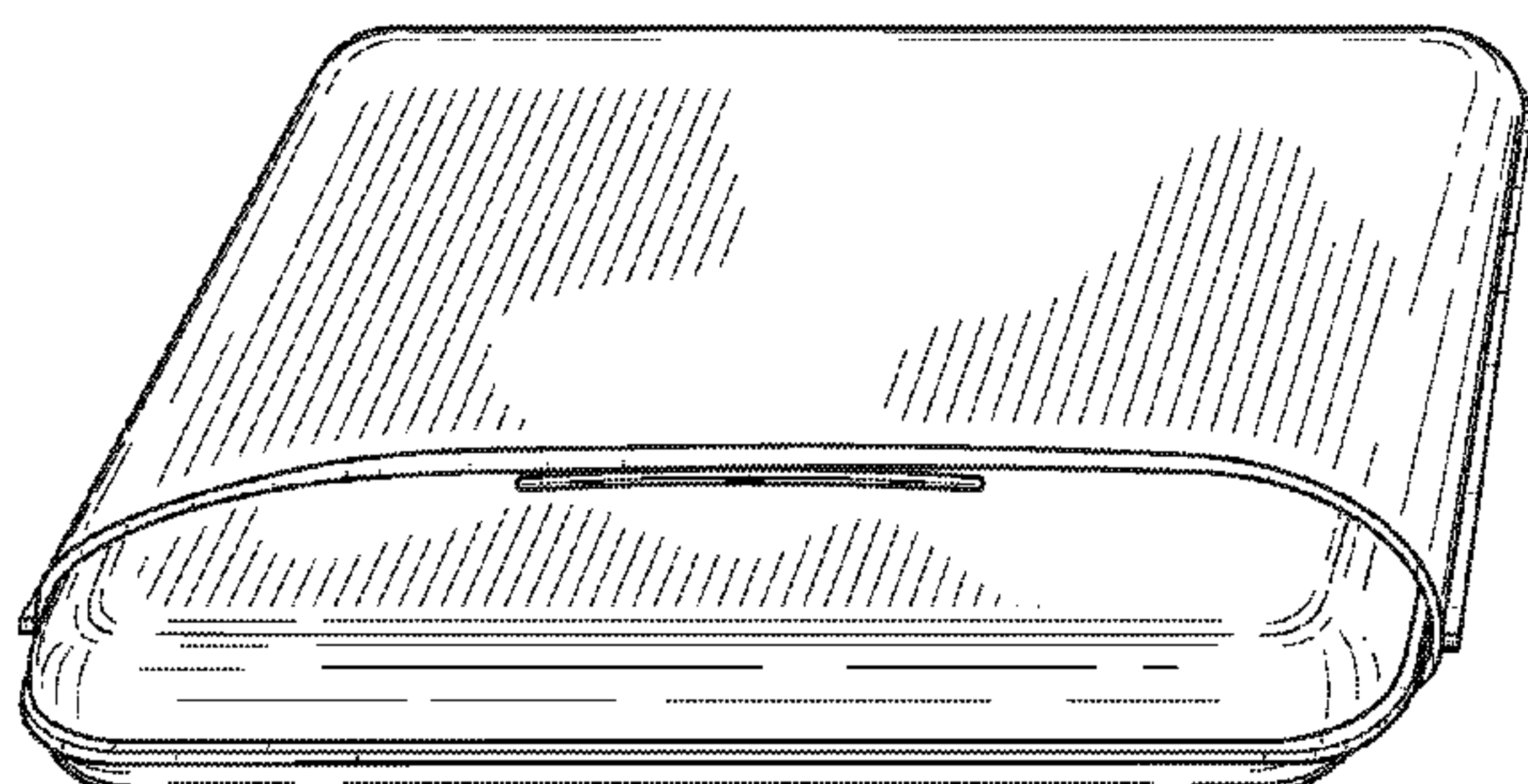
FIG. 16 a left-side view the claimed design illustrating an inner casing, the right-side view being a mirror image thereof.

FIG. 17 is a front-plan view of the claimed design illustrating an inner casing; and,

FIG. 18 is a back-plan view of the claimed design illustrating an inner casing.

The outer and inner casings are disclosed separately for convenience of illustration.

1 Claim, 13 Drawing Sheets



US D596,788 S

Page 2

U.S. PATENT DOCUMENTS

489,426 A 1/1893 Wientge
D23,579 S 8/1894 Walters
D28,176 S 1/1898 Epstein
D147,120 S 7/1947 Dietrich
D268,785 S 4/1983 Sommers
4,465,184 A 8/1984 Bruce
D279,508 S 7/1985 Bauer et al.
D383,495 S * 9/1997 Mollet D19/85
D408,942 S 4/1999 Fanning et al.
D426,018 S 5/2000 White et al.
6,298,857 B1 10/2001 Schmidt

D573,303 S 7/2008 Fuente

OTHER PUBLICATIONS

www.milantobacco.com, Handcrafted Leather 3-finger Cigar Case, Oct. 15, 2004, Wayback Machine Web Site, <http://web.archive.org>.

Office Action dated Aug. 16, 2007, in related U.S. Appl. No. 29/242,203.

U.S. Appl. No. 29/318,332, filed May 18, 2008.

U.S. Appl. No. 29/318,333, filed May 18, 2008.

* cited by examiner

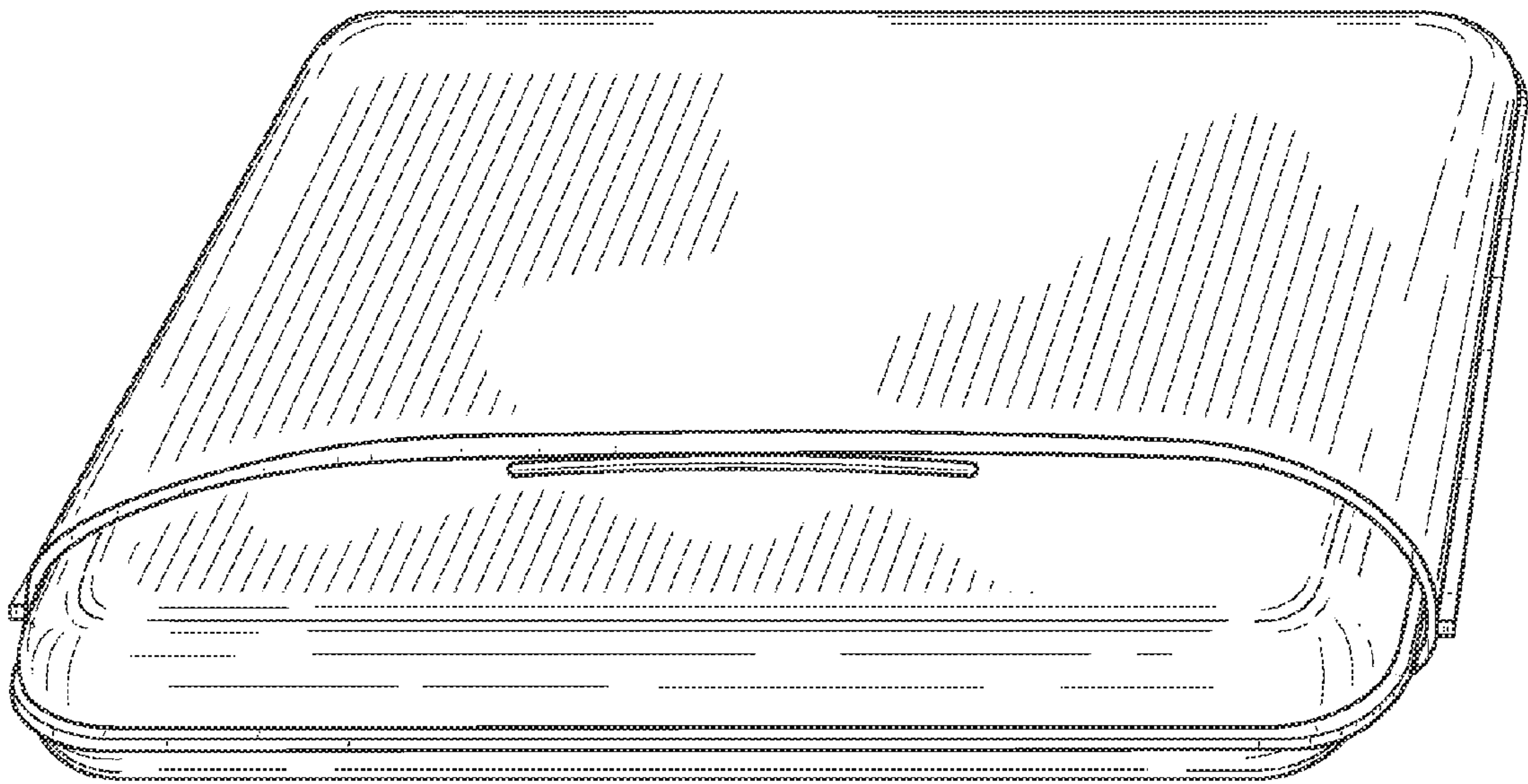


FIG. 1




FIG. 2




FIG. 3




FIG. 4




FIG. 5

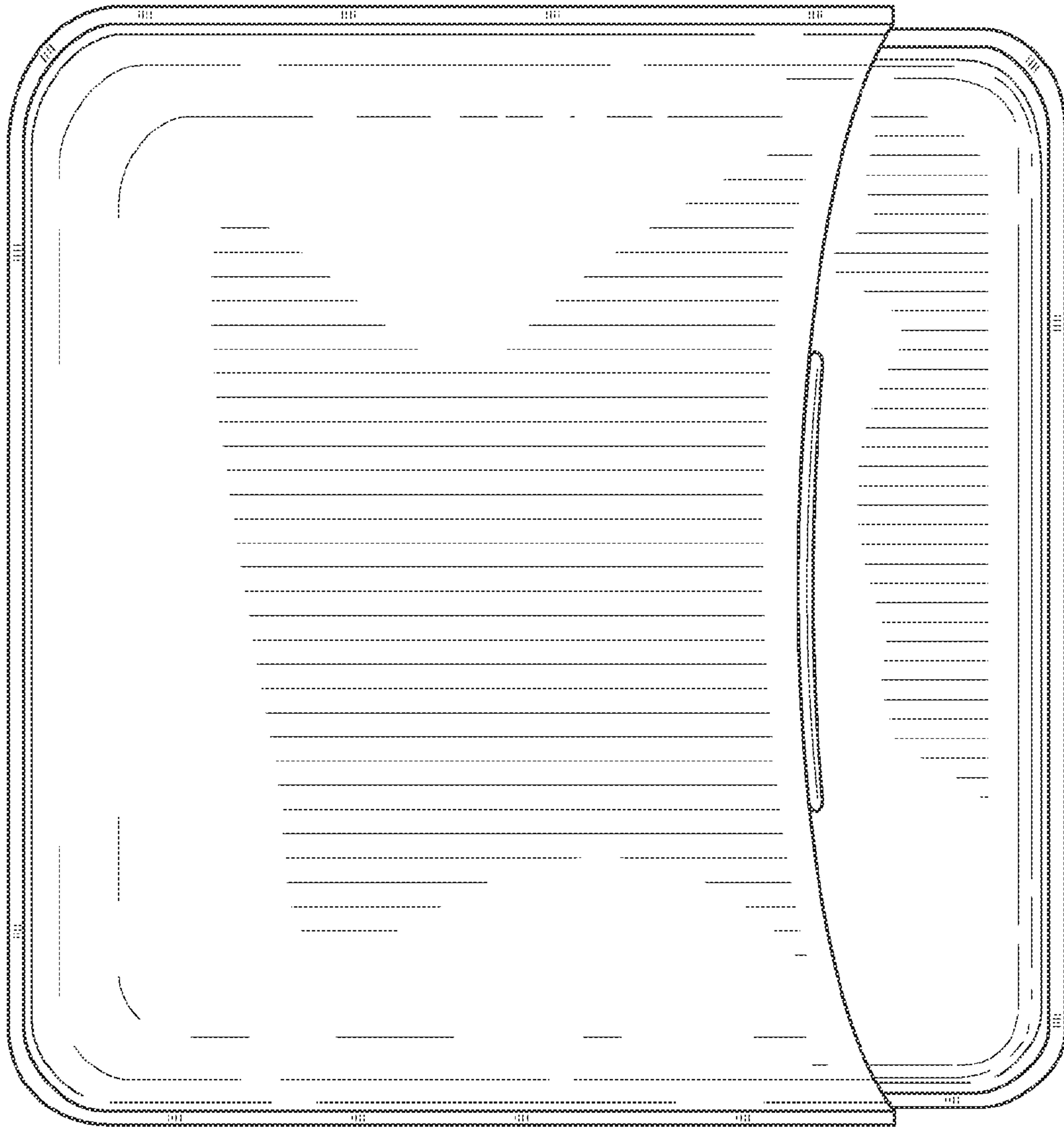


FIG. 6

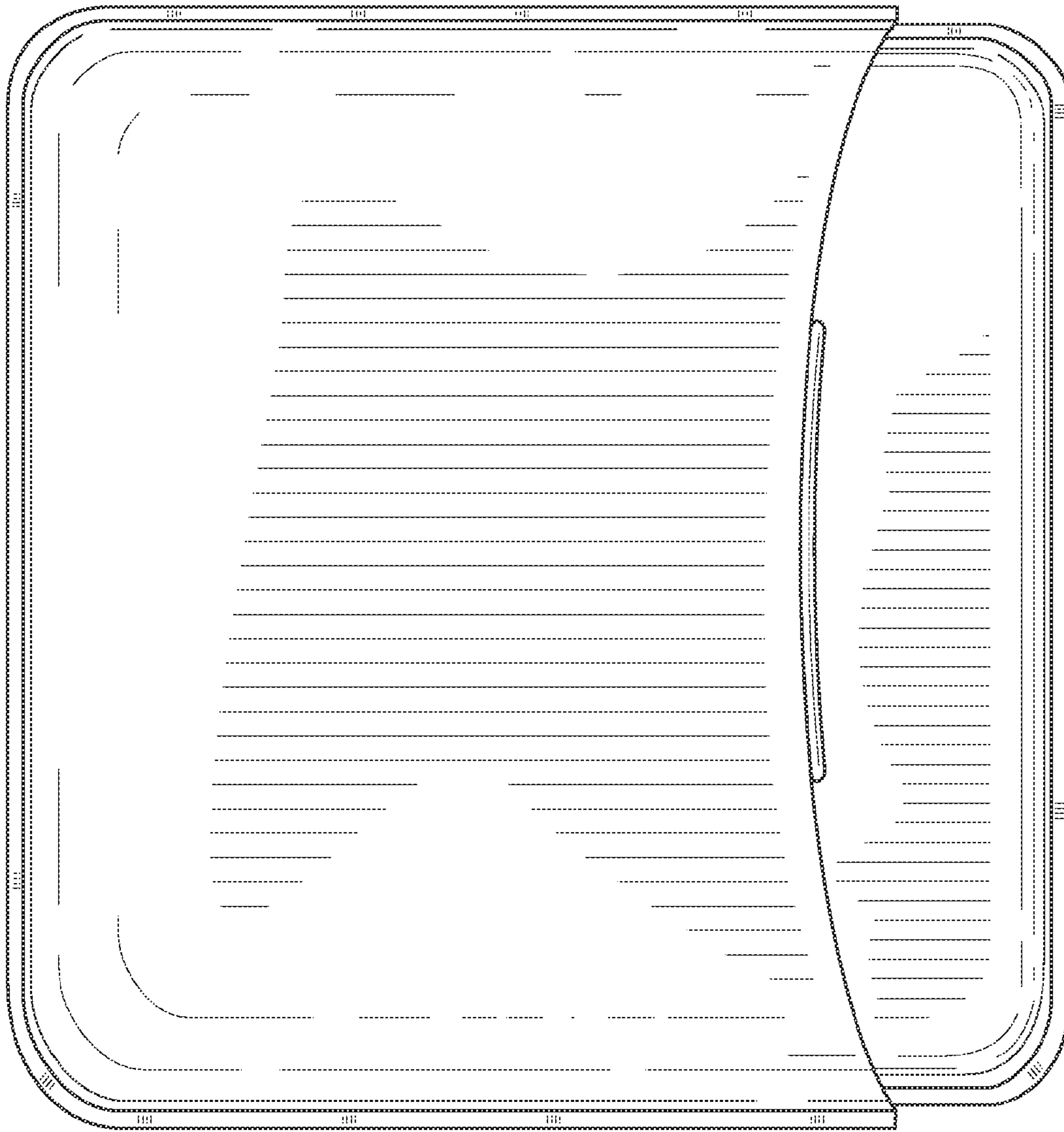


FIG. 7

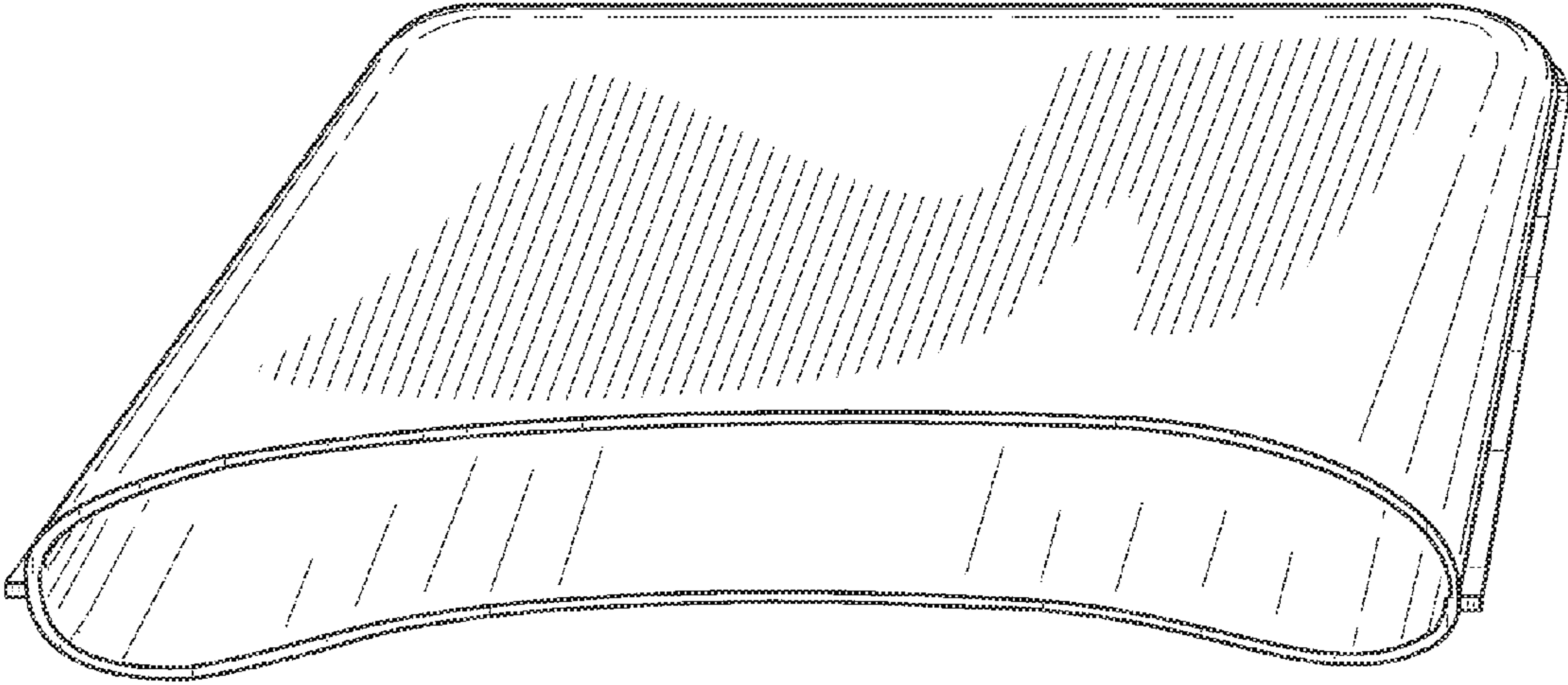


FIG. 8




FIG. 9




FIG. 10




FIG. 11




FIG. 12

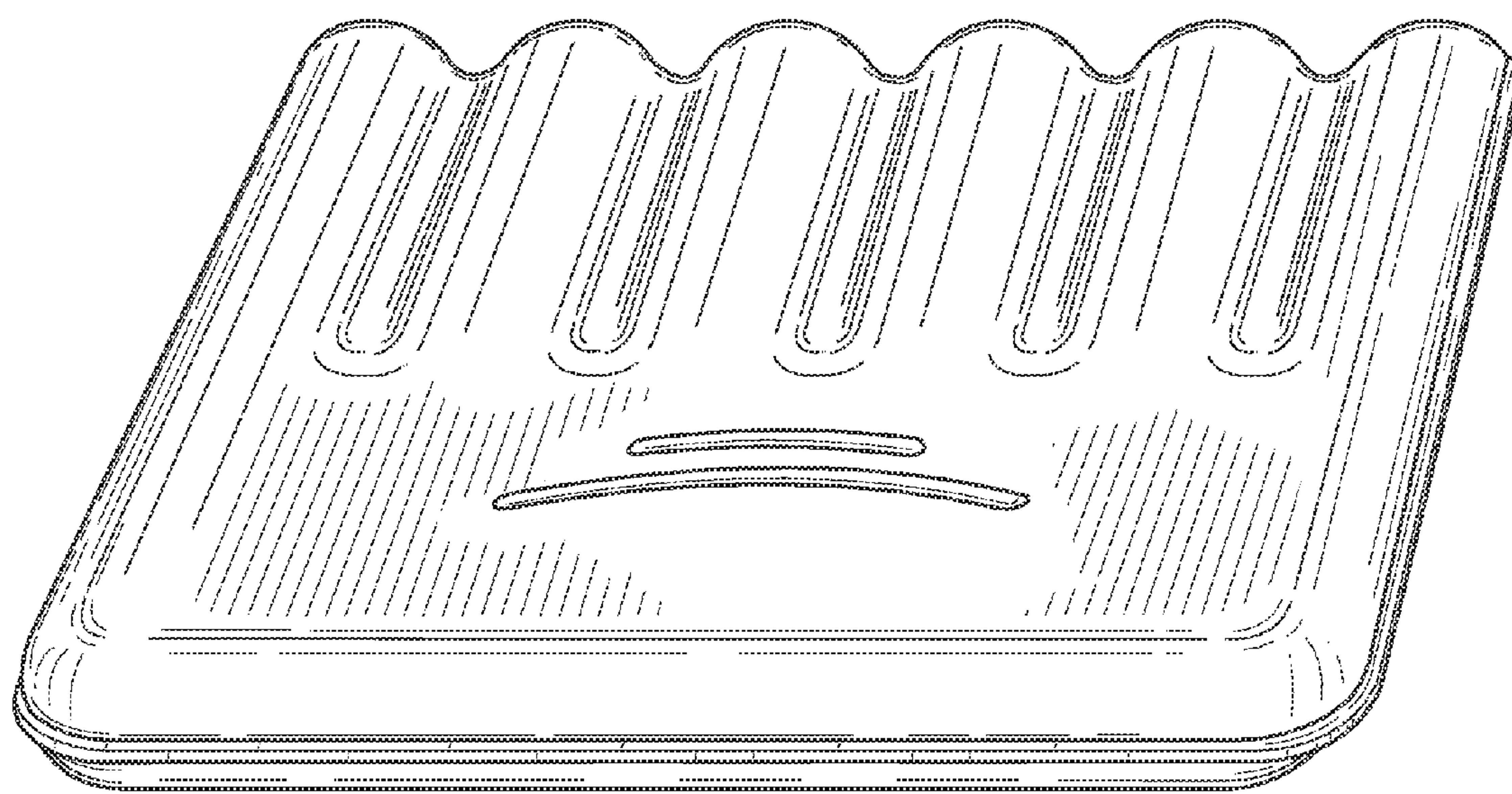


FIG. 13




FIG. 14

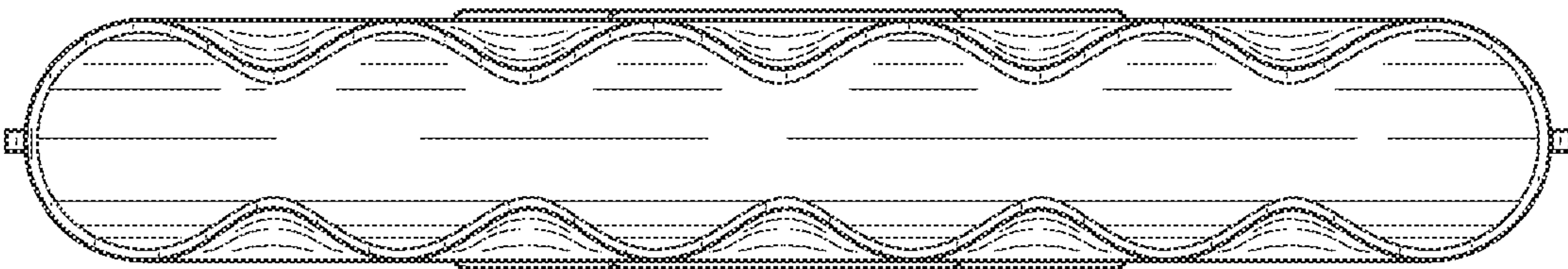


FIG. 15

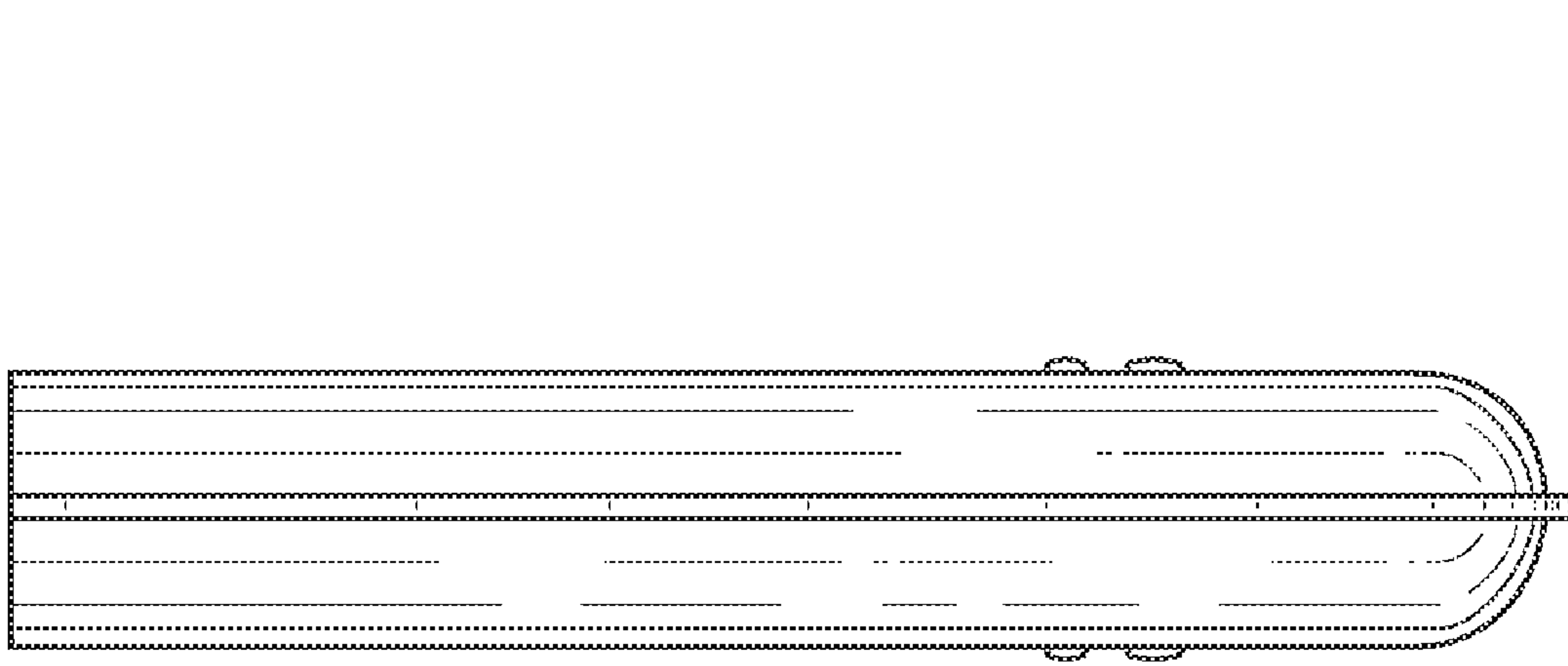


FIG. 16

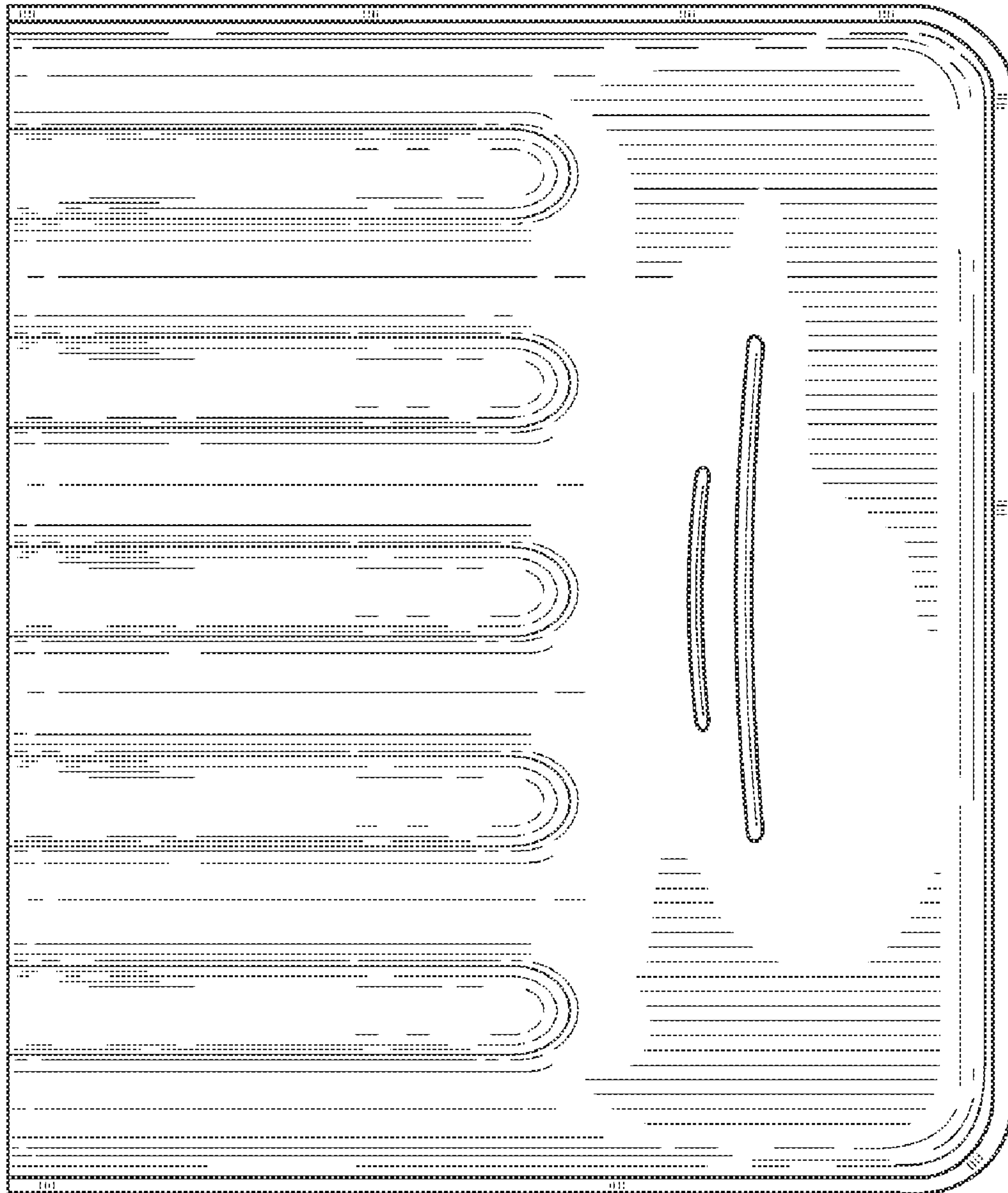


FIG. 17

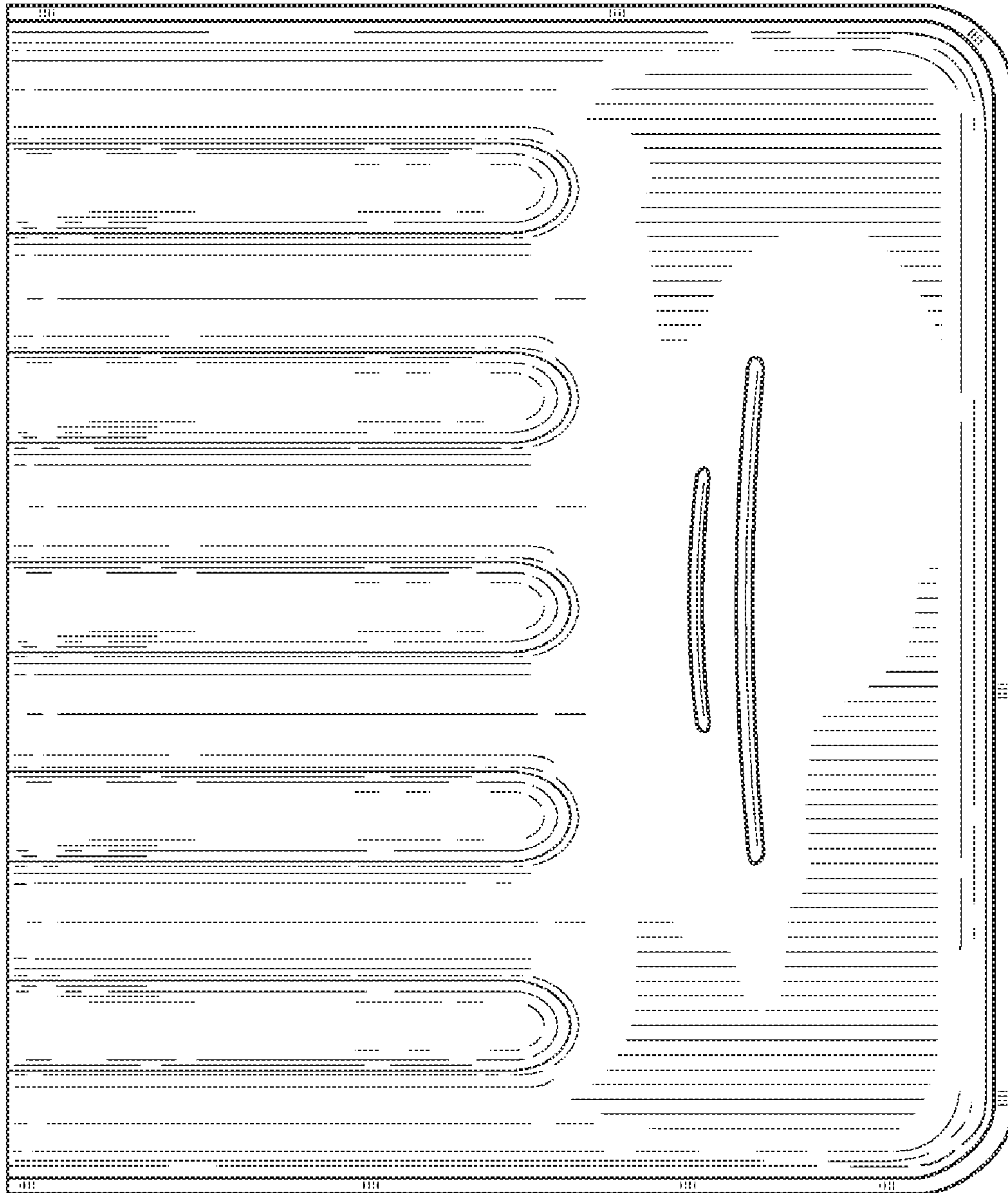


FIG. 18

UNITED STATES PATENT AND TRADEMARK OFFICE
CERTIFICATE OF CORRECTION

PATENT NO. : Des. 596,788 S
APPLICATION NO. : 29/318334
DATED : July 21, 2009
INVENTOR(S) : Carlos P. Fuente

Page 1 of 1

It is certified that error appears in the above-identified patent and that said Letters Patent is hereby corrected as shown below:

Title page, Item 57, Fig. 11, line 1, insert "of" after -- view --.

Title page, Item 57, Fig. 12, line 1, insert "a" before -- front --.


Title page, Item 57, Fig. 12, line 1, insert "of" after -- view --.

Title page, Item 57, Fig. 16, line 1, insert "is" after -- 16 --.

Title page, Item 57, Fig. 16, line 1, insert "of" after -- view --.

Signed and Sealed this

First Day of September, 2009



David J. Kappos
Director of the United States Patent and Trademark Office