



US00D592246S

(12) **United States Design Patent**
Takanashi

(10) **Patent No.:** **US D592,246 S**

(45) **Date of Patent:** **** May 12, 2009**

- (54) **PEN**
- (75) Inventor: **Kazuhiko Takanashi**, Tokyo (JP)
- (73) Assignee: **Mitsubishi Pencil Co., Ltd.**, Tokyo (JP)
- (**) Term: **14 Years**
- (21) Appl. No.: **29/300,426**
- (22) Filed: **Mar. 26, 2008**
- (30) **Foreign Application Priority Data**
Sep. 28, 2007 (JP) 2007-026489

- (51) **LOC (9) Cl.** **19-06**
- (52) **U.S. Cl.** **D19/48**
- (58) **Field of Classification Search** D14/411,
D14/431; D19/35, 36, 41, 42, 44, 45, 46,
D19/43, 47, 48, 49, 50, 51, 54, 55, 56, 57;
24/11 F, 11 P, 11 R; 401/6, 52, 99, 100,
401/104, 105, 106, 107, 108, 109, 192, 195,
401/243, 244, 245, 246, 247; 708/107
See application file for complete search history.

(56) **References Cited**

U.S. PATENT DOCUMENTS

D115,288 S *	6/1939	Fish	D19/48
D146,214 S *	1/1947	Florman	D19/48
D179,615 S *	1/1957	Spatz	D28/4
D194,295 S *	12/1962	Lovejoy	D19/48
D241,434 S *	9/1976	Shank	D19/49
D294,599 S *	3/1988	Funahashi et al.	D19/48
D324,070 S *	2/1992	Suzuki	D19/51
D351,416 S *	10/1994	Oka et al.	D19/48
D411,858 S *	7/1999	Katami	D19/51
D412,718 S *	8/1999	Waldinger	D19/48
D438,566 S	3/2001	Nagel		
D474,241 S	5/2003	Hasegawa		
D482,067 S *	11/2003	Yang	D19/50
D489,091 S	4/2004	Koch		
D495,001 S	8/2004	Anand		
D497,181 S *	10/2004	Yoo	D19/43
D497,643 S *	10/2004	Nishida	D19/51
D502,503 S *	3/2005	Kimura	D19/36
D509,536 S *	9/2005	Nishida	D19/43
D534,212 S *	12/2006	Chan	D19/46
D534,958 S *	1/2007	Nishida	D19/51

D546,880 S	7/2007	Slemp		
D558,269 S *	12/2007	Takanashi	D19/49
D566,176 S *	4/2008	Rolion et al.	D19/46
D576,678 S *	9/2008	Nakazawa	D19/57
2008/0003050 A1 *	1/2008	Lee	401/192

FOREIGN PATENT DOCUMENTS

HK	0601816.8	*	7/2006
HK	0800328.3	*	1/2008
HK	0800327.1	*	4/2008
JP	D1205831 S		5/2004
JP	D1287879 S		12/2006
JP	D1289232 S		12/2006
TW	D504304 S		9/2002
TW	D531330 S		5/2003
TW	D112968 S		9/2006

OTHER PUBLICATIONS

Notice of Allowance issued on Dec. 10, 2008, in corresponding Taiwanese Design application no. 97301771, with English translation, four pages.

* cited by examiner

Primary Examiner—Elizabeth A Albert
Assistant Examiner—Karen E Eldridge Powers
(74) *Attorney, Agent, or Firm*—Foley & Lardner LLP

(57) **CLAIM**

The ornamental design for a pen, as shown and described.

DESCRIPTION

FIG. 1 is a front perspective view of a pen showing my new design;
FIG. 2 is a rear perspective view thereof;
FIG. 3 is a front elevational view thereof;
FIG. 4 is a rear elevational view thereof;
FIG. 5 is a right side view thereof;
FIG. 6 is a left side view thereof;
FIG. 7 is a top plan view thereof; and,
FIG. 8 is a bottom plan view thereof.

1 Claim, 2 Drawing Sheets

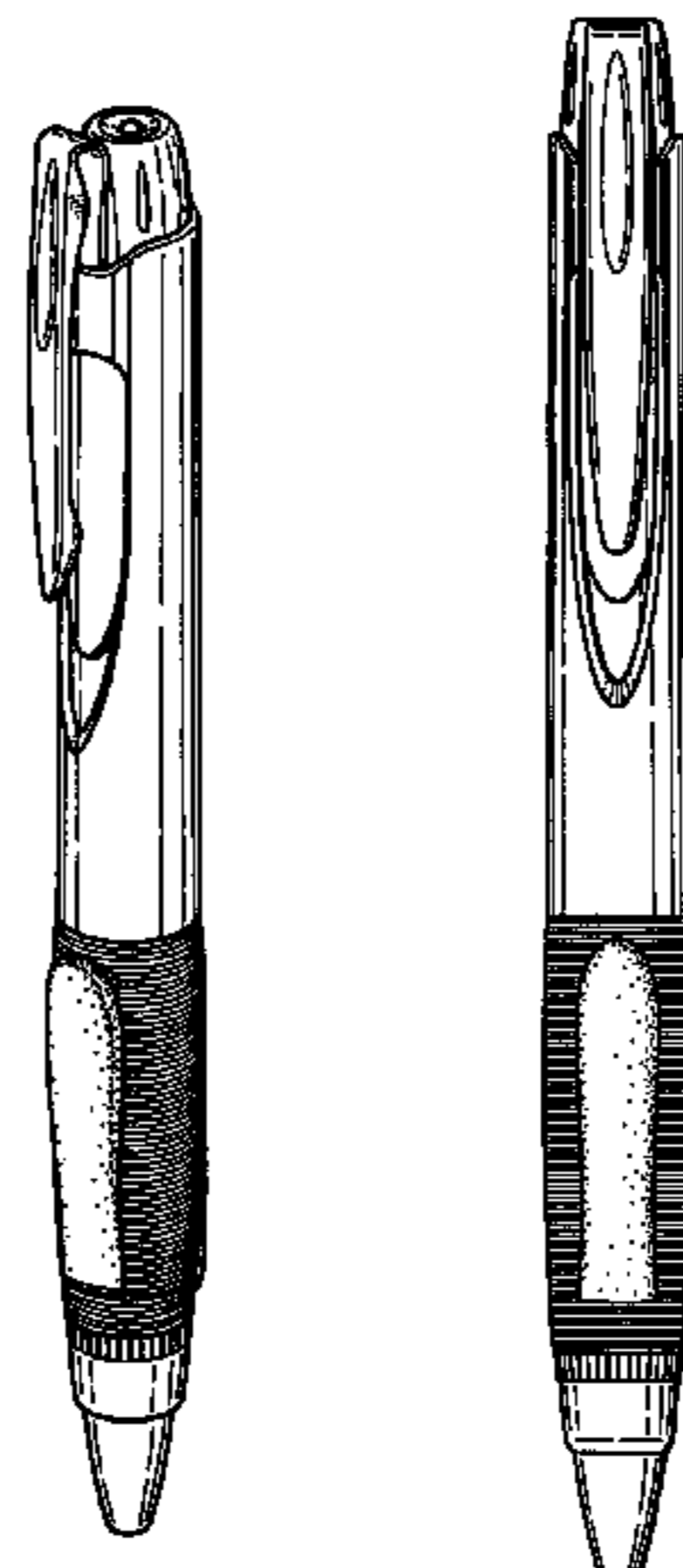


Fig. 1

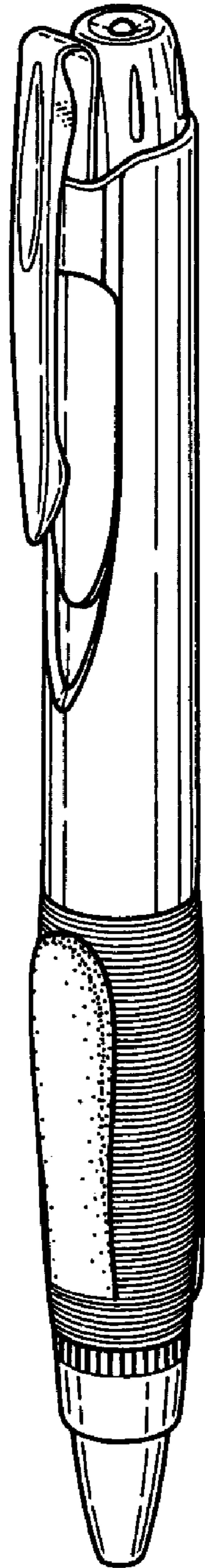


Fig. 2




Fig.3

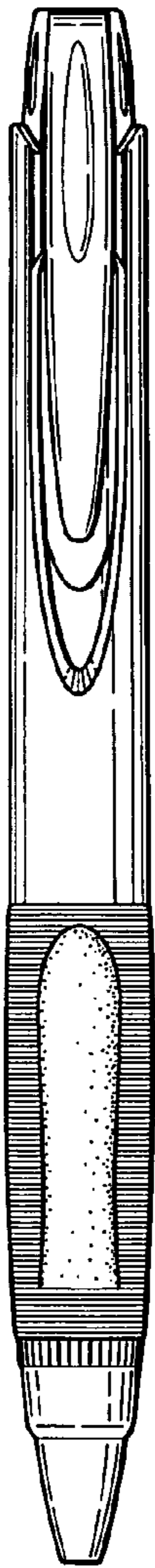


Fig.4

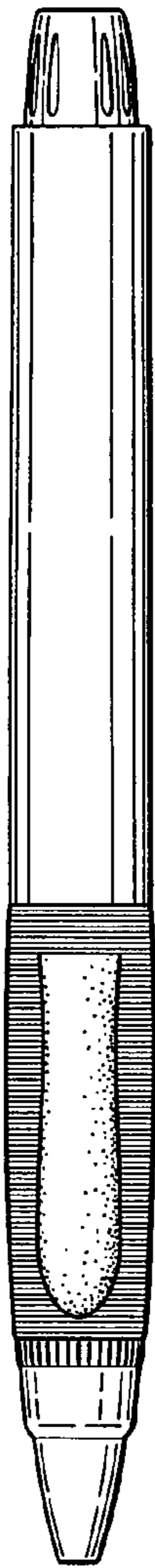


Fig.5




Fig.6

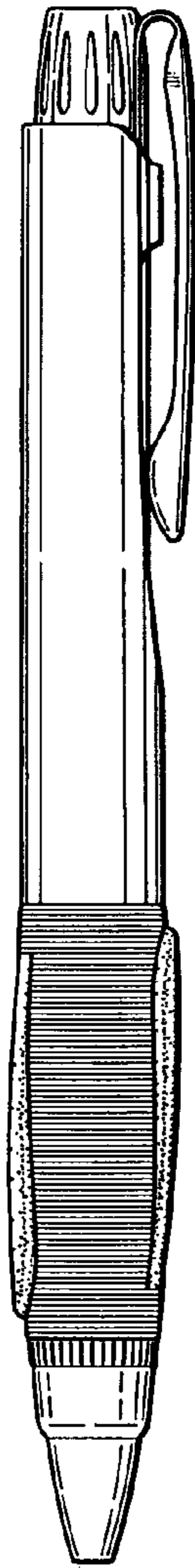


Fig.7

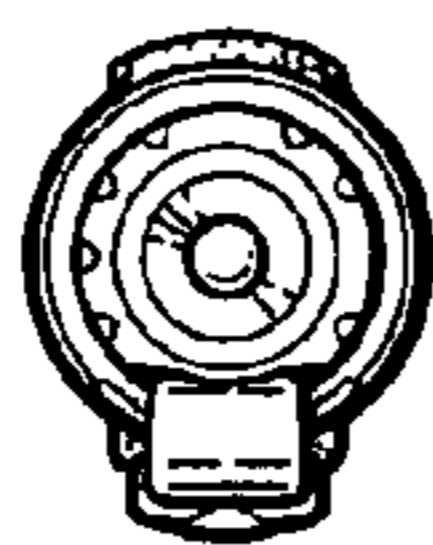


Fig.8

