



US00D587176S

(12) **United States Design Patent**
Yang et al.

(10) **Patent No.:** **US D587,176 S**

(45) **Date of Patent:** **** Feb. 24, 2009**

(54) **AUTOMOBILE STEERING WHEEL**

(75) Inventors: **Chun-hong Yang**, Room 202, No. 114-120, Tongxing Road, Xinchang Street, Sanbu District, Kaiping City, Guangdong Province (CN) 529300; **Feng-li Chen**, Kaiping (CN)

(73) Assignee: **Chun-hong Yang**, Guangdong Province (CN)

(**) Term: **14 Years**

(21) Appl. No.: **29/322,726**

(22) Filed: **Aug. 11, 2008**

(51) **LOC (9) Cl.** **12-16**

(52) **U.S. Cl.** **D12/176**

(58) **Field of Classification Search** D12/175-176; 74/512, 552, 558, 558.5; 280/259

See application file for complete search history.

(56) **References Cited**

U.S. PATENT DOCUMENTS

3,209,615	A *	10/1965	Fosnaugh et al.	74/552
D216,543	S *	2/1970	Steele	D12/176
D222,768	S *	12/1971	Hikosaburo	D12/176
D243,078	S *	1/1977	Marker et al.	D12/176
D312,435	S *	11/1990	Funabashi et al.	D12/176
D327,243	S *	6/1992	Cattaneo	D12/176
D355,879	S *	2/1995	Winblad	D12/176
D366,021	S *	1/1996	Tharp	D12/176
D407,359	S *	3/1999	Conterno	D12/176

D409,538	S *	5/1999	Isetani et al.	D12/176
D439,871	S *	4/2001	Goebert et al.	D12/176
D471,496	S *	3/2003	Tsurumi et al.	D12/176
D480,668	S *	10/2003	Ohm et al.	D12/176
D511,485	S *	11/2005	Juraschek et al.	D12/176
2001/0010179	A1 *	8/2001	Ku	74/558
2001/0027698	A1 *	10/2001	Fleckenstein	74/552
2002/0100342	A1 *	8/2002	Drefahl et al.	74/552
2004/0144196	A1 *	7/2004	Thomas	74/558
2005/0160874	A1 *	7/2005	Eck et al.	74/552
2005/0189159	A1 *	9/2005	Weber et al.	180/315

* cited by examiner

Primary Examiner—Sandra Snapp

Assistant Examiner—Patricia Palasik

(74) *Attorney, Agent, or Firm*—Hahn & Voight PLLC; Roger C. Hahn

(57) **CLAIM**

The ornamental design for an automobile steering wheel, as shown and described.

DESCRIPTION

FIG. 1 is a front elevational view of an automobile steering wheel of my new and original design;

FIG. 2 is a rear elevational view thereof;

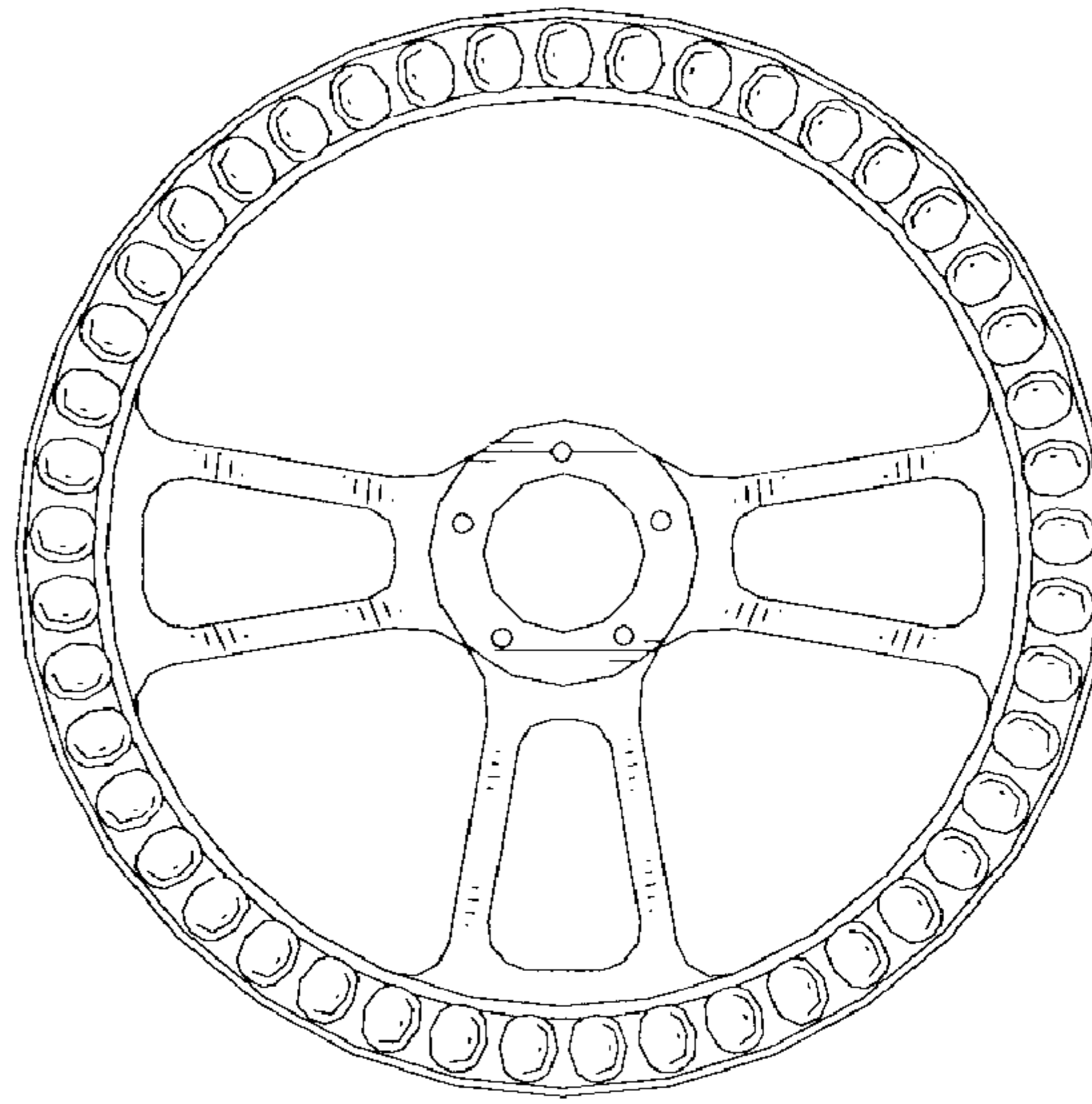
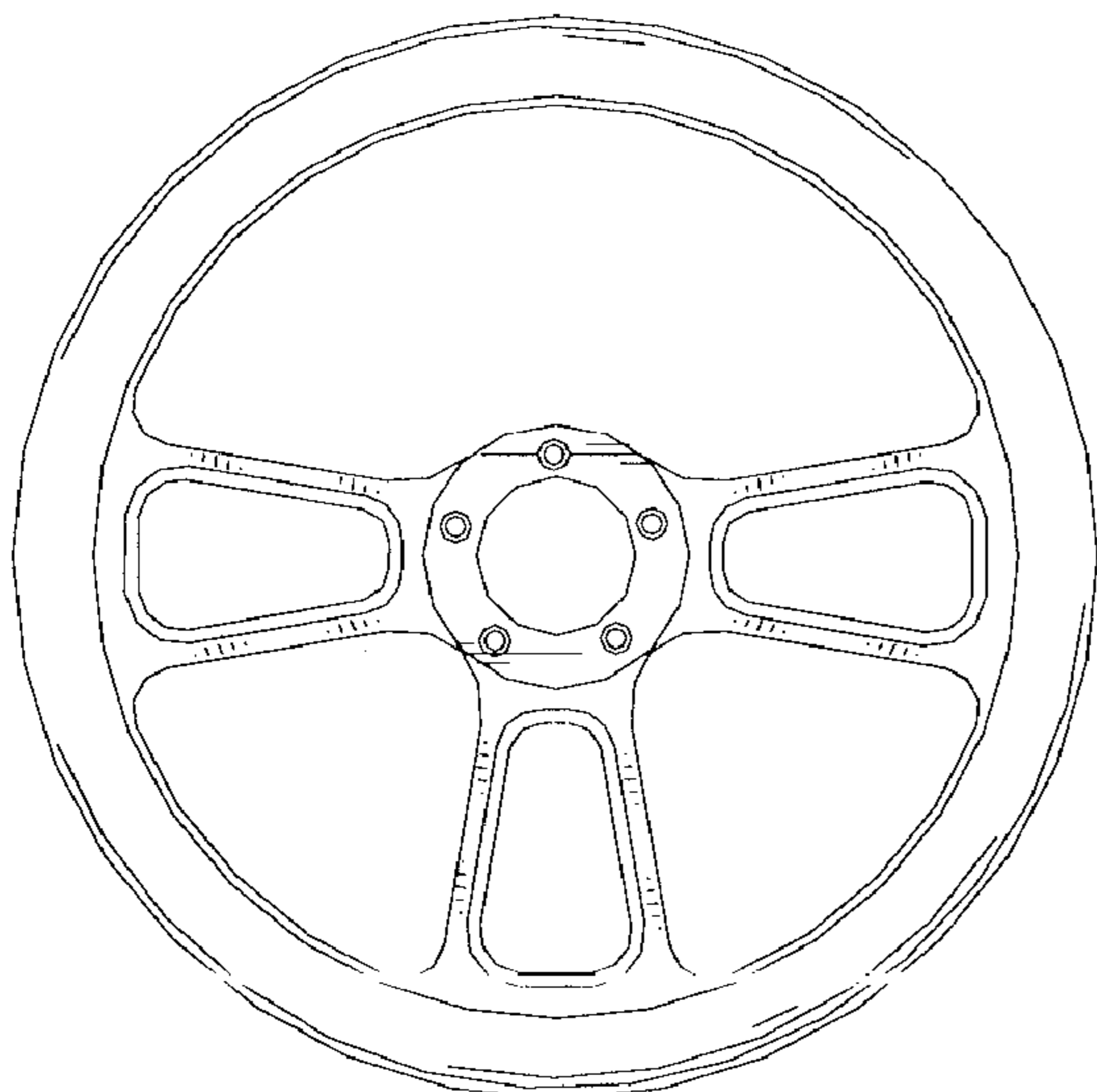
FIG. 3 is a left side elevational view thereof;

FIG. 4 is a right side elevational view thereof;

FIG. 5 is a top plan view thereof; and,

FIG. 6 is a bottom plan view thereof.

1 Claim, 3 Drawing Sheets






Fig. 1

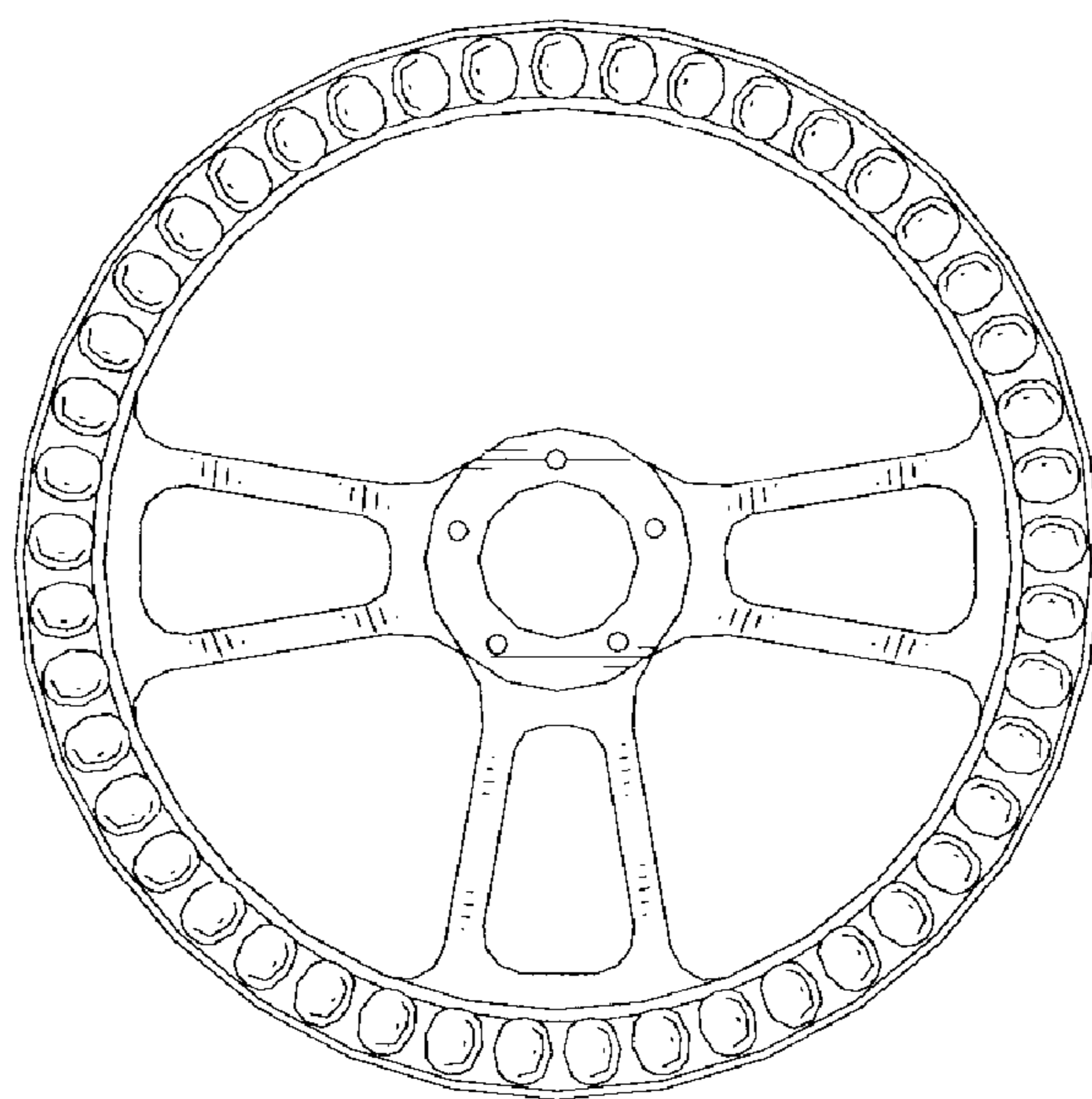


Fig. 2

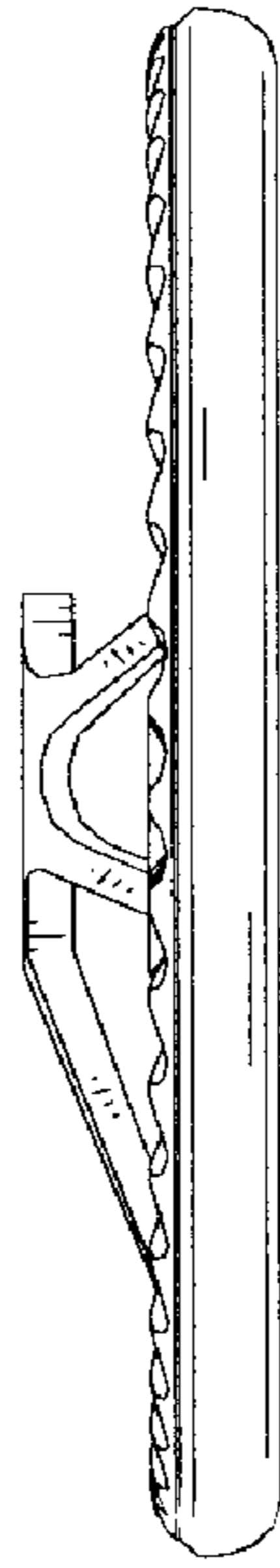


Fig. 3

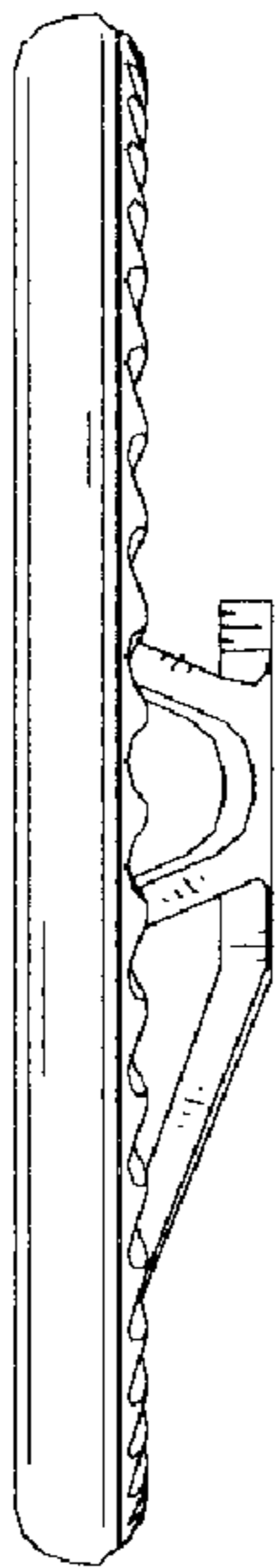


Fig. 4

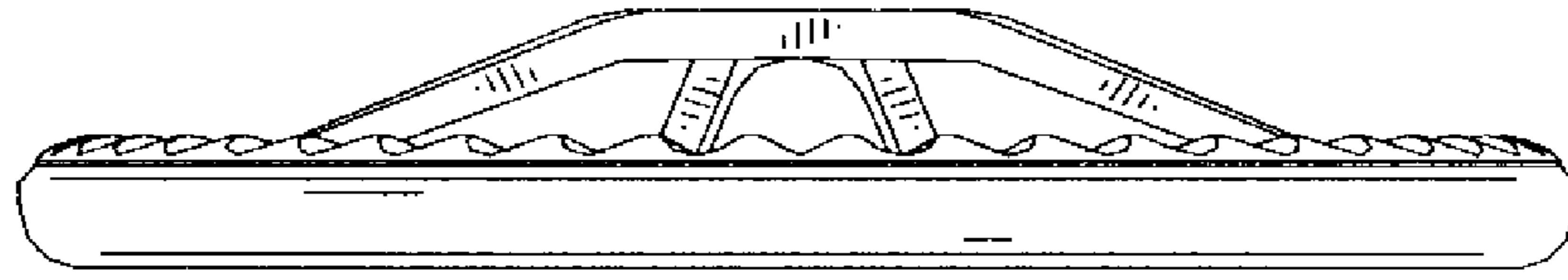


Fig. 5

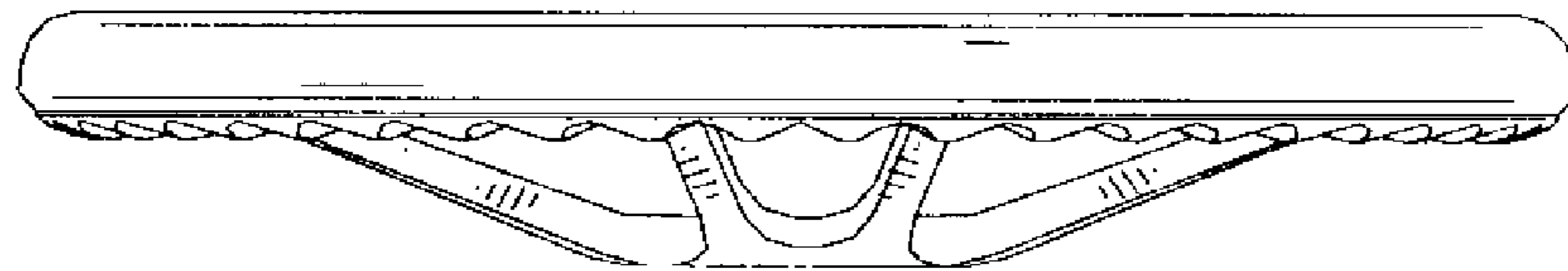


Fig. 6

UNITED STATES PATENT AND TRADEMARK OFFICE
CERTIFICATE OF CORRECTION

PATENT NO. : Des. 587,176 S
APPLICATION NO. : 29/322726
DATED : February 24, 2009
INVENTOR(S) : Yang et al.

Page 1 of 1

It is certified that error appears in the above-identified patent and that said Letters Patent is hereby corrected as shown below:

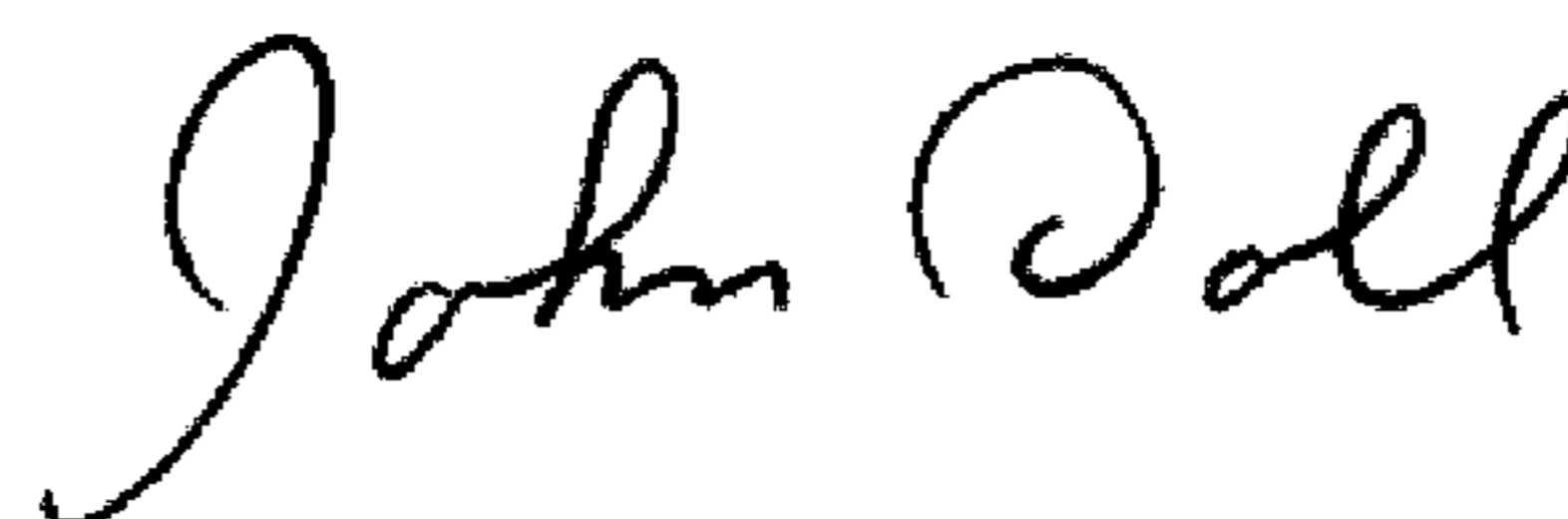
Title Page; item (30)

Foreign Application Priority Data is missing on the face of the patent.

This application claims priority to CHINA 200830042181.X, filed on February 28, 2008.

Signed and Sealed this

Second Day of June, 2009



JOHN DOLL
Acting Director of the United States Patent and Trademark Office