



US00D583922S

(12) **United States Design Patent**
Hidalgo

(10) **Patent No.:** **US D583,922 S**
(45) **Date of Patent:** **** Dec. 30, 2008**

(54) **COMBINATION CEILING FAN AND LIGHT FIXTURE**

(75) Inventor: **Rolando Hidalgo**, Orange, CA (US)

(73) Assignee: **Minka Lighting, Inc.**, Corona, CA (US)

(**) Term: **14 Years**

(21) Appl. No.: **29/294,040**

(22) Filed: **Dec. 20, 2007**

(51) **LOC (8) Cl.** **23-04**

(52) **U.S. Cl.** **D23/377**

(58) **Field of Classification Search** D23/377,
D23/379, 385, 411, 413; 416/5; D26/59,
D26/51, 72, 81-88

See application file for complete search history.

(56) **References Cited**

U.S. PATENT DOCUMENTS

D415,269 S	*	10/1999	Wang	D23/377
D504,502 S	*	4/2005	Young	D23/377
D524,434 S	*	7/2006	Hidalgo	D23/377
D527,452 S		8/2006	Hidalgo		
D527,453 S		8/2006	Hidalgo		
D554,248 S	*	10/2007	Hidalgo	D23/377

OTHER PUBLICATIONS

Minka Internet Catalog; Bellasera; Model #774-301; printed from www.minkagroup.net on May 10, 2007.

Hunter Internet Catalog; Marseille; Model #28146; printed from www.hansenwhole.com on Apr. 25, 2007.

Emerson Internet Catalog; Chateau Royale; Model #CF945PW; printed from www.hansenwhole.com on Apr. 25, 2007.

Savoy House Internet Catalog; Venice; Model #7-9563-3-300; printed from www.savoyhouse.com on Jan. 5, 2008.

* cited by examiner

Primary Examiner—Lisa Lichtenstein

(74) *Attorney, Agent, or Firm*—Baker & McKenzie LLP

(57) **CLAIM**

The ornamental design for a combination ceiling fan and light fixture, as shown and described.

DESCRIPTION

FIG. 1 is a front elevation view of a combination ceiling fan and light fixture in accordance with my design;

FIG. 2 is a slightly reduced back elevation view of the combination ceiling fan and light fixture in accordance with my design;

FIG. 3 is a greatly reduced top plan view of the combination ceiling fan and light fixture in accordance with my design;


FIG. 4 is a reduced bottom plan view of the combination ceiling fan and light fixture in accordance with my design;

FIG. 5 is a slightly reduced side elevation view of the combination ceiling fan and light fixture in accordance with my design; and,

FIG. 6 is a slightly reduced opposite side elevation view of the combination ceiling fan and light fixture in accordance with my design.

The wires shown in FIG. 3 are not part of the claimed design.

1 Claim, 6 Drawing Sheets






Fig. 1




Fig. 2




Fig. 3




Fig. 4




Fig. 5




Fig. 6