



US00D582682S

(12) **United States Design Patent**
Kling et al.

(10) **Patent No.:** **US D582,682 S**
(45) **Date of Patent:** **** Dec. 16, 2008**

(54) **TOOTHBRUSH**

(75) Inventors: **Björn Kling**, Glashütten-Oberems (DE);
Fritz Schubert, Bad Camberg (DE)

(73) Assignee: **The Gillette Company**, Boston, MA
(US)

(**) Term: **14 Years**

(21) Appl. No.: **29/263,391**

(22) Filed: **Jul. 21, 2006**

(30) **Foreign Application Priority Data**

Jan. 27, 2006 (DE) 4 06 00 436

(51) **LOC (8) Cl.** **04-02**

(52) **U.S. Cl.** **D4/104**

(58) **Field of Classification Search** D4/104-112,
D4/134, 138; 15/143.1, 167.1, 167.2; 132/308-311;
601/139, 141

See application file for complete search history.

(56) **References Cited**

U.S. PATENT DOCUMENTS

D475,200 S * 6/2003 Crossman et al. D4/104
D478,215 S * 8/2003 Xi D4/104
D502,603 S * 3/2005 Seifert et al. D4/104

D506,873 S * 7/2005 Kling D4/104
D533,351 S * 12/2006 Wong D4/104
D535,823 S * 1/2007 Crossman D4/108

FOREIGN PATENT DOCUMENTS

KR 30-0299555 S * 12/2002

* cited by examiner

Primary Examiner—Cathron C Brooks

Assistant Examiner—Lavone D Tabor

(74) *Attorney, Agent, or Firm*—Fish & Richardson P.C.

(57) **CLAIM**

The ornamental design for a toothbrush, as shown and described.

DESCRIPTION

FIG. 1 is a perspective view of a toothbrush showing the new design;

FIG. 2 is a front view of the toothbrush of FIG. 1;

FIG. 3 is a right side view of the toothbrush of FIG. 1;

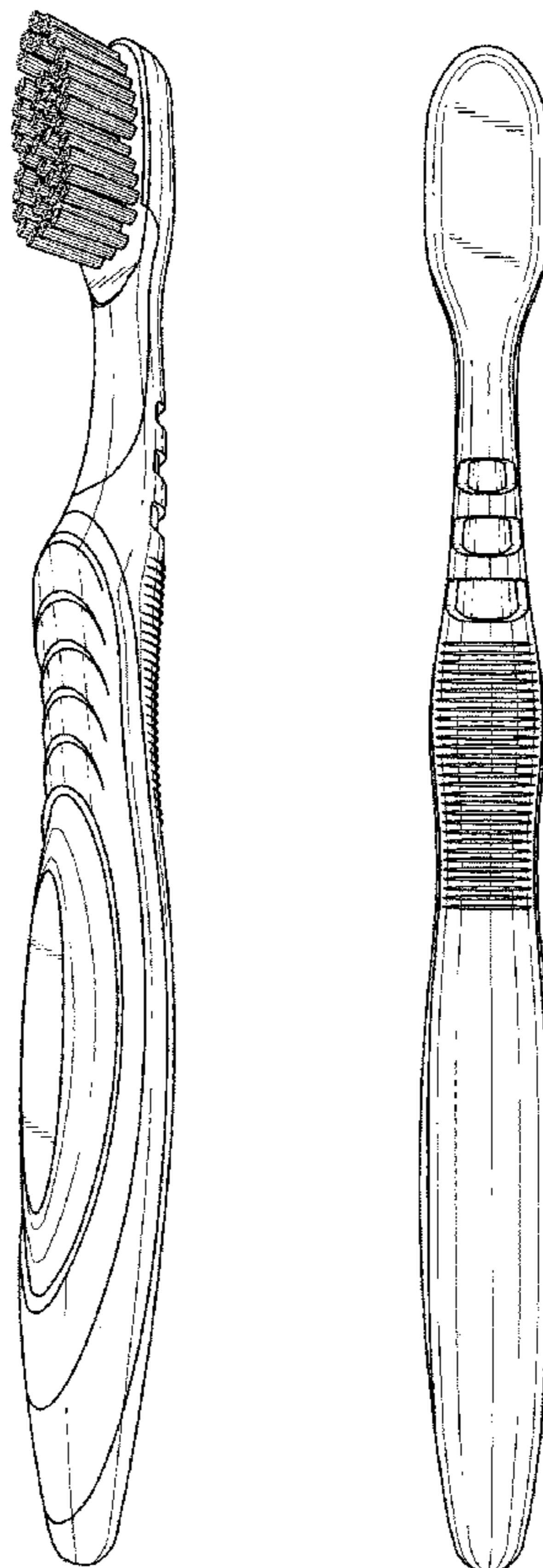
FIG. 4 is a rear view of the toothbrush of FIG. 1;

FIG. 5 is a left side view of the toothbrush of FIG. 1;

FIG. 6 is a top plan view of the toothbrush of FIG. 1; and,

FIG. 7 is a bottom plan view of the toothbrush of FIG. 1.

1 Claim, 2 Drawing Sheets



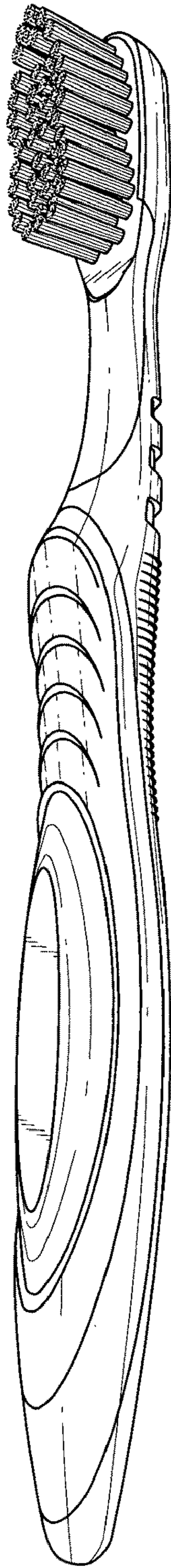


Fig. 1

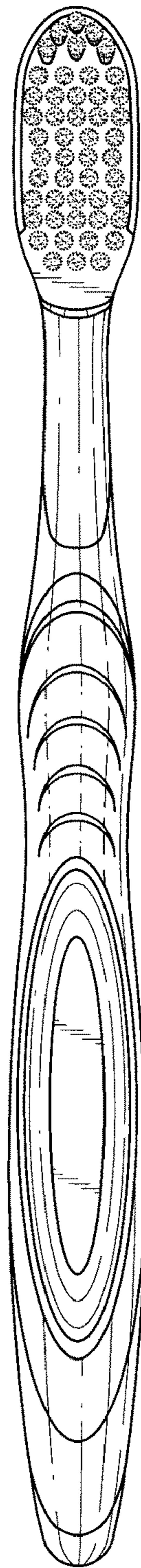


Fig. 2

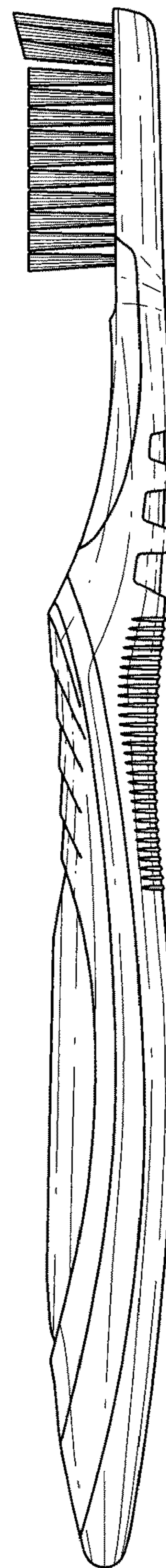


Fig. 3

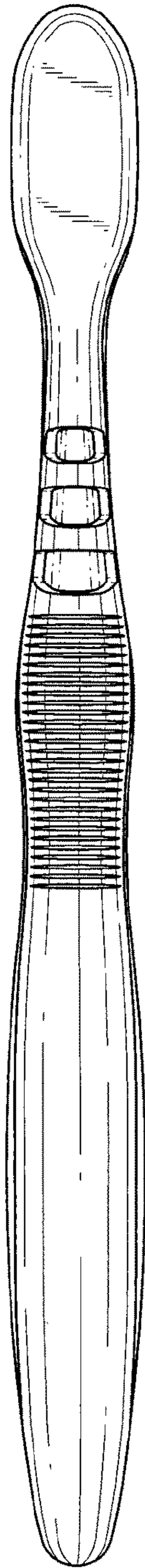


Fig. 4

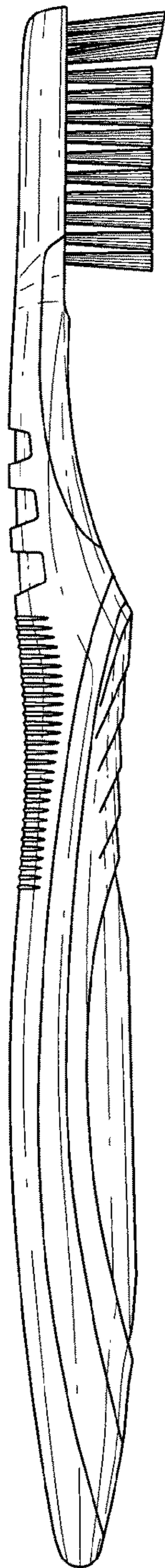


Fig. 5

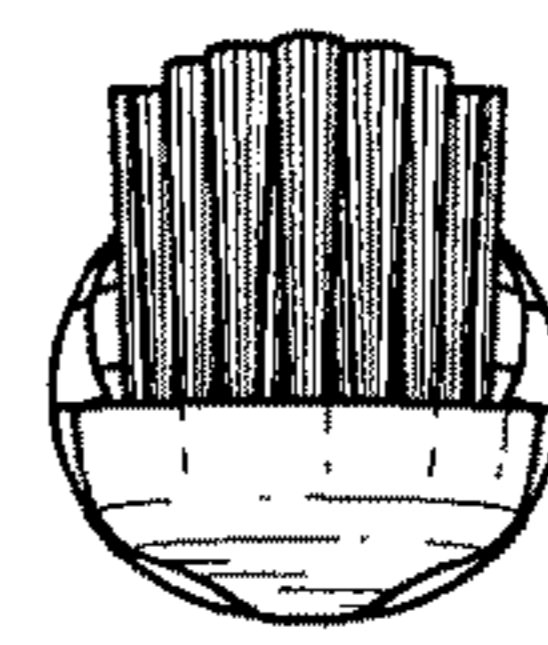


Fig. 6

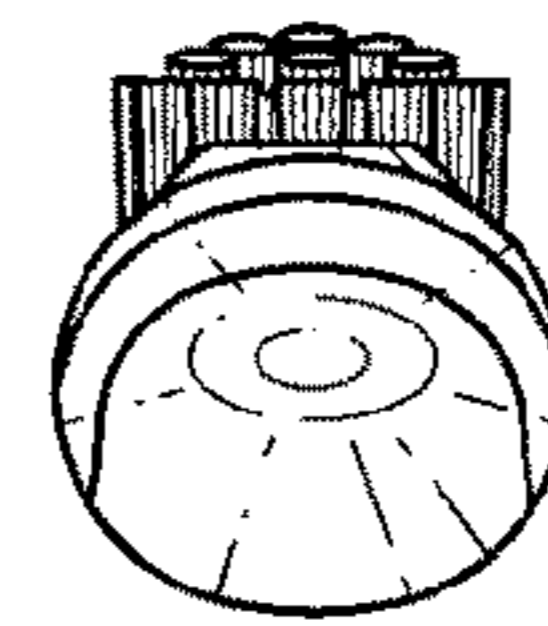


Fig. 7