



US00D580718S

(12) **United States Design Patent**
Smith

(10) **Patent No.:** **US D580,718 S**

(45) **Date of Patent:** **** Nov. 18, 2008**

(54) **LEAF NET**

(76) **Inventor:** **Lorraine Smith**, P.O. Box 836, Lusby,
MD (US) 20657

(**) **Term:** **14 Years**

(21) **Appl. No.:** **29/292,273**

(22) **Filed:** **Oct. 6, 2007**

(51) **LOC (8) Cl.** **08-01**

(52) **U.S. Cl.** **D8/1**

(58) **Field of Classification Search** D8/1;
47/20.1, 23.1, 25.1, 31.1, 32.4; D34/1; 383/4,
383/117

See application file for complete search history.

(56) **References Cited**

U.S. PATENT DOCUMENTS

D229,080	S	*	11/1973	Mihm	D11/146
4,573,310	A	*	3/1986	Friedel	56/329
4,602,664	A	*	7/1986	Hullen	383/4
D331,864	S	*	12/1992	Sciubba	D8/1
D349,593	S	*	8/1994	Hensley	D34/1
D368,340	S	*	3/1996	Mussmacher et al.	D32/3

5,579,610	A	*	12/1996	Jackson	52/4
D398,090	S	*	9/1998	Busby, Sr.	D32/3
6,267,504	B1	*	7/2001	Screen	383/4
D456,224	S	*	4/2002	Lancaster	D8/1
D456,674	S	*	5/2002	Lancaster	D8/1
6,889,470	B1	*	5/2005	Hill	47/31
2006/0021311	A1	*	2/2006	Kim	56/1

* cited by examiner

Primary Examiner—Holly H. Baynham

Assistant Examiner—Sheryl Lane

(57) **CLAIM**

The ornamental design for a leaf net, as shown and described.

DESCRIPTION

FIG. 1 is a top plan view of a leaf net showing my new design;

FIG. 2 is a front elevational view thereof;

FIG. 3 is a bottom plan view thereof;

FIG. 4 is a right side elevational thereof; and,

FIG. 5 is a left side elevational view thereof.

1 Claim, 5 Drawing Sheets




FIG. 1

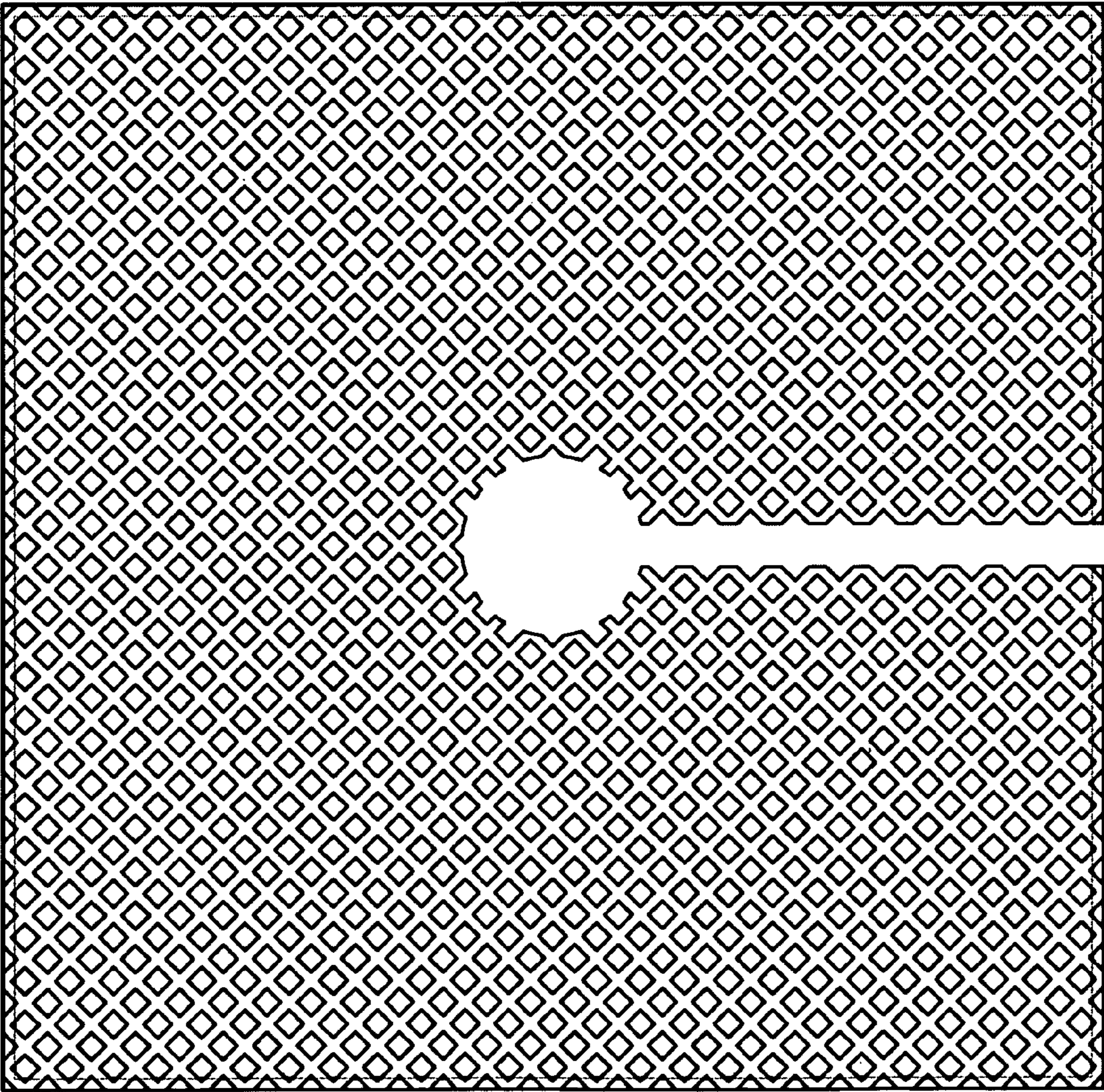




FIG. 2

FIG. 3

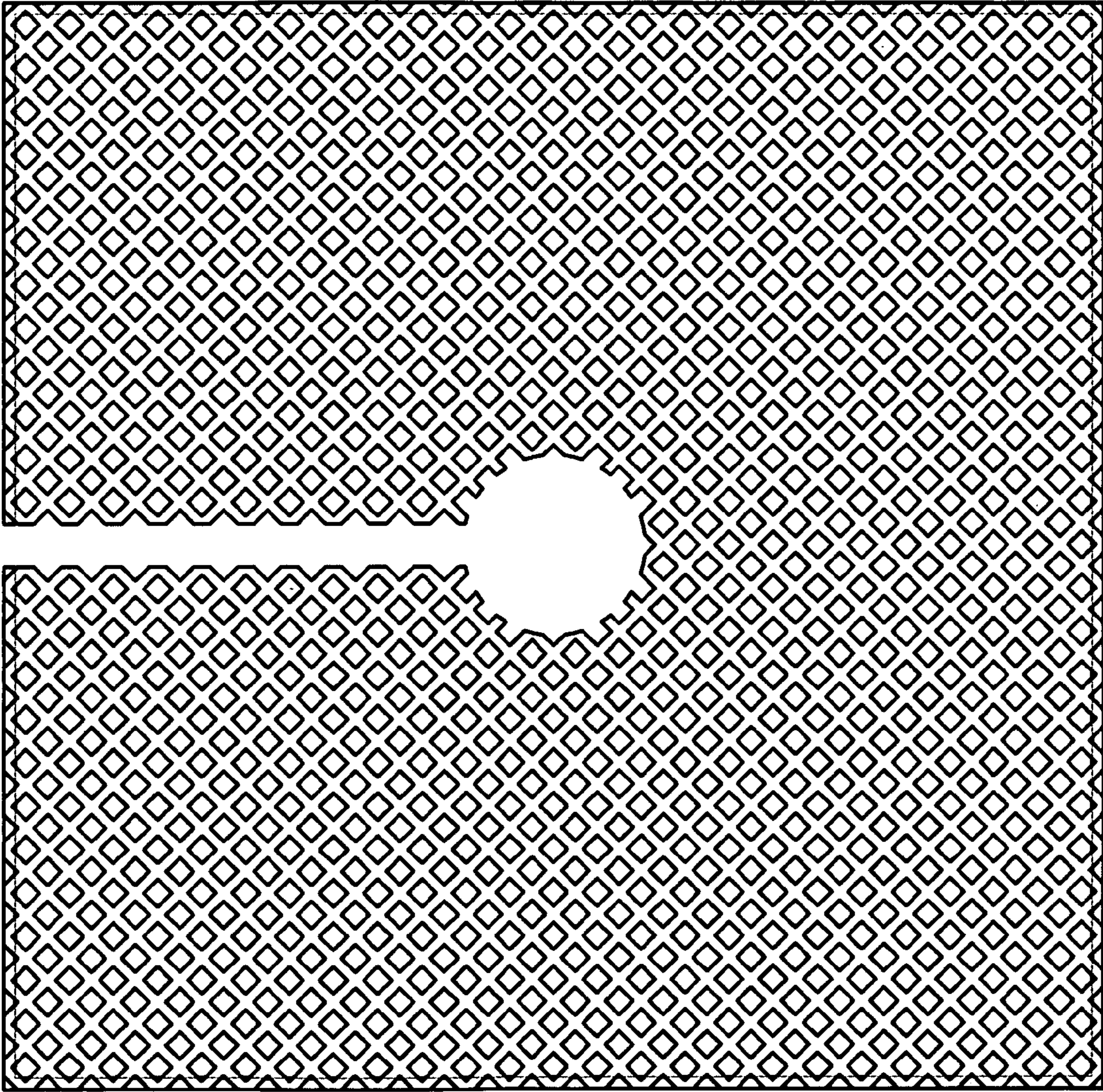




FIG. 4



FIG. 5