



US00D579607S

(12) **United States Design Patent**
Lee

(10) **Patent No.:** **US D579,607 S**
(45) **Date of Patent:** **** Oct. 28, 2008**

(54) **NAIL NIPPER**

(75) Inventor: **Seung Kook Lee**, Seoul (KR)

(73) Assignee: **Max Mate Limited**, Seoul (KR)

(**) Term: **14 Years**

(21) Appl. No.: **29/306,188**

(22) Filed: **Apr. 3, 2008**

(30) **Foreign Application Priority Data**

Oct. 24, 2007 (KR) 30-2007-0044254

(51) **LOC (8) Cl.** **28-03**

(52) **U.S. Cl.** **D28/55; D28/60**

(58) **Field of Classification Search** D28/55,
D28/57, 60; D24/143; 606/210–211; 294/99.2
See application file for complete search history.

(56) **References Cited**

U.S. PATENT DOCUMENTS

3,140,715	A *	7/1964	Whitton, Jr. et al.	606/210
D268,207	S *	3/1983	Tartaglia	D24/143
D272,479	S *	1/1984	Van Roeyen et al.	D28/55
5,002,561	A *	3/1991	Fisher	606/210
D327,751	S *	7/1992	Colani	D28/55

D448,118	S *	9/2001	Grisoni	D28/55
D516,247	S *	2/2006	Merheje	D28/55
D526,444	S *	8/2006	Di Bitonto et al.	D28/55
D561,395	S	2/2008	Lee		
D561,397	S	2/2008	Lee		
2006/0028040	A1 *	2/2006	Cohen et al.	294/99.2
2006/0249967	A1 *	11/2006	Carolina	294/99.2

* cited by examiner

Primary Examiner—Jennifer Rivard

(74) *Attorney, Agent, or Firm*—IPLA P.A.; James E. Bame

(57) **CLAIM**

The ornamental design for a nail nipper, as shown and described.

DESCRIPTION

FIG. 1 is a perspective view of my new design;
FIG. 2 is a front elevational view thereof, the rear elevational view being a mirror image;
FIG. 3 is a left side elevational view thereof;
FIG. 4 is a right side elevational view thereof; and,
FIG. 5 is a top plan view thereof, the bottom plan view being a mirror image.

1 Claim, 2 Drawing Sheets

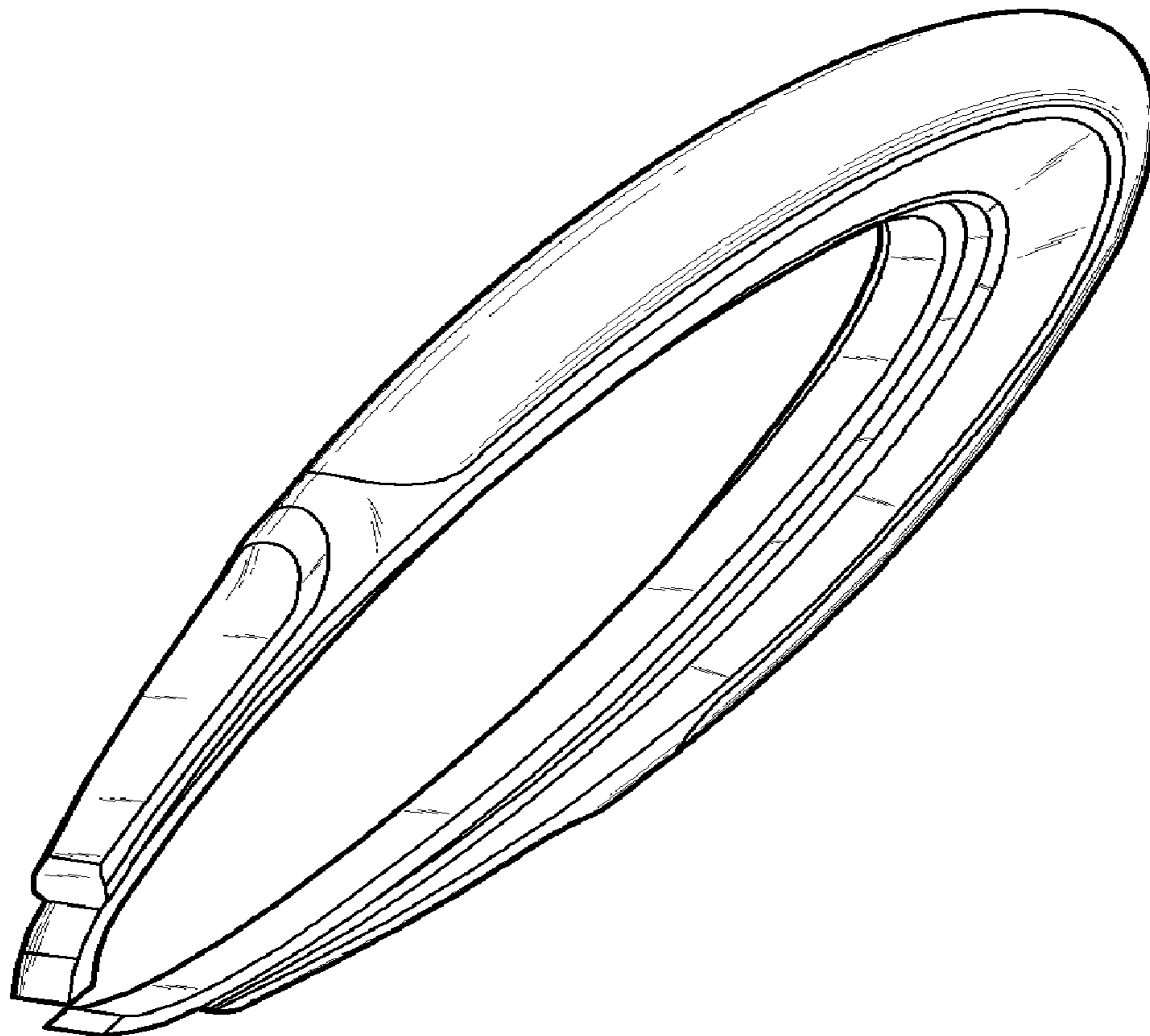


FIG. 1

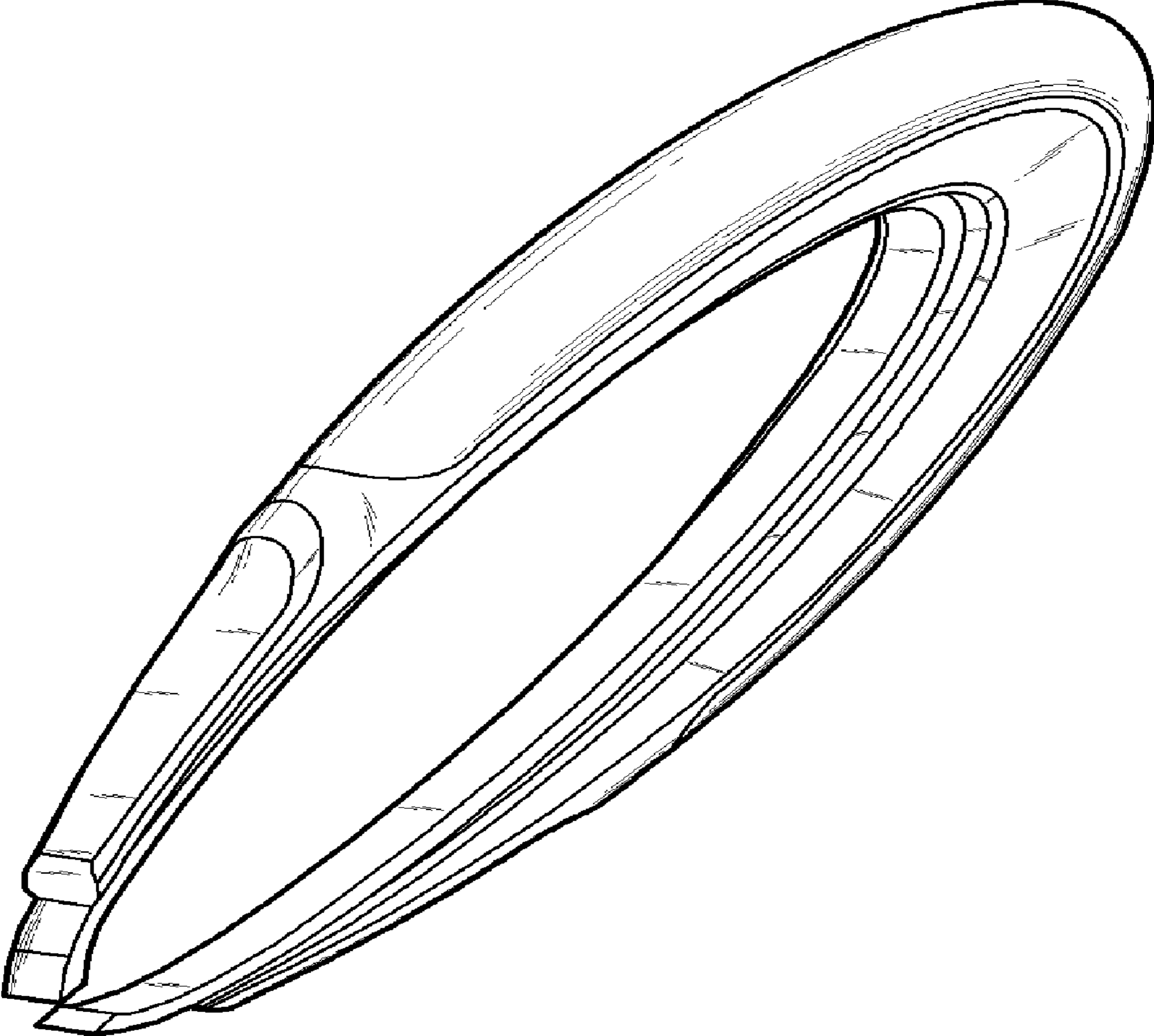


FIG. 2

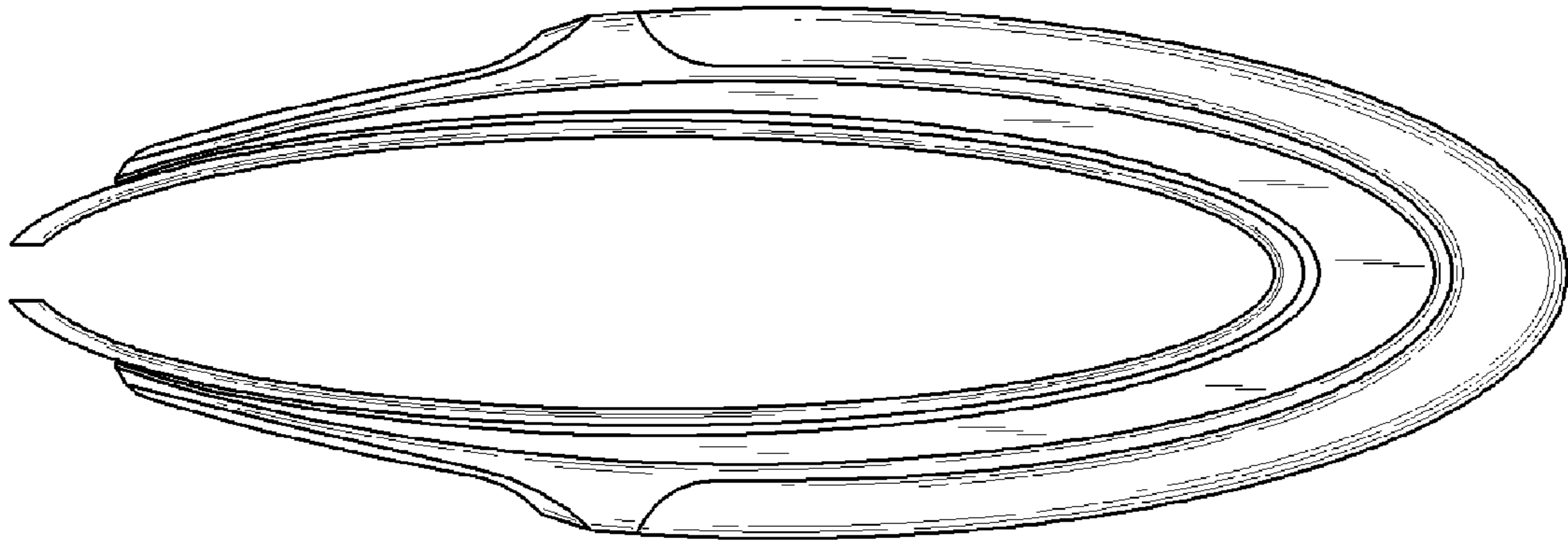


FIG. 3

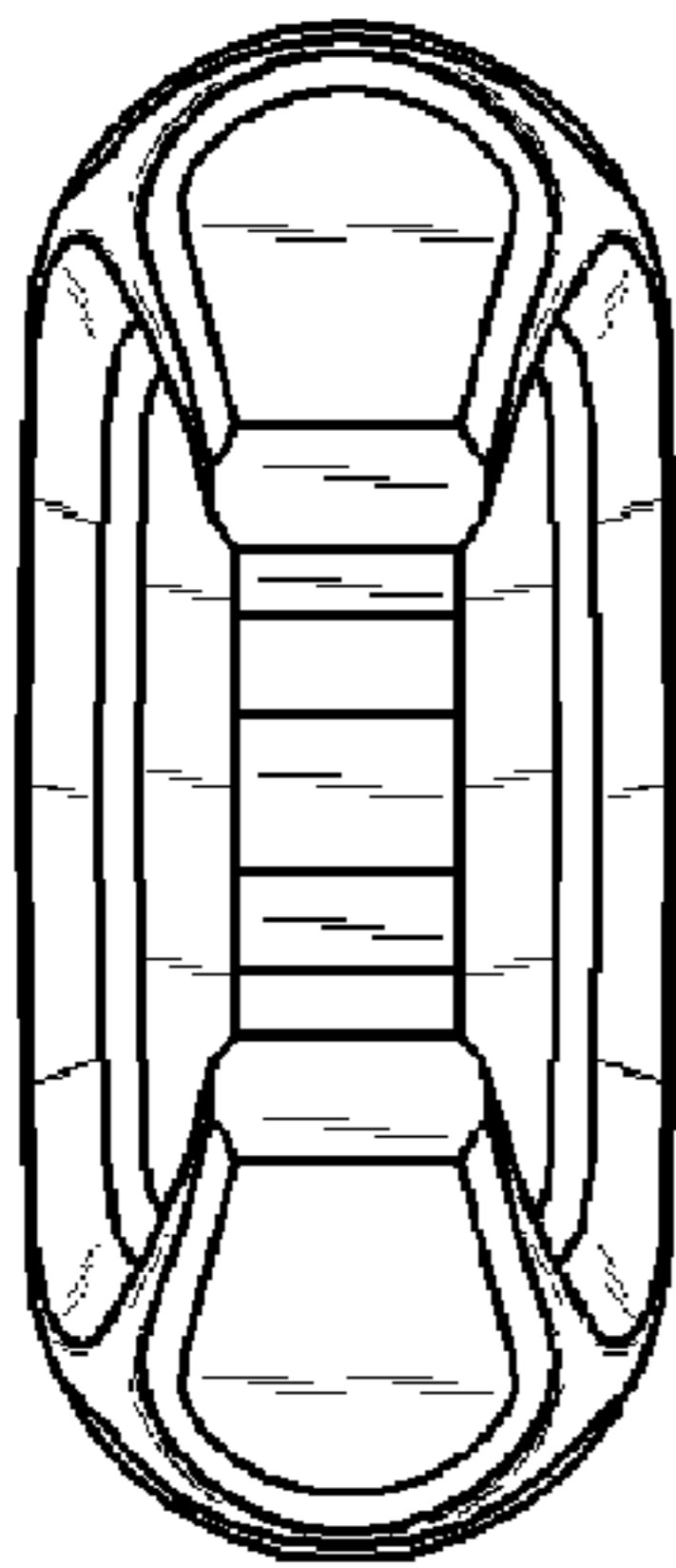


FIG. 4

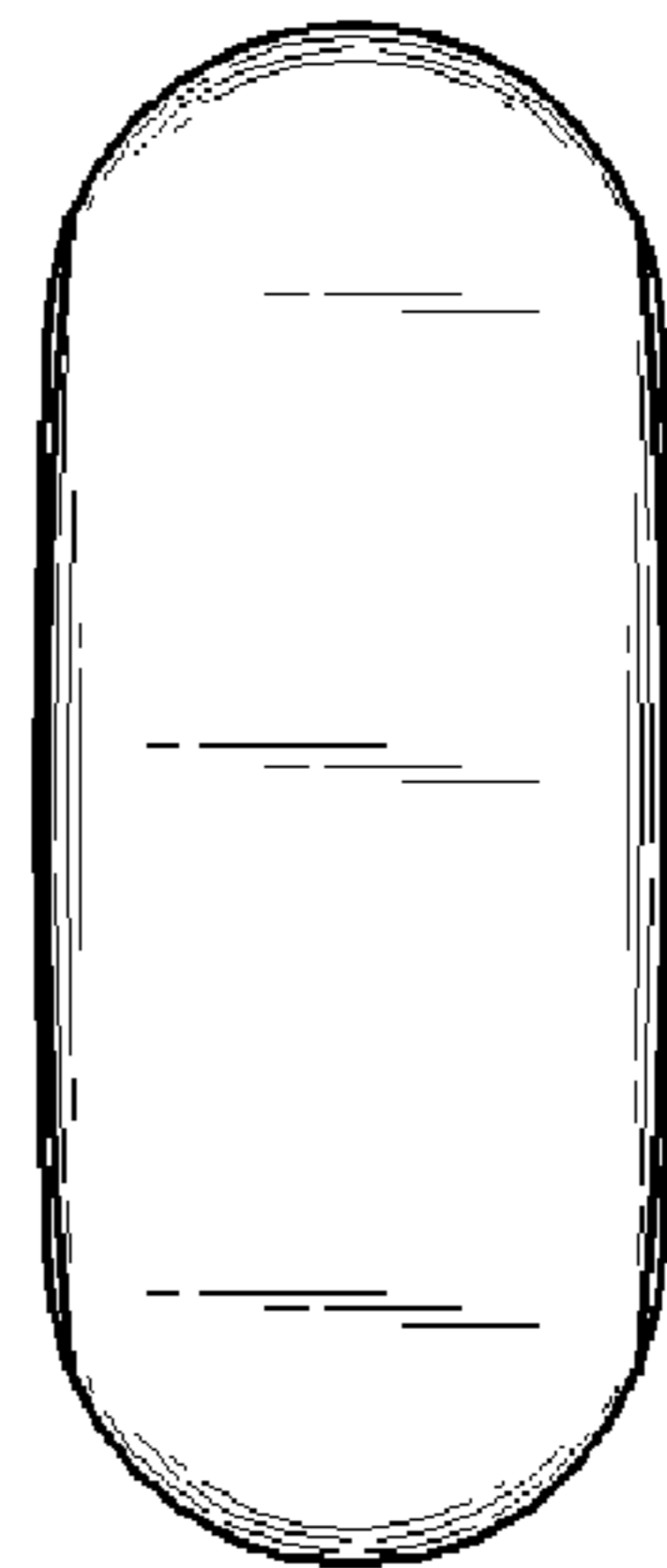


FIG. 5

