



US00D577187S

(12) **United States Design Patent**  
**Hatfield**

(10) **Patent No.:** **US D577,187 S**  
(45) **Date of Patent:** **\*\* Sep. 23, 2008**

(54) **SHOE UPPER**

(75) Inventor: **Tinker Linn Hatfield**, Portland, OR  
(US)

(73) Assignee: **Nike, Inc.**, Beaverton, OR (US)

(\*\*) Term: **14 Years**

(21) Appl. No.: **29/297,298**

(22) Filed: **Nov. 8, 2007**

(51) **LOC (8) Cl.** ..... **02-99**

(52) **U.S. Cl.** ..... **D2/972**

(58) **Field of Classification Search** ..... D2/902,  
D2/906-908, 943, 944, 969, 972-974, 945;  
36/45, 77 M, 77 R, 83, 113, 114, 126-131  
See application file for complete search history.

(56) **References Cited**

**U.S. PATENT DOCUMENTS**

D380,082 S *	6/1997	Hatfield	.....	D2/972
D383,294 S	9/1997	Lozano		
D384,800 S	10/1997	Rask		
D391,067 S	2/1998	Hatfield		
D393,361 S	4/1998	Rask		
D395,745 S	7/1998	Rask		
D398,763 S	9/1998	Selbiger		
D398,768 S	9/1998	Avar		
D408,981 S	5/1999	Smith		
D428,239 S *	7/2000	Plamondon	.....	D2/908
D429,556 S	8/2000	Vestuti		
D431,715 S	10/2000	Hatfield et al.		
D431,716 S	10/2000	Hatfield et al.		
D432,774 S	10/2000	Avar		
D440,388 S	4/2001	Clegg		
D440,752 S	4/2001	Clegg		
D440,753 S	4/2001	Morris		
D477,457 S	7/2003	Neely		

D483,935 S *	12/2003	Kuerbis	.....	D2/972
D495,867 S *	9/2004	Avar	.....	D2/972
D498,912 S	11/2004	Kuerbis		
D501,985 S	2/2005	Lee		
D510,475 S	10/2005	Hlavacs		
D517,794 S	3/2006	Shin		
D554,846 S *	11/2007	Tetsuya	.....	D2/972

**OTHER PUBLICATIONS**

Nike Footwear Catalog, Spring 1996, p. 103, published Jun. 1995.  
Nike Footwear Catalog, Fall 1996, p. 153, published Dec. 1995.

(Continued)

*Primary Examiner*—Dominic Simone

(74) *Attorney, Agent, or Firm*—Banner & Witcoff, Ltd.

(57) **CLAIM**

The ornamental design for a shoe upper, as shown and described.

**DESCRIPTION**

FIG. 1 is a front perspective view of a shoe upper showing my new design;

FIG. 2 is a rear perspective view thereof;

FIG. 3 is a side view thereof;



FIG. 4 is a front perspective view of a shoe upper showing a second embodiment of my new design;

FIG. 5 is a rear perspective view thereof; and,

FIG. 6 is a side view thereof.

The even broken line showing within the claim region represents stitching. The uneven broken line immediately adjacent to the shaded area represents an unclaimed boundary of the design. The uneven broken line showing of the remainder of the shoe is for illustrative purposes only and forms no part of the claimed design.

**1 Claim, 6 Drawing Sheets**



OTHER PUBLICATIONS

Nike Footwear Catalog, Late Spring 1997, pp. 7, 38, published Sep. 1996.

Nike Footwear Catalog, Fall 1997, pp. 34, 190, published Dec. 1996.

Nike Footwear Catalog, Holiday 1997, p. 233, published Mar. 1997.

Nike Footwear Catalog, Spring 1998, p. 143, published Jun. 1997.

Nike Footwear Catalog, Late Spring 1998, p. 157, published Sep. 1997.

Nike Footwear Catalog, Fall 1998, pp. 63, 88, published Dec. 1997.

Nike Footwear Catalog, Late Spring 2001, p. W25, published Sep. 2000.

Nike Footwear Catalog, Holiday 2001, p. W28, W36, published Feb. 2001.

Nike Footwear Catalog, Fall 2004, pp. W77, W84, published Nov. 2003.

Nike Footwear Catalog, Late Spring 2005, p. 176, published Aug. 2004.

Nike Footwear Catalog, Spring 2006, p. 145, published Jun. 2005.

Nike Footwear Catalog, Late Spring 2006, p. 192, published Sep. 2005.

Nike Footwear Catalog, Fall 2006, pp. 50, 226, published Nov. 2005.

Nike Footwear Catalog, Spring 2007, p. 105, published Sep. 2006.

Nike Footwear Catalog, Summer 2007 Jordan Catalog, p. 11, published Aug. 2006.

Nike Footwear Catalog, Spring 2004 Jordan Footwear, p. 11, published Jun. 2003.

\* cited by examiner

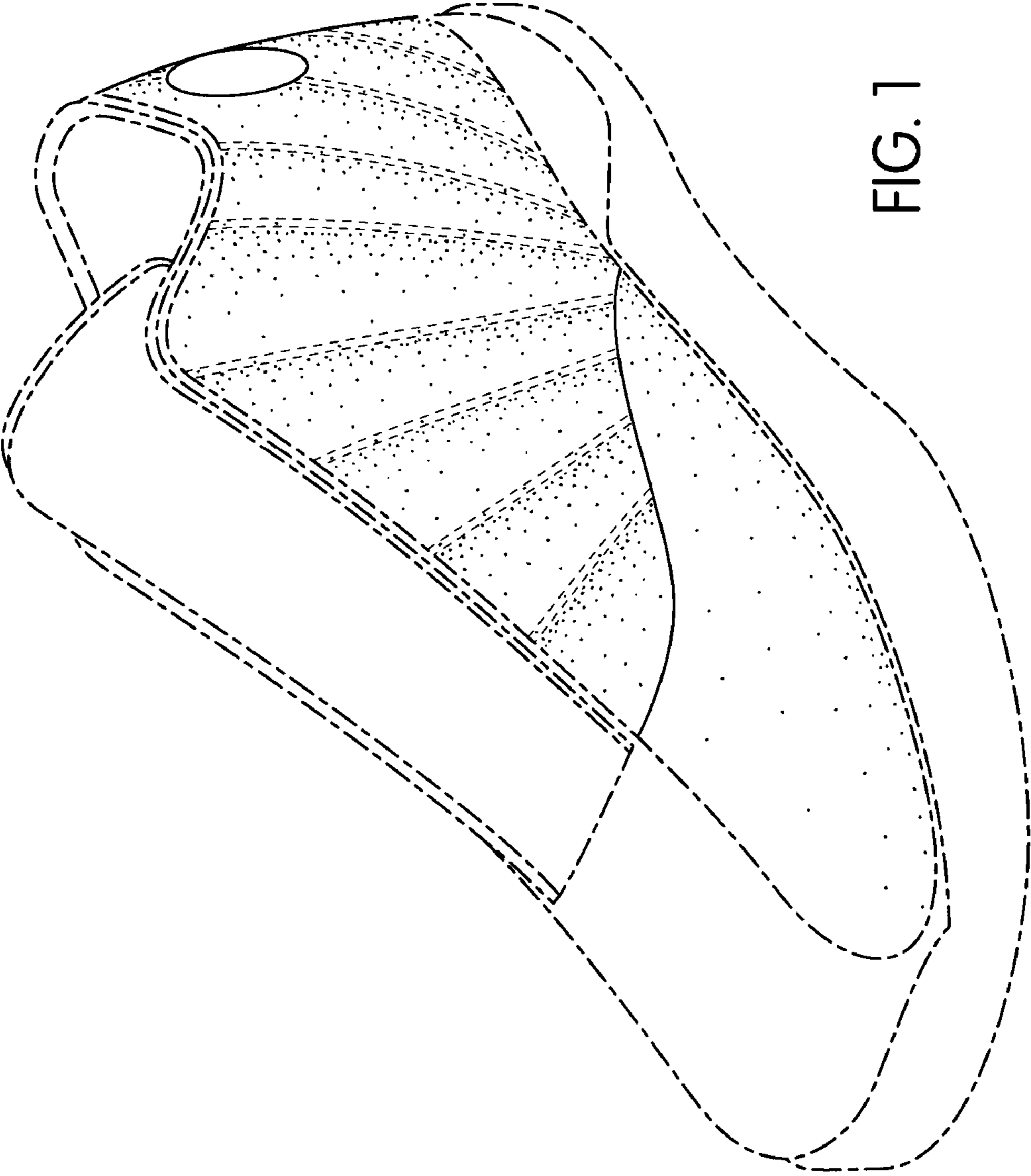


FIG. 1

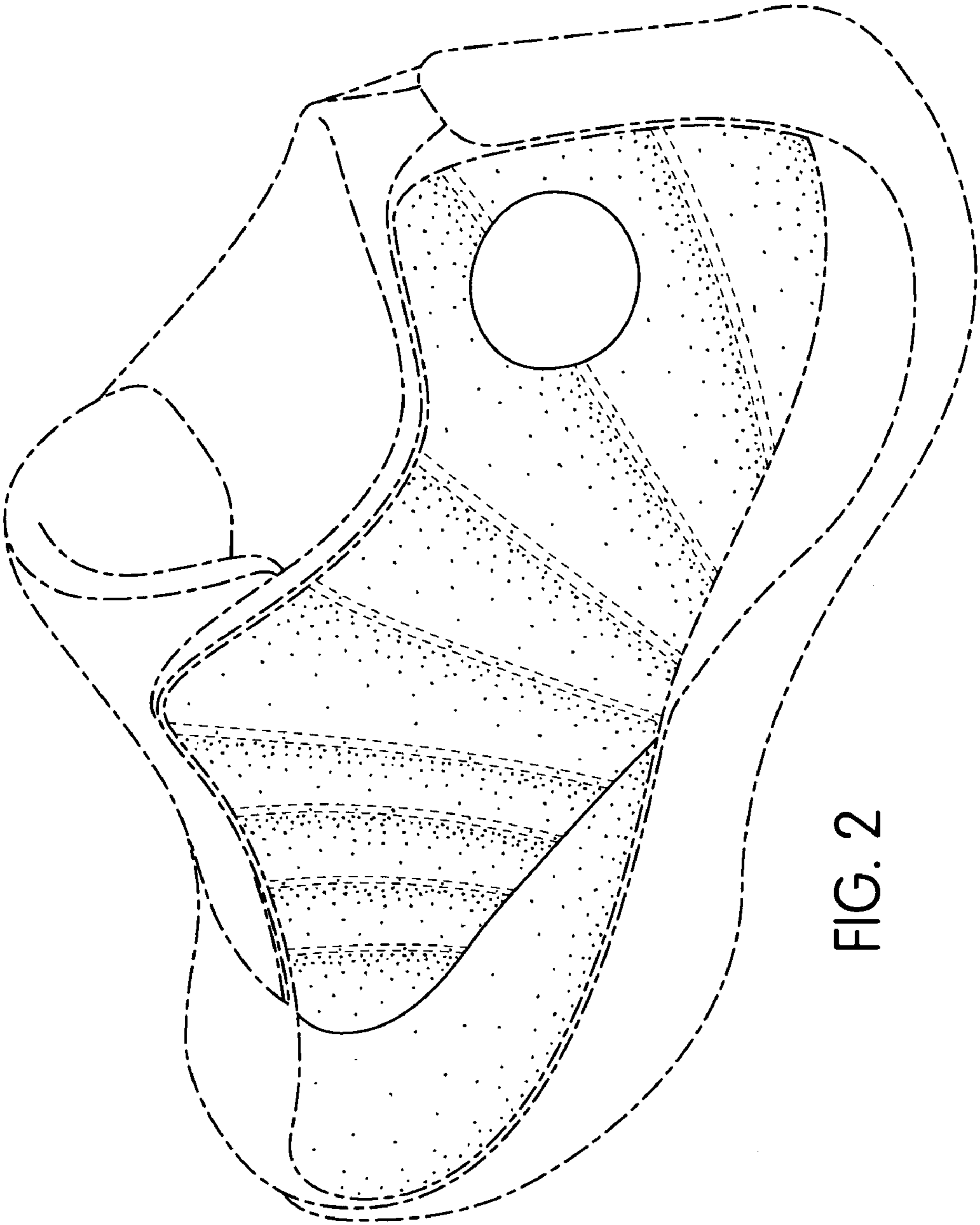


FIG. 2

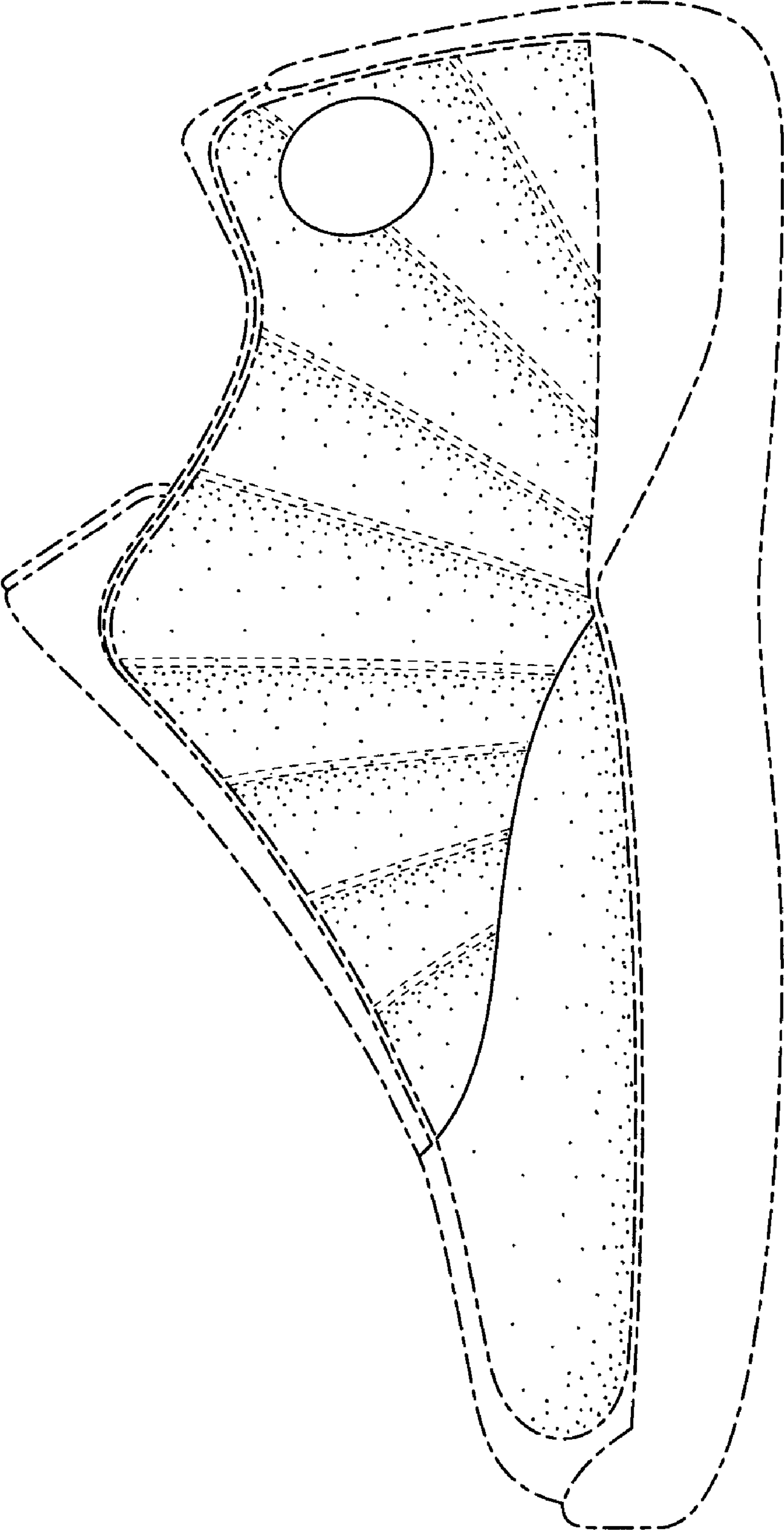


FIG. 3

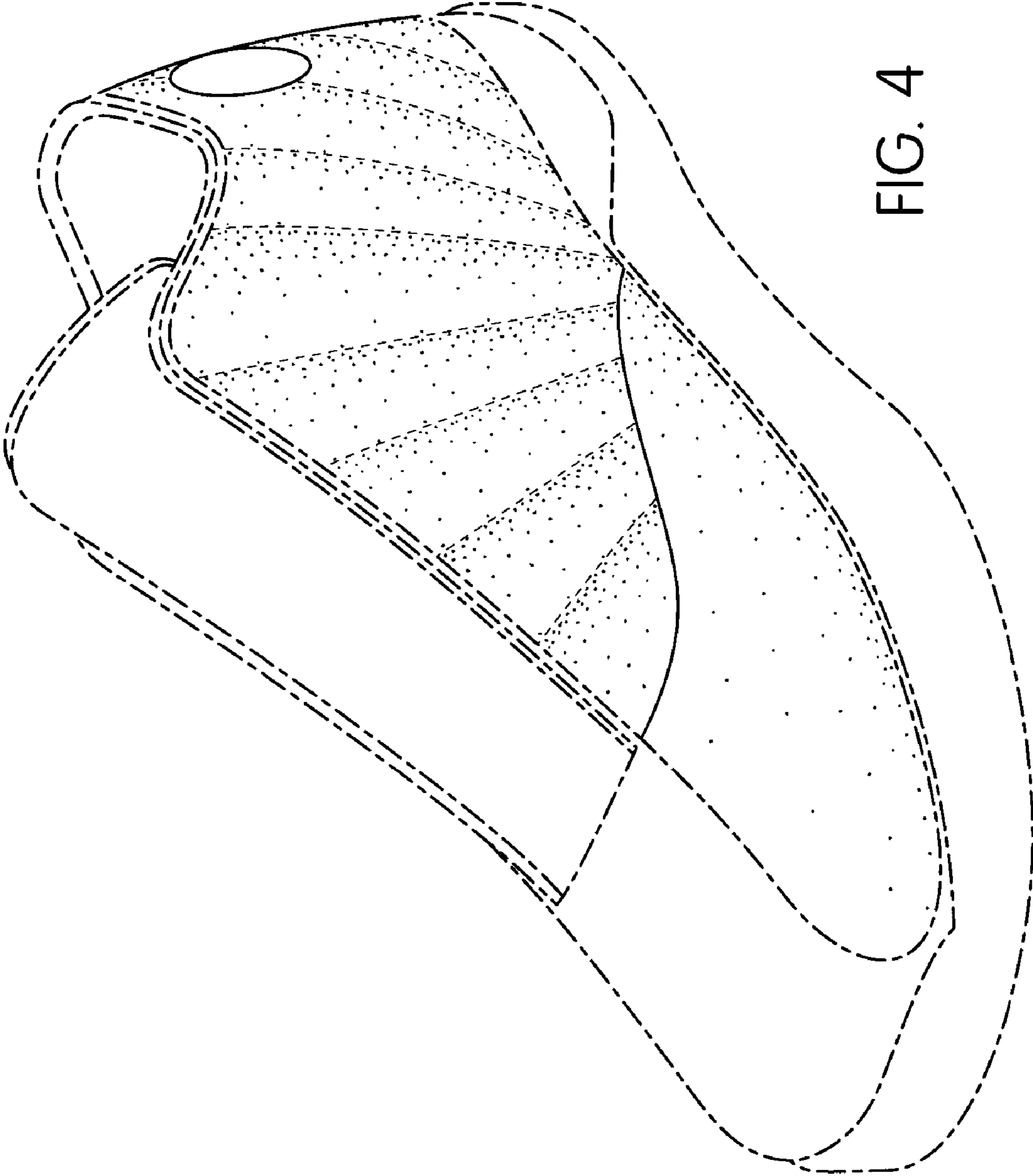


FIG. 4

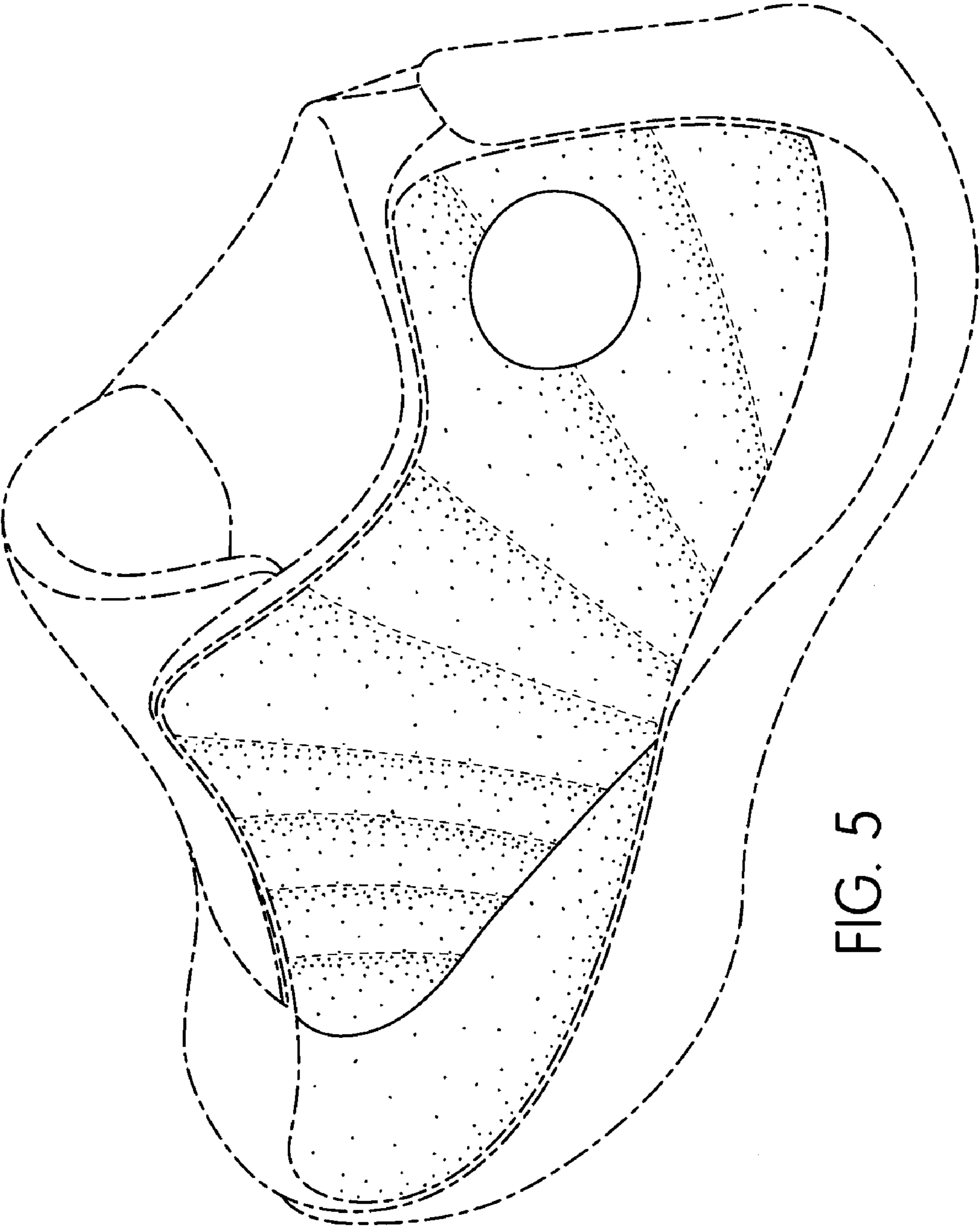


FIG. 5

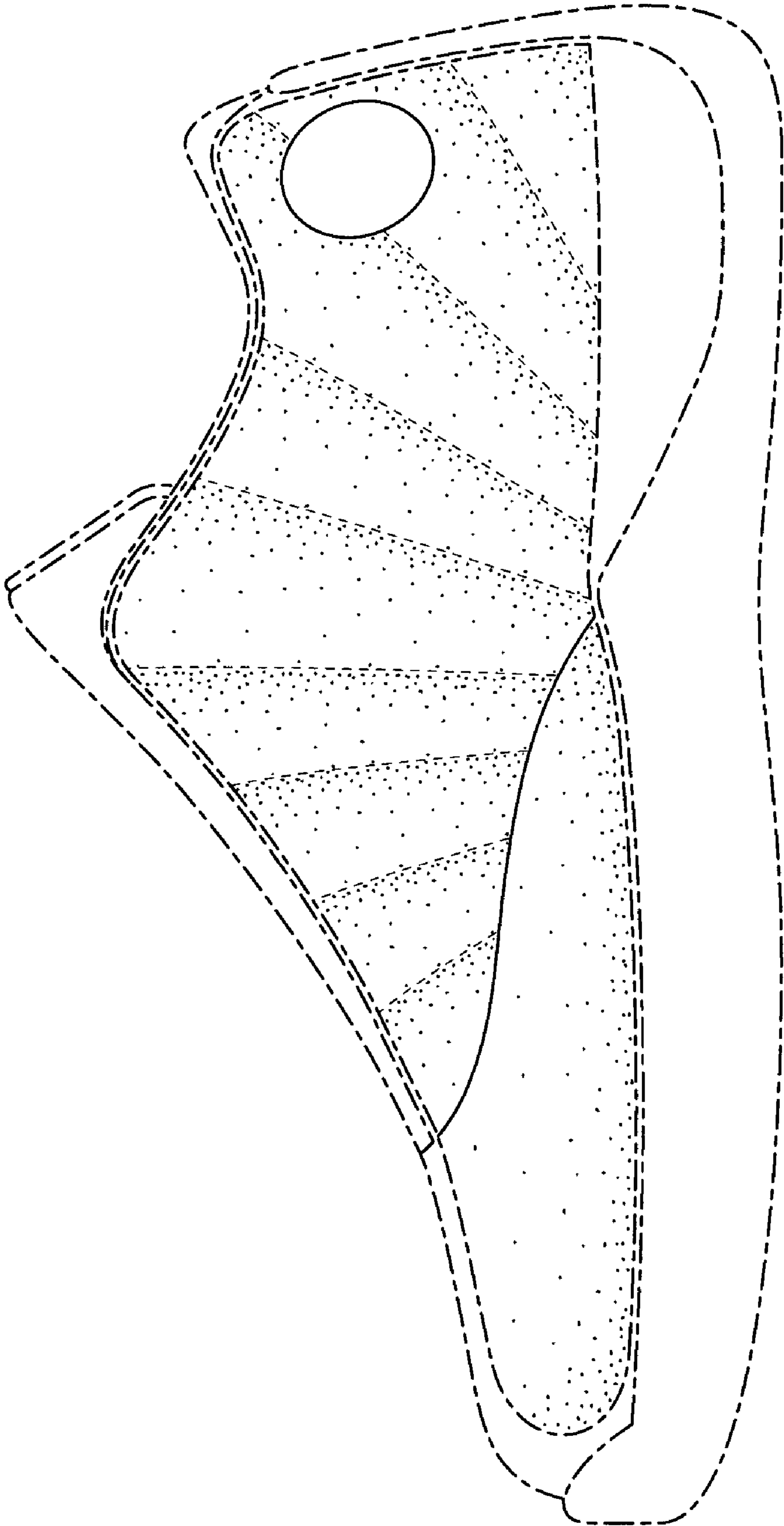


FIG. 6