



US00D573794S

(12) **United States Design Patent**
Izen et al.

(10) **Patent No.:** **US D573,794 S**
(45) **Date of Patent:** **** Jul. 29, 2008**

(54) **STRING CASE**

(75) Inventors: **Mark S. Izen**, Chestnut Hill, MA (US);
Craig Small, Framingham, MA (US)

(73) Assignee: **First Act Inc.**, Boston, MA (US)

(**) Term: **14 Years**

(21) Appl. No.: **29/267,635**

(22) Filed: **Oct. 18, 2006**

(51) **LOC (8) Cl.** **03-01**

(52) **U.S. Cl.** **D3/302; D9/428**

(58) **Field of Classification Search** D3/201,
D3/203.2, 205, 254, 273, 275, 294, 295, 302,
D3/904; D9/425-426, 428, 504; D27/186,
D27/189-190; D28/76, 82; 206/18, 314;
220/4.21, 4.24-4.25

See application file for complete search history.

(56) **References Cited**

U.S. PATENT DOCUMENTS

197,585	A *	11/1877	Ashman	206/314
251,299	A *	12/1881	Schmidt	206/18
411,773	A *	10/1889	Atkinson	220/4.24
488,005	A *	12/1892	Gripppith	229/72
D28,413	S *	3/1898	Tate	D9/504
607,130	A *	7/1898	Rapp	383/39
1,564,456	A *	12/1925	Taylor	220/4.24
2,654,468	A *	10/1953	Verde	206/18
D184,789	S *	3/1959	Zehntner	D9/504
2,991,899	A *	7/1961	Montalbano	220/4.24
D193,219	S *	7/1962	Burdick et al.	D9/780
D198,512	S *	6/1964	Burdick et al.	D9/772
D291,843	S *	9/1987	Searle	D3/302
5,205,431	A *	4/1993	Zinnbauer	220/326

D359,448	S *	6/1995	Aronson	D9/428
D360,528	S *	7/1995	Caligiuri	D3/303
5,957,282	A *	9/1999	Juszkiewicz et al.	206/314
D431,458	S *	10/2000	Bried et al.	D3/203.2
D476,233	S *	6/2003	Versace	D9/504
D476,572	S *	7/2003	Merritt	D9/504
D484,731	S *	1/2004	Tung	D6/632
D494,474	S *	8/2004	Houk et al.	D9/504
D498,678	S *	11/2004	Ames	D9/529
D503,889	S *	4/2005	Yeung	D9/549
D513,386	S *	1/2006	Pace et al.	D9/504
D514,936	S *	2/2006	Pace et al.	D9/504
D515,928	S *	2/2006	Pace	D9/504
D523,752	S *	6/2006	Bried et al.	D9/504
7,246,703	B1 *	7/2007	D'Aquisto	206/314
2003/0005813	A1 *	1/2003	Villanueva	84/453
2005/0269241	A1 *	12/2005	Brooks et al.	206/710

* cited by examiner

Primary Examiner—Philip Hyder

Assistant Examiner—Roselynn Cody

(74) *Attorney, Agent, or Firm*—Townsend and Townsend and Crew LLP

(57) **CLAIM**

The ornamental design for a string case, as shown and described.

DESCRIPTION


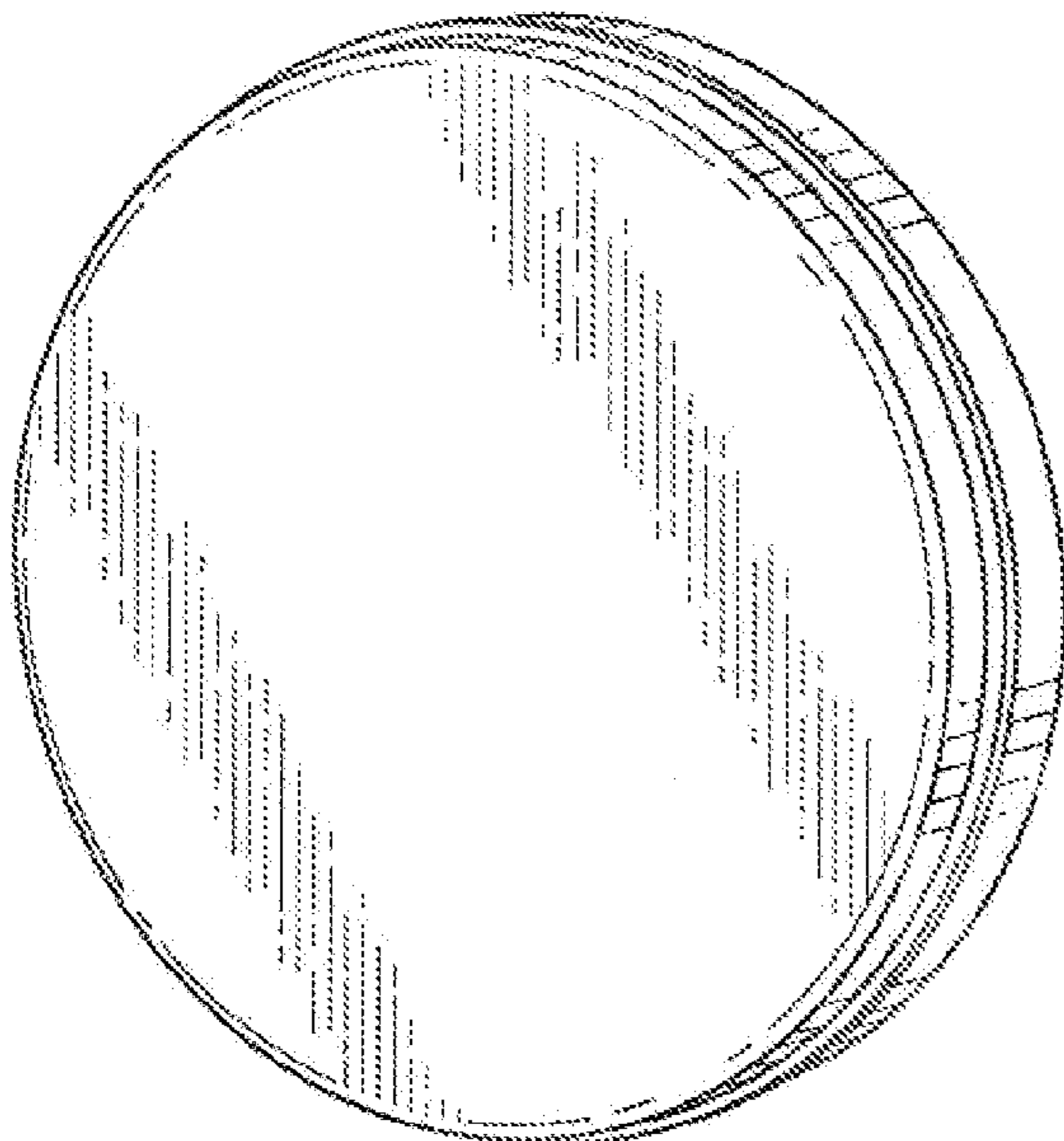
FIG. 1 is a front perspective view of a string case showing our new design;

FIG. 2 is a front elevational view thereof;

FIG. 3 is a rear elevational view of the embodiment of FIG. 1; and,

FIG. 4 is a side elevation view of the embodiment of FIG. 1.

1 Claim, 2 Drawing Sheets



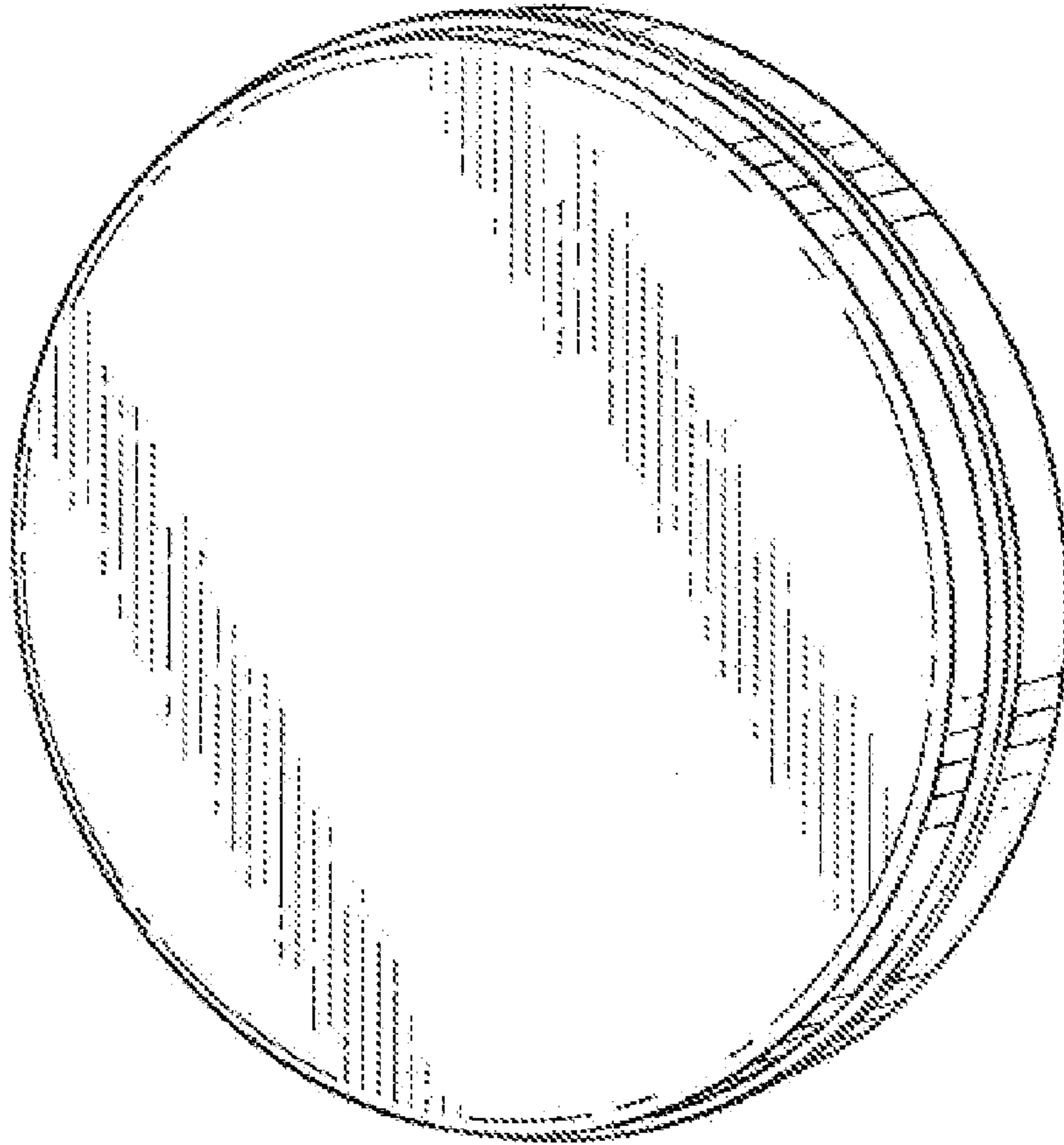


FIG. 1

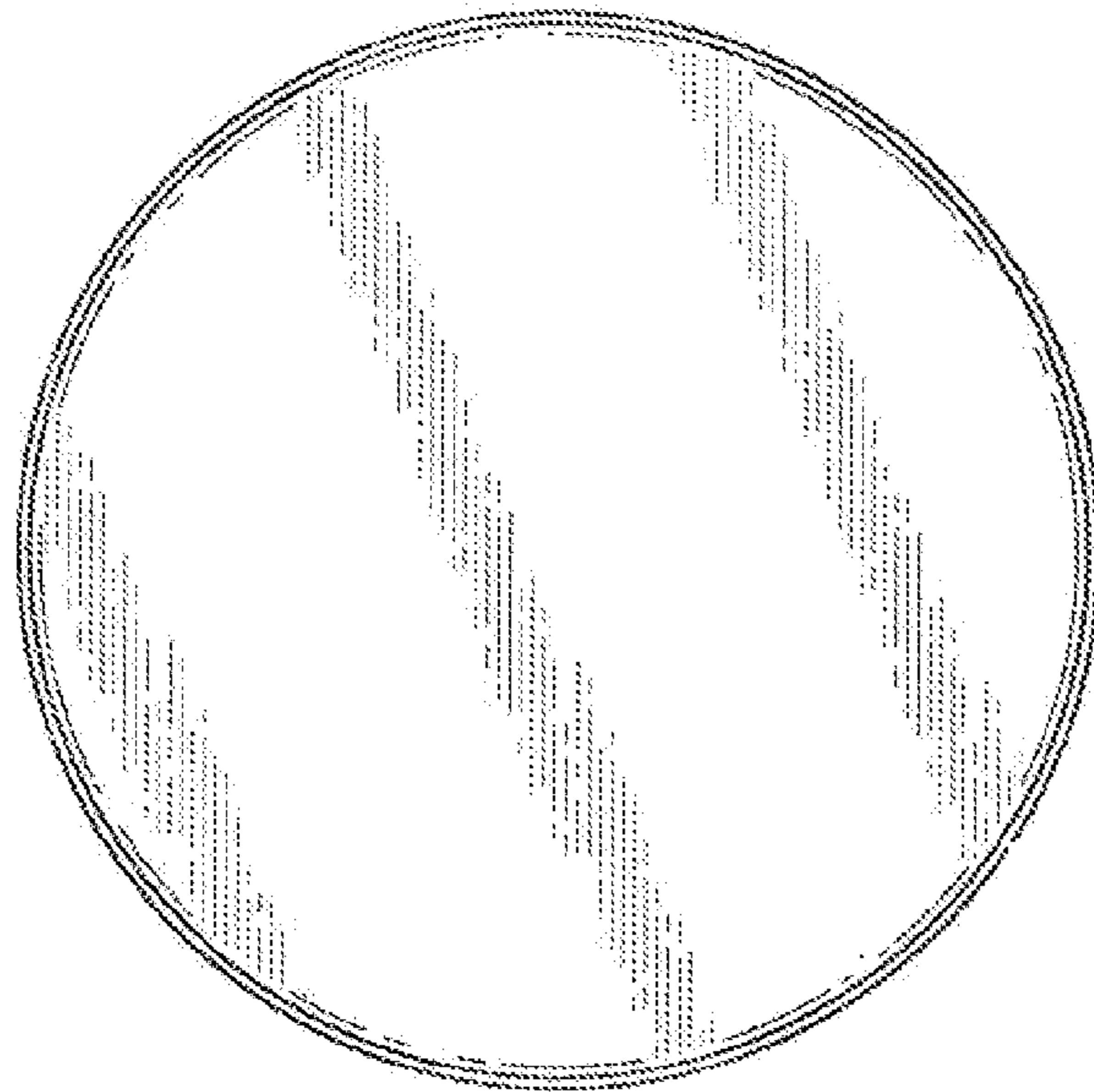


FIG. 2

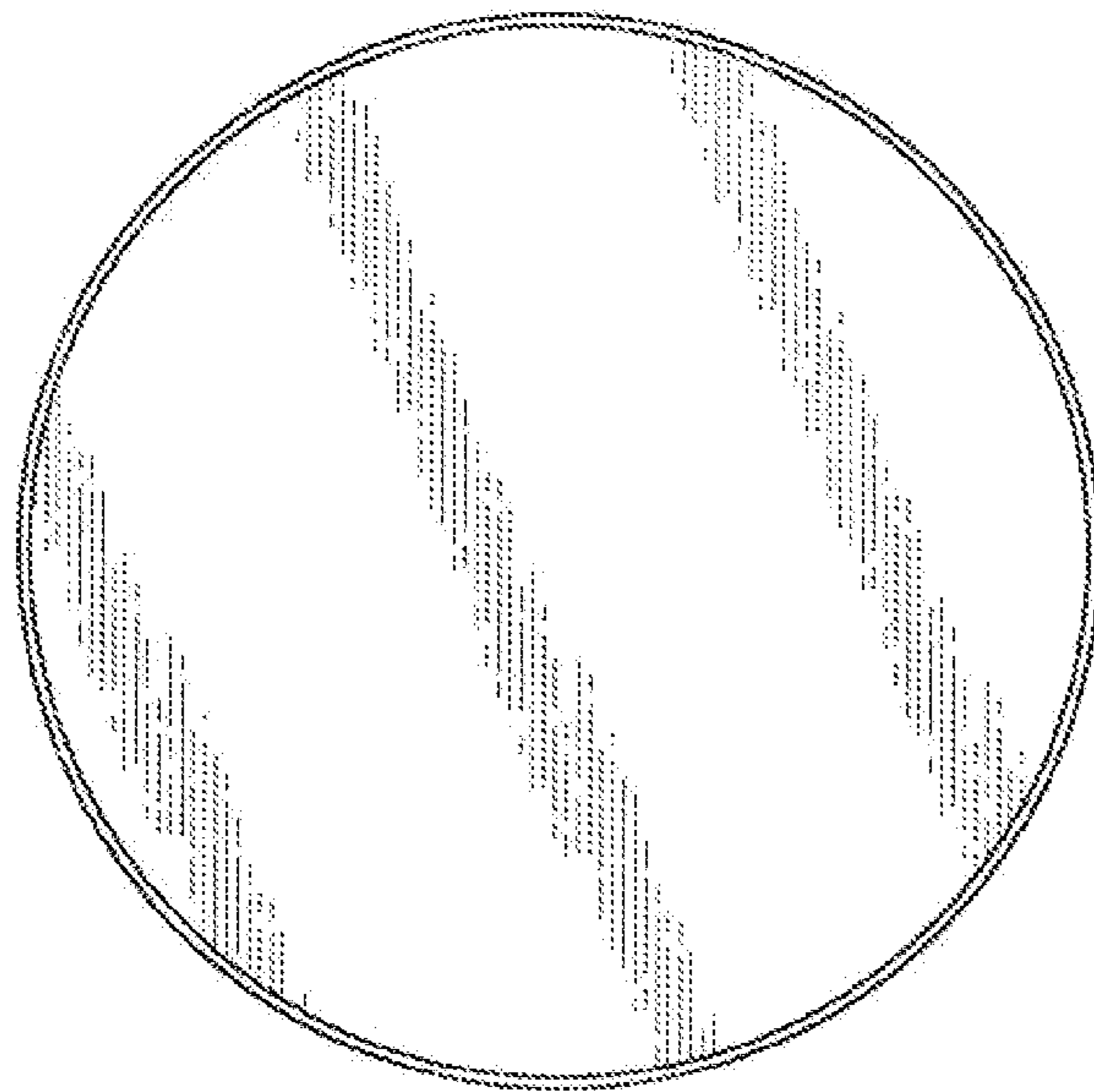


FIG. 3




FIG. 4