

US00D573016S

(12) **United States Design Patent**
Reinerio

(10) **Patent No.:** **US D573,016 S**
(45) **Date of Patent:** **** Jul. 15, 2008**

(54) **BOX**
(75) Inventor: **Piero Reinerio**, Turin (IT)
(73) Assignee: **Rituel De Vitalite Sarl**, Tunis (TN)
(**) Term: **14 Years**
(21) Appl. No.: **29/288,899**
(22) Filed: **Jun. 26, 2007**

D185,882 S * 8/1959 Bamberg D9/423
3,416,718 A * 12/1968 Nakayama 229/129
4,115,909 A * 9/1978 Corella 229/198.2
4,436,244 A * 3/1984 Morris 229/117.12
4,714,164 A * 12/1987 Bachner 206/518
5,050,775 A * 9/1991 Marquardt 222/93
D337,942 S * 8/1993 Artis D9/431
5,839,651 A * 11/1998 Teags et al. 229/125.32
D433,942 S * 11/2000 Persson et al. D9/432
D456,710 S * 5/2002 Persson D9/431
D467,798 S * 12/2002 Cohon D9/418
D534,072 S * 12/2006 Novos et al. D9/431

(30) **Foreign Application Priority Data**
Jan. 11, 2007 (EM) 000645007-0003

* cited by examiner

(51) **LOC (8) Cl.** **09-03**
(52) **U.S. Cl.** **D9/431**
(58) **Field of Classification Search** D9/430-433,
D9/414-418, 420-429, 560, 737, 756; D3/273,
D3/302; 206/421, 454, 457, 775-778, 784,
206/822; 220/500, 523-529, 552, 555; 229/100,
229/103.3, 104-106, 108, 108.1, 109, 110,
229/112-116, 116.1, 116.2, 117.15, 120,
229/125.015, 132, 138, 155, 162.1, 162.6,
229/162.7, 182.1, 213, 214, 247, 406, 407,
229/902, 911, 922, 930, 942

Primary Examiner—T. Chase Nelson
Assistant Examiner—Karen Acker
(74) *Attorney, Agent, or Firm*—James V. Costigan; Hedman
& Costigan, P.C.

See application file for complete search history.

(56) **References Cited**

U.S. PATENT DOCUMENTS

1,365,250 A * 1/1921 Labombarde 229/113
1,931,293 A * 10/1933 Morck 206/362.4
2,358,790 A * 9/1944 Carruth 229/132
2,442,161 A * 5/1948 Bergstein 53/411

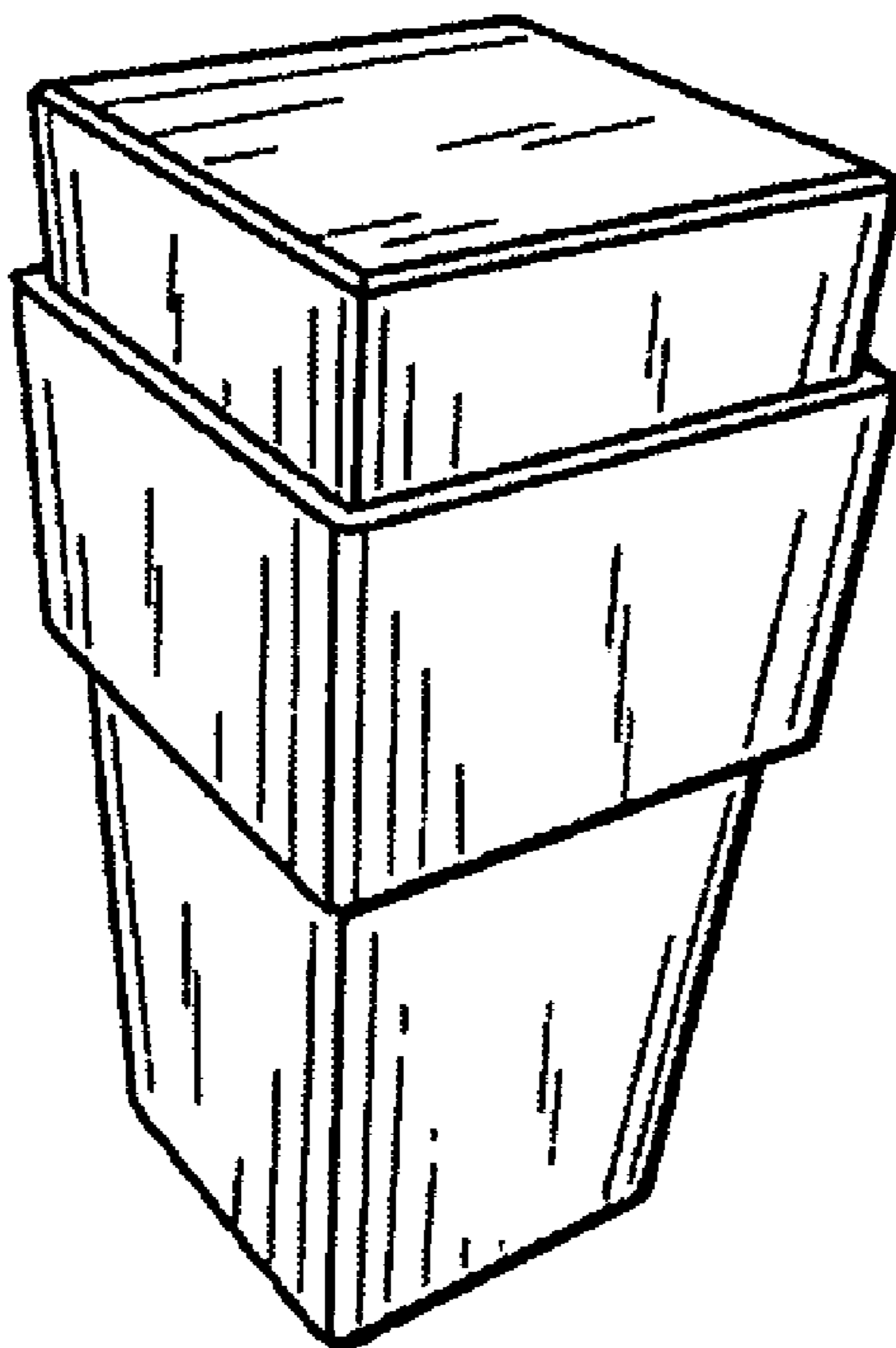
(57) **CLAIM**

The ornamental design for a box, as shown and described.

DESCRIPTION

FIG. 1 is a front view of the box embodying my new design;
FIG. 2 is a rear view of the box of FIG. 1;
FIG. 3 is a right side view of the box of FIG. 1;
FIG. 4 is a left side view of the box of FIG. 1;
FIG. 5 is a top plan view of the box of FIG. 1;
FIG. 6 is a bottom plan view of the box of FIG. 1; and,
FIG. 7 is a top perspective view of the box of FIG. 1.

1 Claim, 1 Drawing Sheet



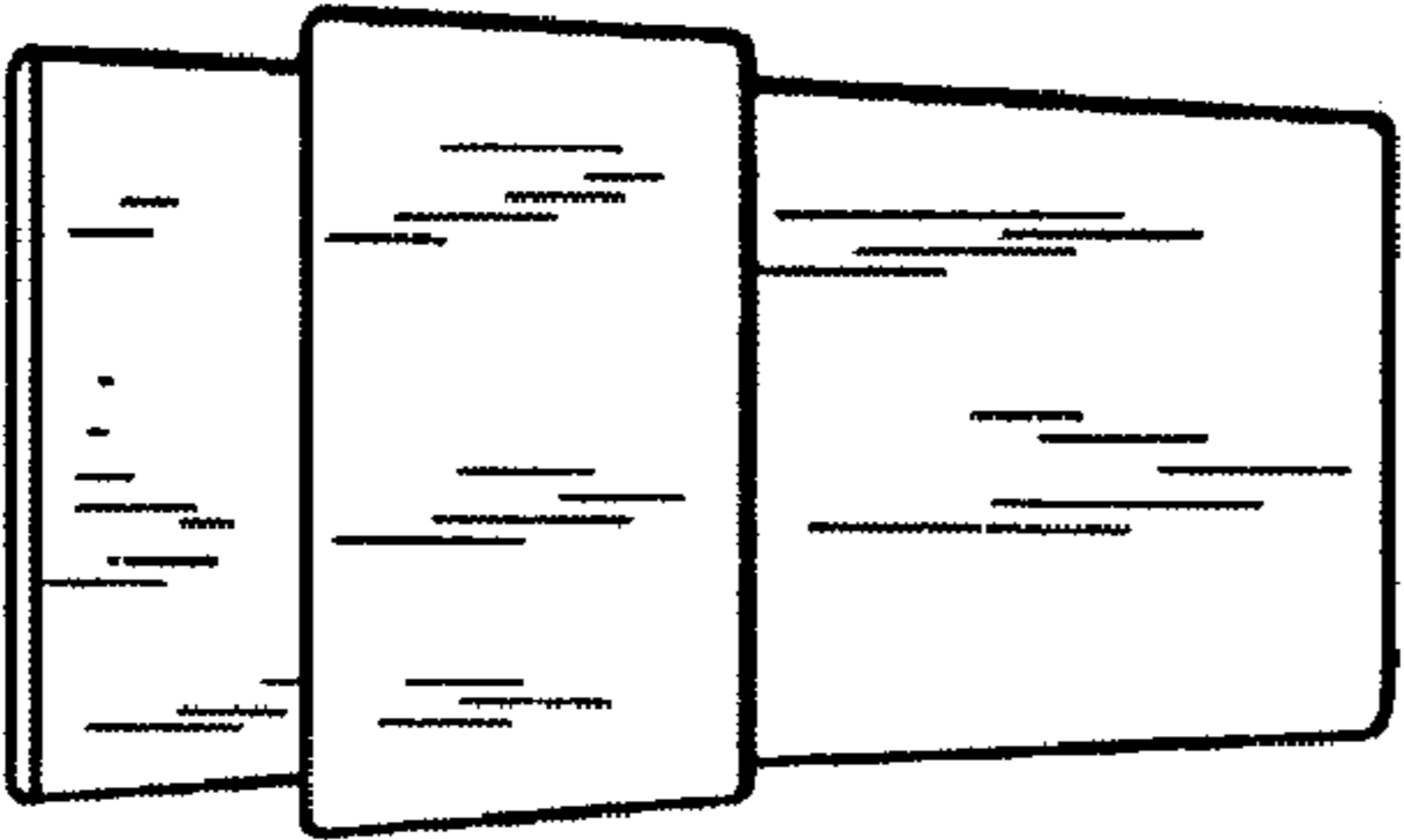


Fig. 1

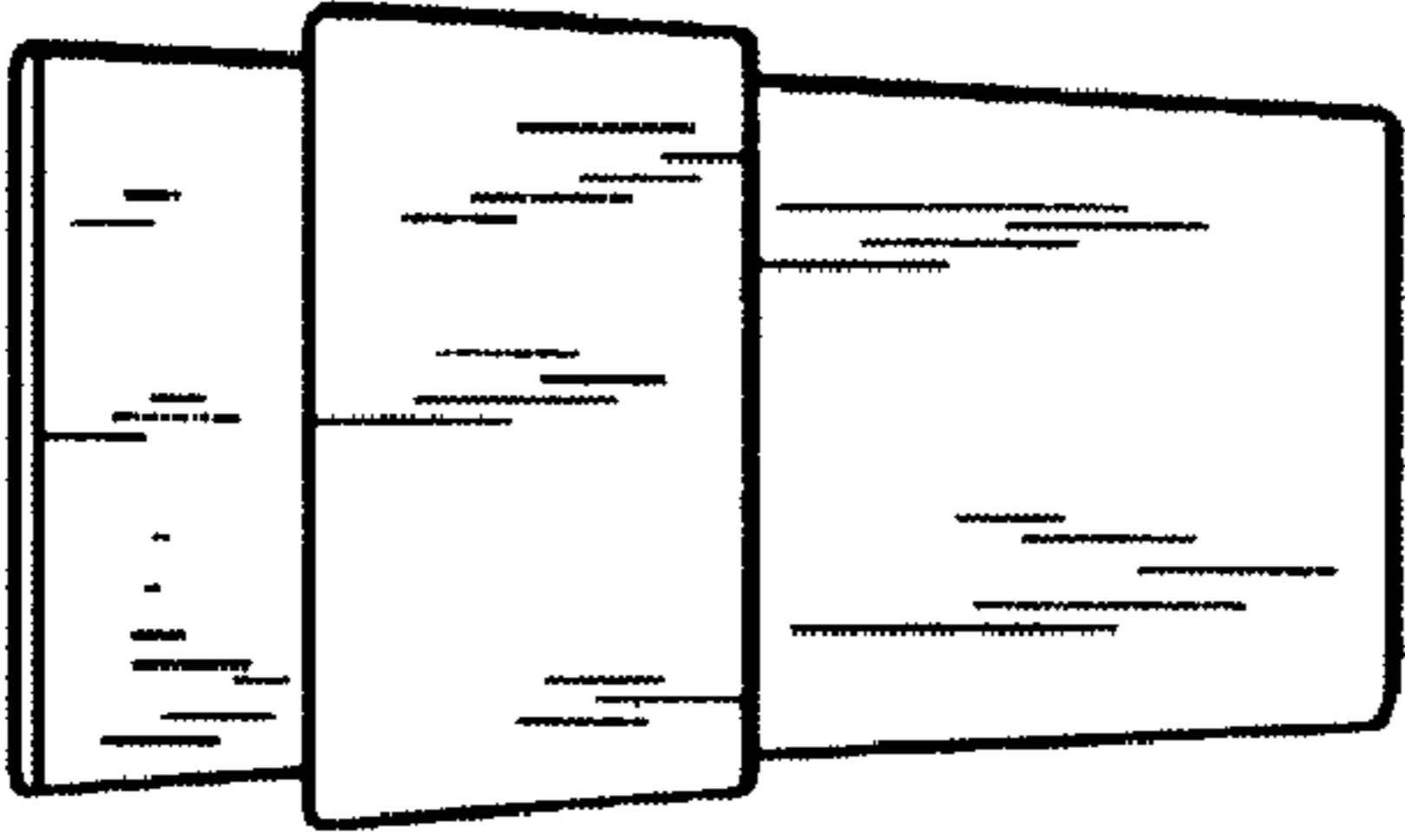


Fig. 2

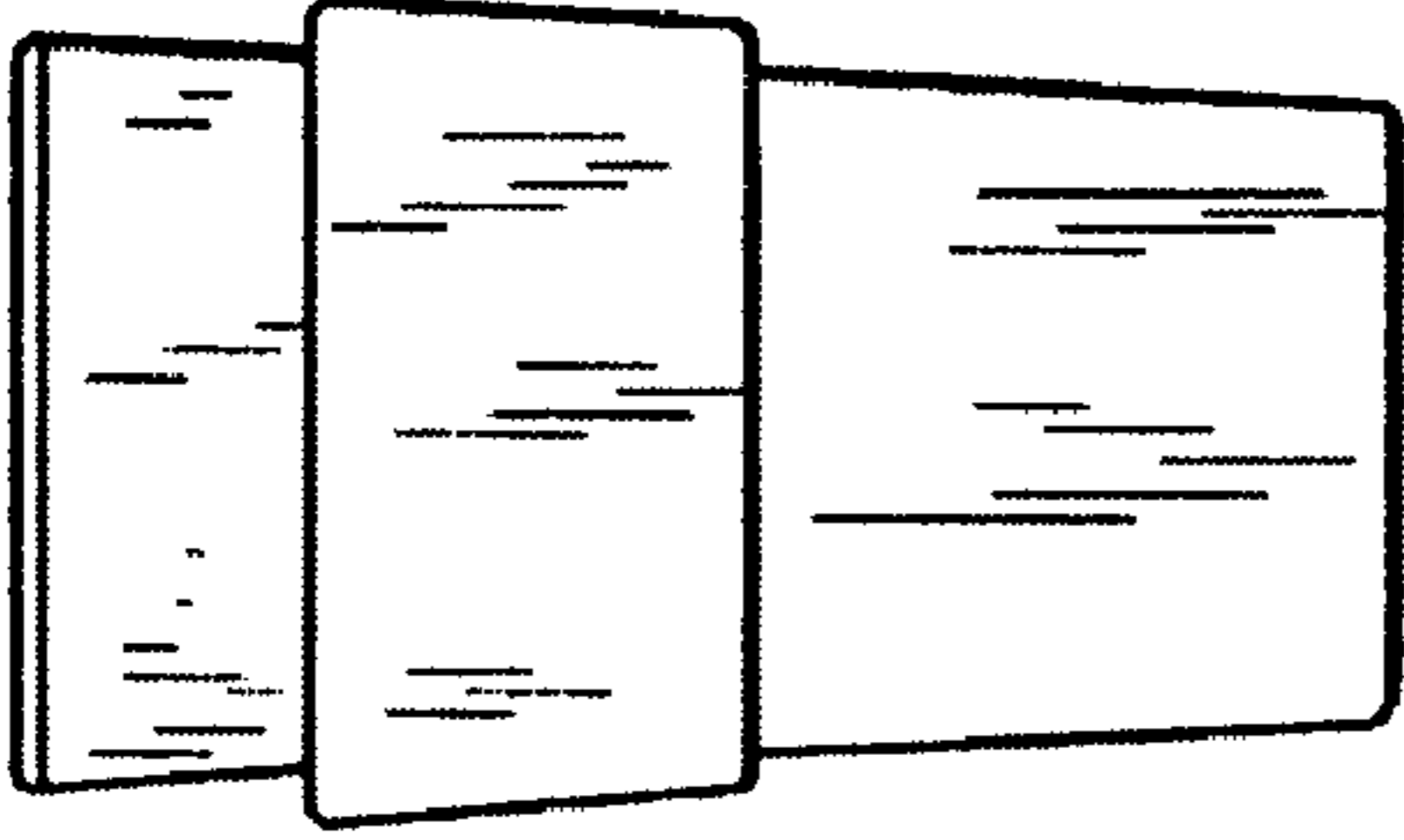


Fig. 3

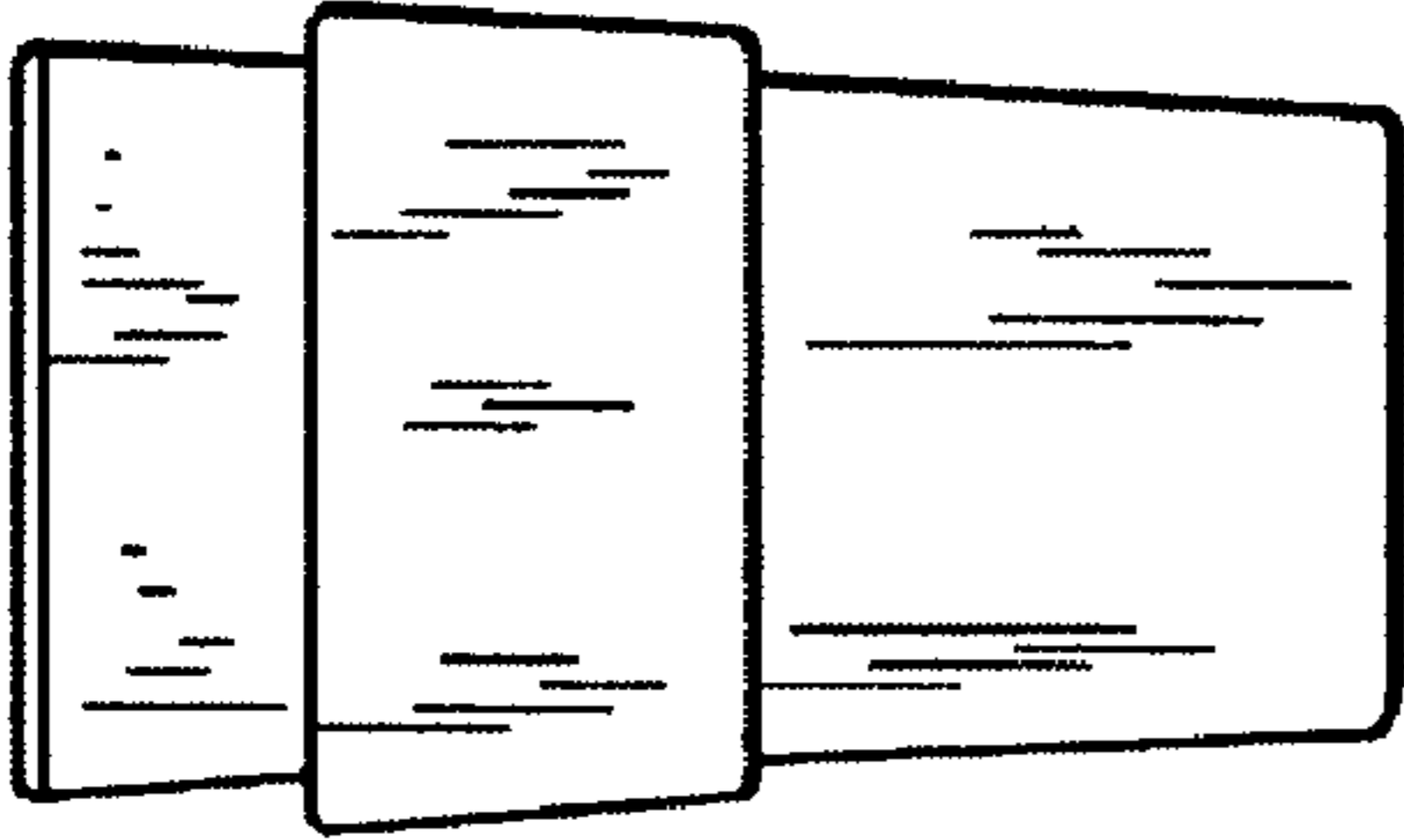


Fig. 4




Fig. 5




Fig. 6




Fig. 7