

US00D570413S

(12) **United States Design Patent**
Zhao et al.

(10) **Patent No.:** **US D570,413 S**
(45) **Date of Patent:** **** Jun. 3, 2008**

- (54) **PEN**
- (75) Inventors: **Feng Zhao**, Ningbo (CN); **Liming Li**, Ningbo (CN)
- (73) Assignee: **Beifa Group Co., Ltd.**, Ningbo (CN)
- (**) Term: **14 Years**
- (21) Appl. No.: **29/276,215**
- (22) Filed: **Jan. 18, 2007**
- (30) **Foreign Application Priority Data**
Jul. 18, 2006 (CN) 2006 3 0122799
- (51) **LOC (8) Cl.** **19-06**
- (52) **U.S. Cl.** **D19/50**
- (58) **Field of Classification Search** D19/35,
D19/36, 41-51, 53-57; 24/11 F, 11 P, 11 R;
401/52, 99, 100, 104-109, 192, 195, 196
See application file for complete search history.

- D482,397 S * 11/2003 Hui D19/43
- D483,066 S 12/2003 Takanashi
- D484,537 S 12/2003 Arita
- D489,088 S 4/2004 Arita
- D507,299 S 7/2005 Qiu
- D510,598 S 10/2005 Qiu

OTHER PUBLICATIONS

Qiu, Z., et al., U.S. Appl. No. 29/249,784, filed Oct. 20, 2006.
Qiu, Z., et al., U.S. Appl. No. 29/249,928, filed Oct. 26, 2006.
Qiu, Z., U.S. Appl. No. 29/250,578, filed Nov. 21, 2006.
Zhao, F., et al., U.S. Appl. No. 29/276,200, filed Jan. 18, 2007.

* cited by examiner

Primary Examiner—Elizabeth A Albert
(74) *Attorney, Agent, or Firm*—Christensen O'Connor Johnson Kindness PLLC

(56) **References Cited**

U.S. PATENT DOCUMENTS

- D196,691 S * 10/1963 Sherman D19/51
- D219,797 S * 1/1971 Shimano D19/51
- D223,688 S * 5/1972 Schnur D19/49
- D253,060 S * 10/1979 Itoh D19/48
- D259,792 S * 7/1981 Itoh et al. D19/51
- D266,769 S * 11/1982 Camps D19/51
- D277,393 S * 1/1985 Oyabu D19/51
- D294,599 S * 3/1988 Funahashi et al. D19/48
- D330,725 S 11/1992 Samuel
- D339,822 S 9/1993 Mock
- D404,426 S 1/1999 Takanashi
- D426,572 S 6/2000 Salemme
- D454,368 S 3/2002 Pellissa Beneyto
- D454,588 S 3/2002 Takanashi
- D462,386 S 9/2002 Iwase

(57) **CLAIM**

The ornamental design for a pen, as shown and described.

DESCRIPTION

FIG. 1 is a lower front left perspective view of a pen showing our new design;
FIG. 2 is a lower rear right perspective view of the pen shown in FIG. 1, with the pen cap removed and placed on the opposite end of the pen;
FIG. 3 is an exploded lower front right perspective view of the pen shown in FIG. 1;
FIG. 4 is a top plan view of the pen shown in FIG. 1;
FIG. 5 is a bottom plan view thereof;
FIG. 6 is a left side elevation view thereof;
FIG. 7 is a front elevation view thereof;
FIG. 8 is a right side elevation view thereof; and,
FIG. 9 is a rear elevation view thereof.

1 Claim, 4 Drawing Sheets

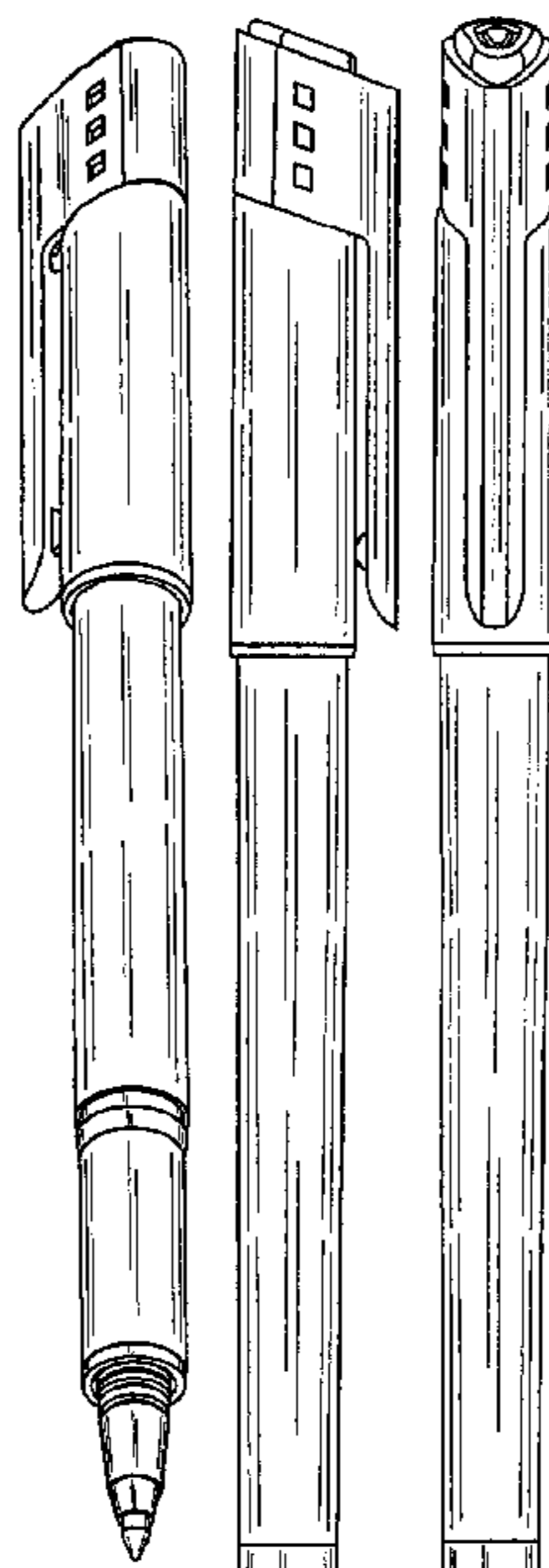


Fig. 1.

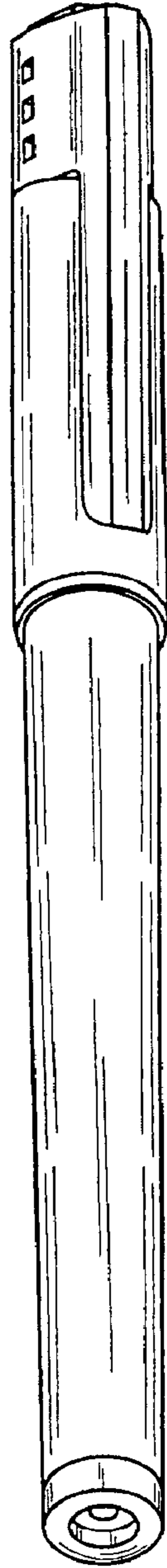
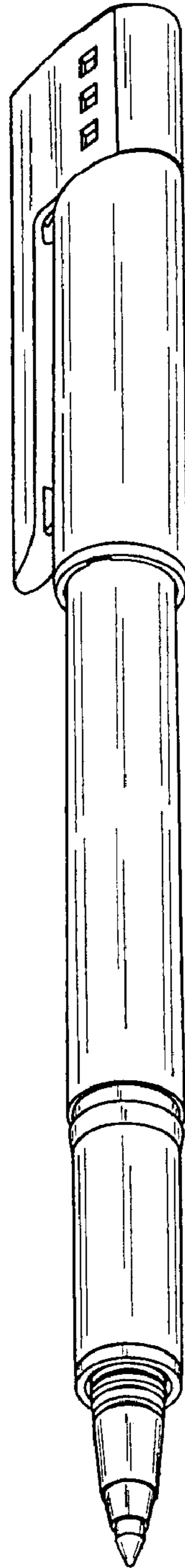


Fig. 2.



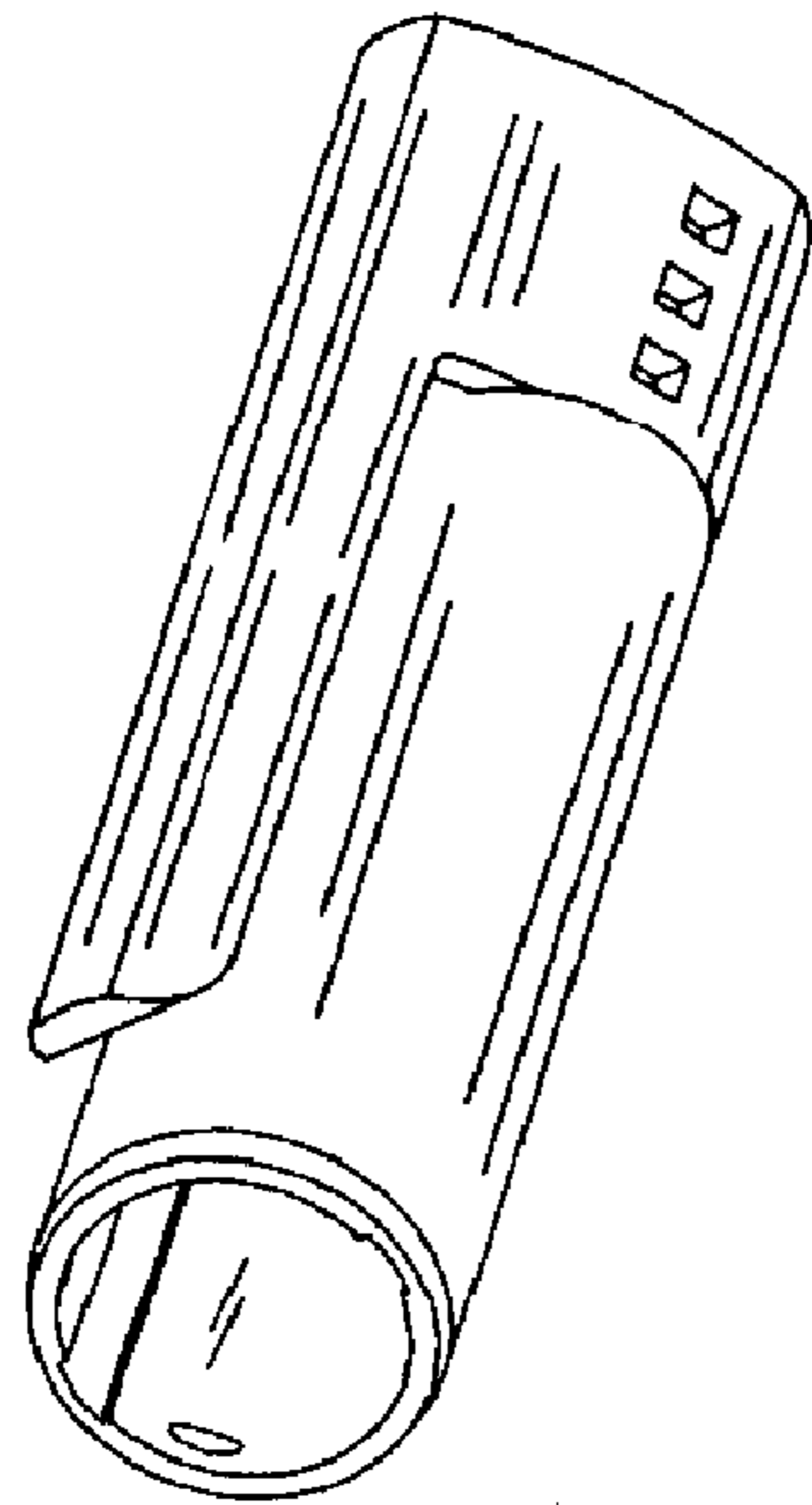


Fig. 3.

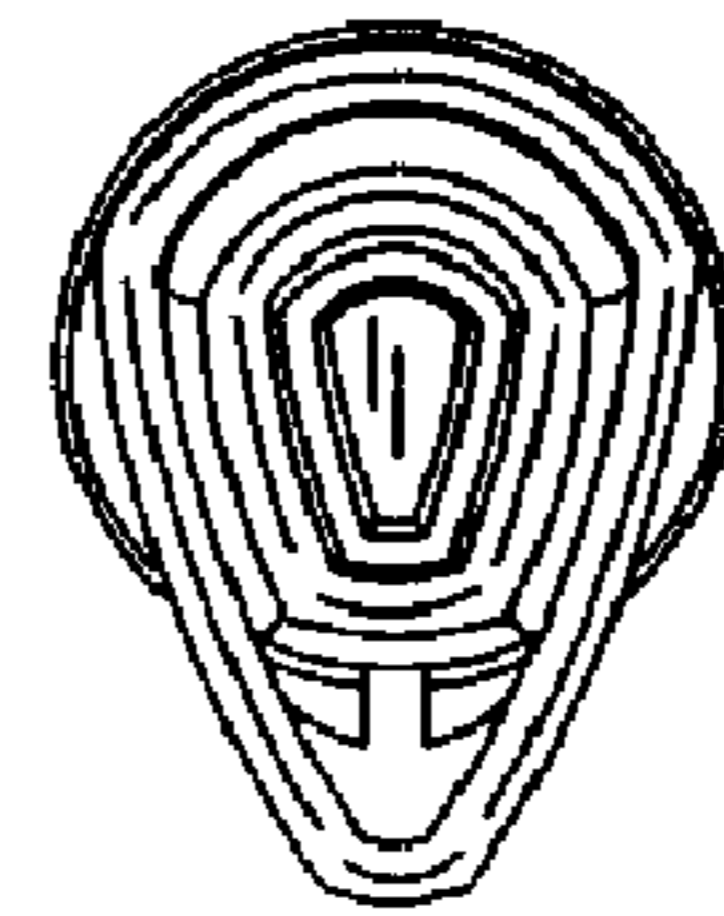



Fig. 4.

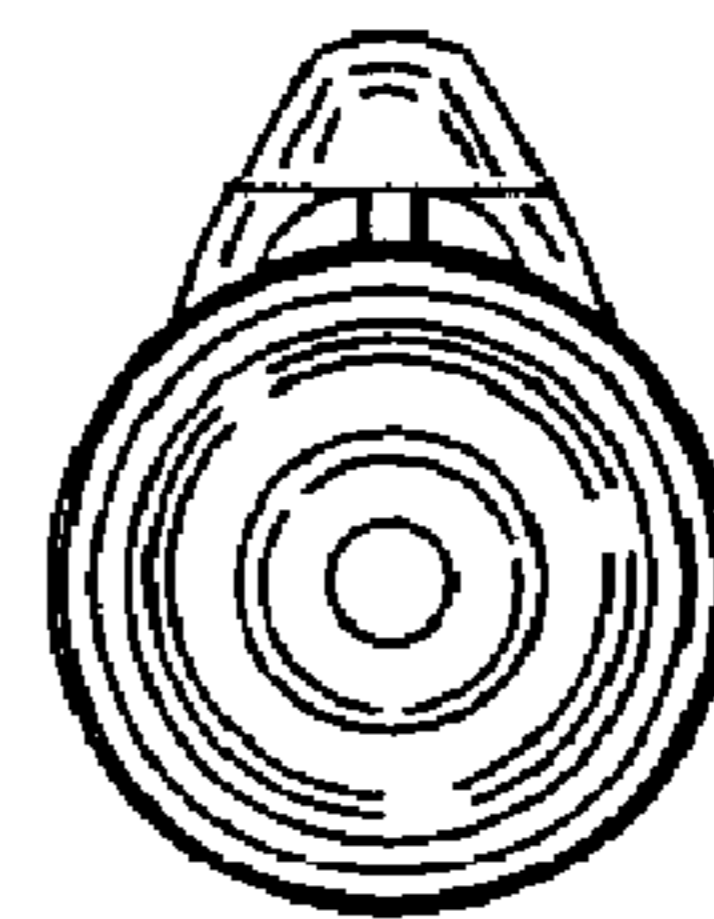


Fig. 5.




Fig. 6.




Fig. 7.

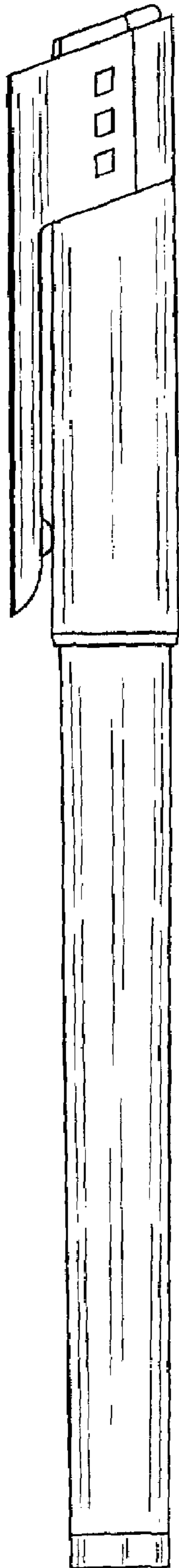


Fig. 8.




Fig. 9.

UNITED STATES PATENT AND TRADEMARK OFFICE
CERTIFICATE OF CORRECTION

PATENT NO. : Des. 570,413 S
APPLICATION NO. : 29/276215
DATED : June 3, 2008
INVENTOR(S) : F. Zhao et al.

Page 1 of 1

It is certified that error appears in the above-identified patent and that said Letters Patent is hereby corrected as shown below:

On the title page, item:

COLUMN **LINE**

(30) Foreign
Pg. 1, col. 1 Application
 Priority
 Data

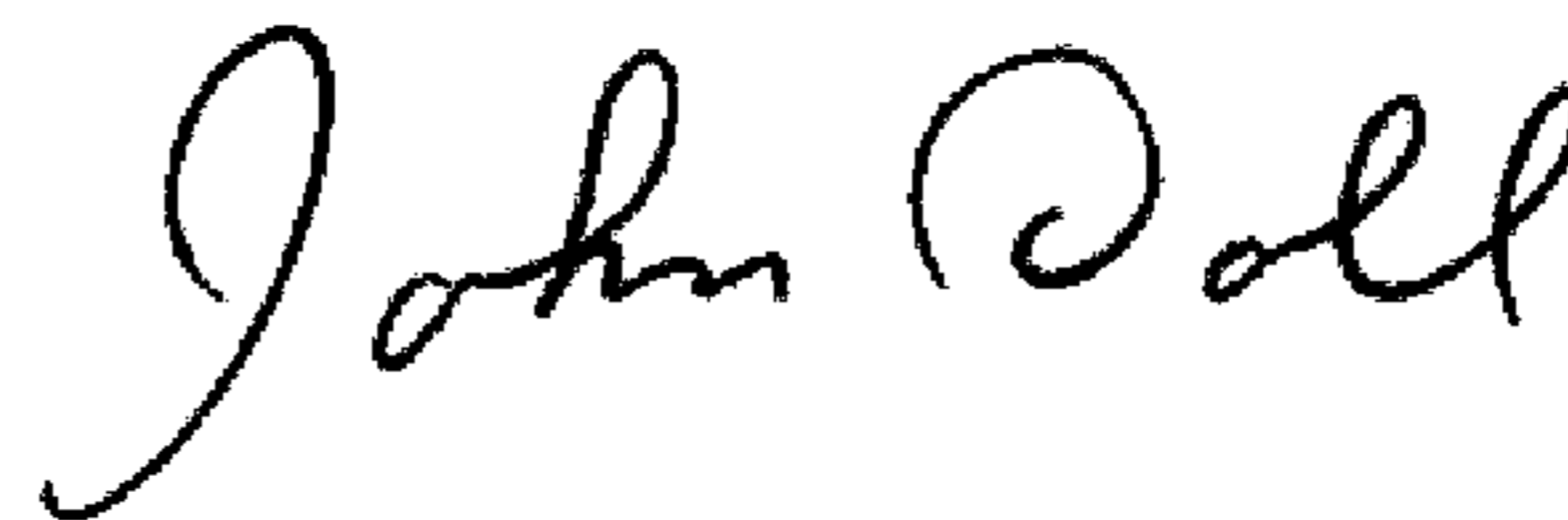
“2006 3 0122799” should read
--2006 3 0122799.8--

Pg. 1, col. 2 Primary
 Examiner

“Elizabeth A Albert” should read
--Elizabeth A. Albert--

Signed and Sealed this

Nineteenth Day of May, 2009



JOHN DOLL
Acting Director of the United States Patent and Trademark Office