



US00D565181S

(12) **United States Design Patent**
Anitua Aldecoa

(10) **Patent No.:** **US D565,181 S**
(45) **Date of Patent:** **** Mar. 25, 2008**

(54) **DENTAL IMPLANT**

(75) Inventor: **Eduardo Anitua Aldecoa**, Vitoria (ES)

(73) Assignee: **BTI, I+D, S.L.**, Vitoria (ES)

(**) Term: **14 Years**

(21) Appl. No.: **29/262,121**

(22) Filed: **Jun. 27, 2006**

(30) **Foreign Application Priority Data**

Dec. 27, 2005 (ES) 502609

(51) **LOC (8) Cl.** **24-03**

(52) **U.S. Cl.** **D24/156**

(58) **Field of Classification Search** D24/155-157,
D24/133, 107; 623/1.13-1.23, 17.11; 604/1.02,
604/103.02; 433/141.3, 121, 174; 81/119;
D8/388, 394, 387, 312

See application file for complete search history.

(56) **References Cited**

U.S. PATENT DOCUMENTS

D263,878	S *	4/1982	Edwardson	D24/156
5,061,181	A *	10/1991	Niznick	433/174
D330,767	S *	11/1992	Jorneus	D24/156
5,195,892	A *	3/1993	Gersberg	433/174
RE35,784	E *	5/1998	Linkow et al.	433/174
D411,009	S *	6/1999	Asfora	D24/155
6,048,204	A *	4/2000	Klardie et al.	433/174
6,102,703	A *	8/2000	Day	433/174
6,196,842	B1 *	3/2001	Jorneus	433/174
6,206,922	B1 *	3/2001	Zdeblick et al.	623/17.11
D446,859	S *	8/2001	Hurson	D24/156
D454,952	S *	3/2002	Ku et al.	D24/155
D455,212	S *	4/2002	Albrektsson et al.	D24/155
6,371,989	B1 *	4/2002	Chauvin et al.	623/17.11
6,375,465	B1 *	4/2002	Engman et al.	433/174
6,382,976	B1 *	5/2002	Wagner	433/174
6,402,515	B1 *	6/2002	Palti et al.	433/174

6,406,296	B1 *	6/2002	Hollander et al.	433/174
6,503,083	B2 *	1/2003	Chen	433/174
D470,939	S *	2/2003	Daftary	D24/156
6,547,564	B1 *	4/2003	Hansson	433/174
6,679,701	B1 *	1/2004	Blacklock	433/174
6,824,564	B2 *	11/2004	Crozet	623/17.11
6,827,575	B1 *	12/2004	Jorneus	433/174
6,846,180	B1 *	1/2005	Joos	433/174
D503,803	S *	4/2005	Shalaby et al.	D24/156
6,887,077	B2 *	5/2005	Porter et al.	433/174
6,905,512	B2 *	6/2005	Paes et al.	623/17.11
D507,052	S *	7/2005	Wohrle	D24/156
7,008,228	B2 *	3/2006	Bjorn et al.	433/174
7,056,341	B2 *	6/2006	Crozet	623/17.11
7,112,063	B2 *	9/2006	Bulard et al.	433/174
7,192,446	B2 *	3/2007	Shapiro et al.	623/17.11
7,198,488	B2 *	4/2007	Lang et al.	433/174

* cited by examiner

Primary Examiner—Charles A. Rademaker

(74) *Attorney, Agent, or Firm*—Browdy and Neimark

(57) **CLAIM**

The ornamental design for a dental implant, as shown and described.

DESCRIPTION

FIG. 1 is a perspective view of a dental implant showing my new design;

FIG. 2 is side elevation thereof;

FIG. 3 is a top plan view thereof;

FIG. 4 is a bottom plan view thereof;

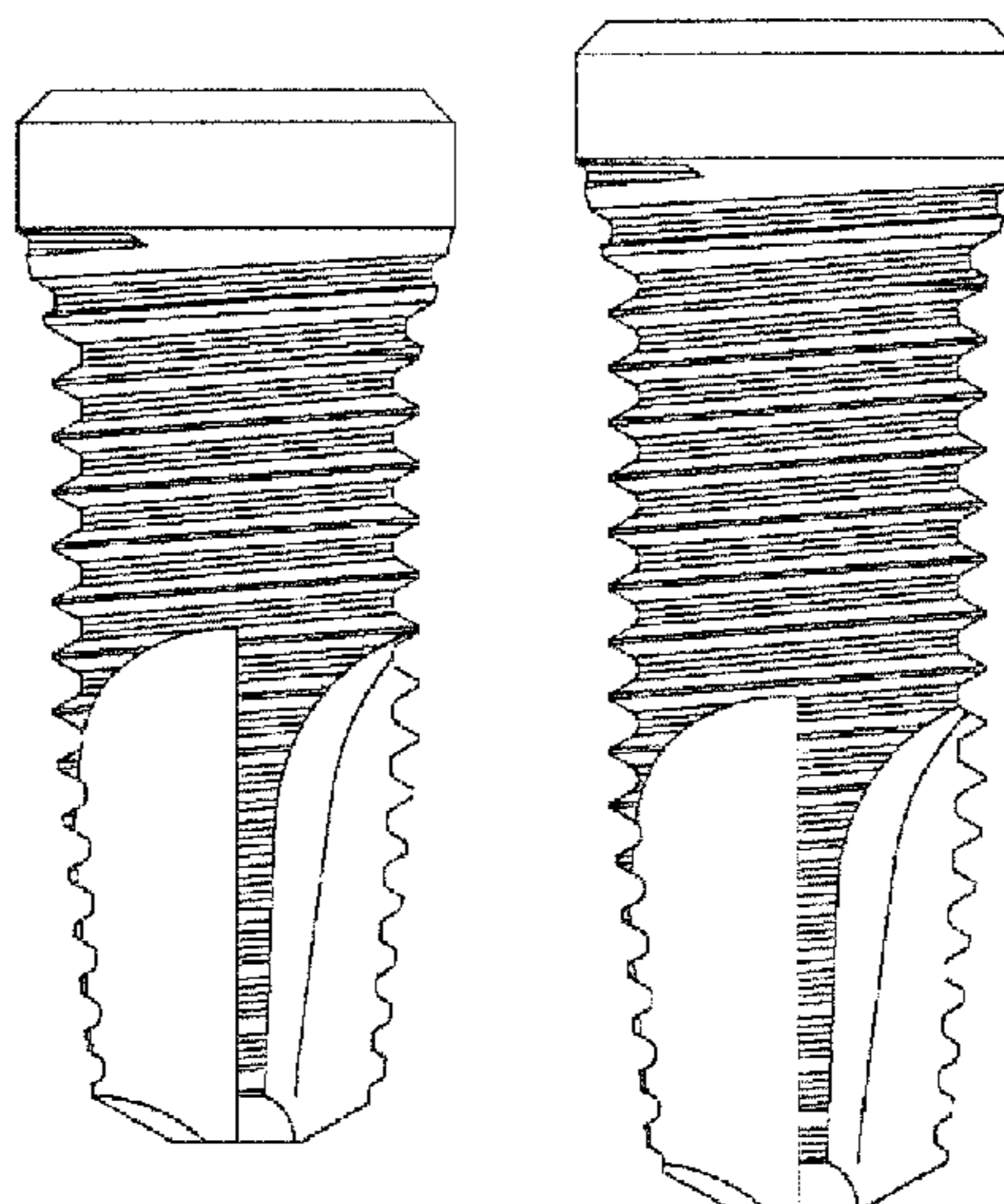
FIG. 5 is a perspective view of a modified embodiment of the design shown in FIGS. 1 through 4;

FIG. 6 is a side elevation thereof;

FIG. 7 is a top plan view thereof; and,

FIG. 8 is a bottom plan view thereof.

1 Claim, 2 Drawing Sheets



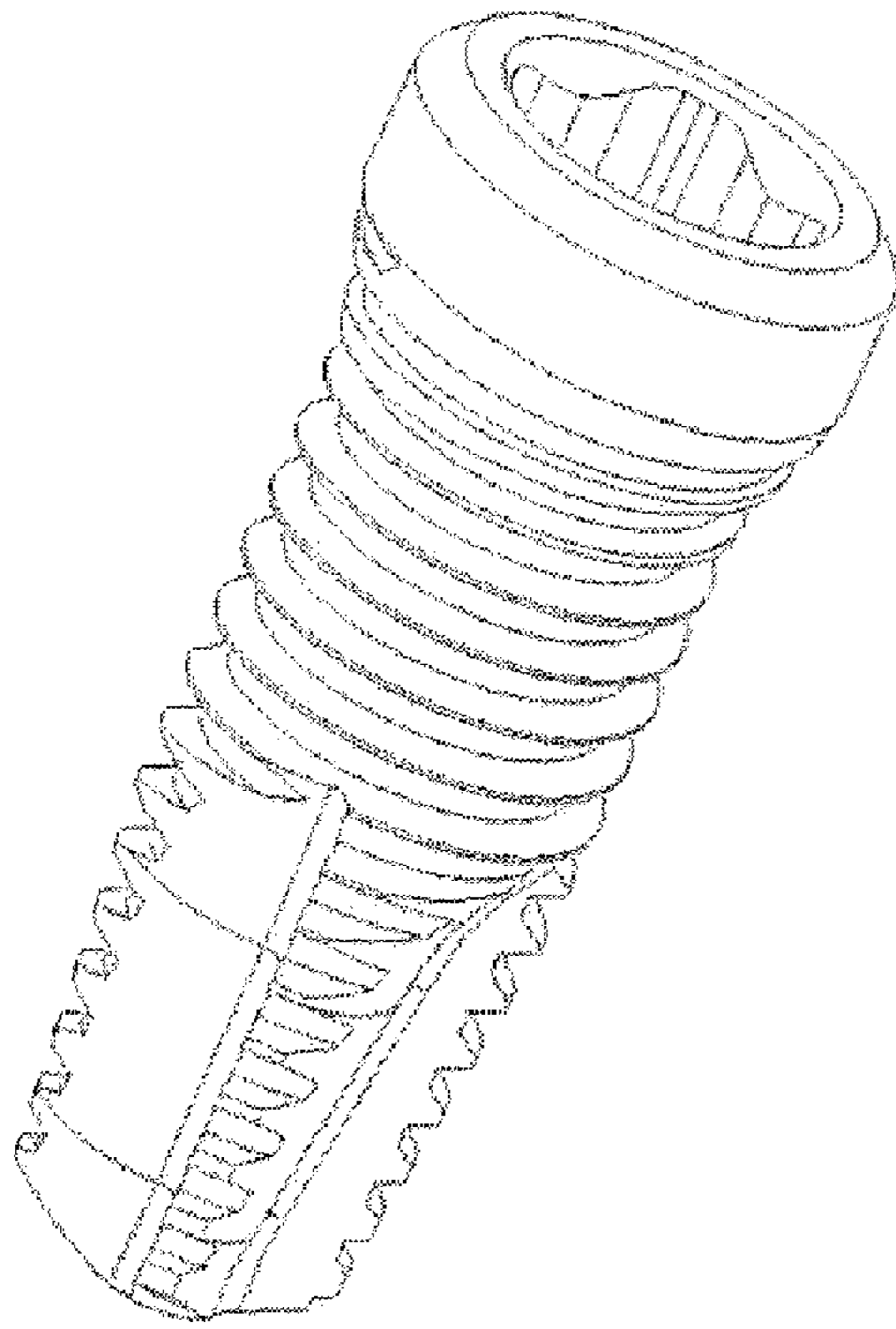


Fig. 1

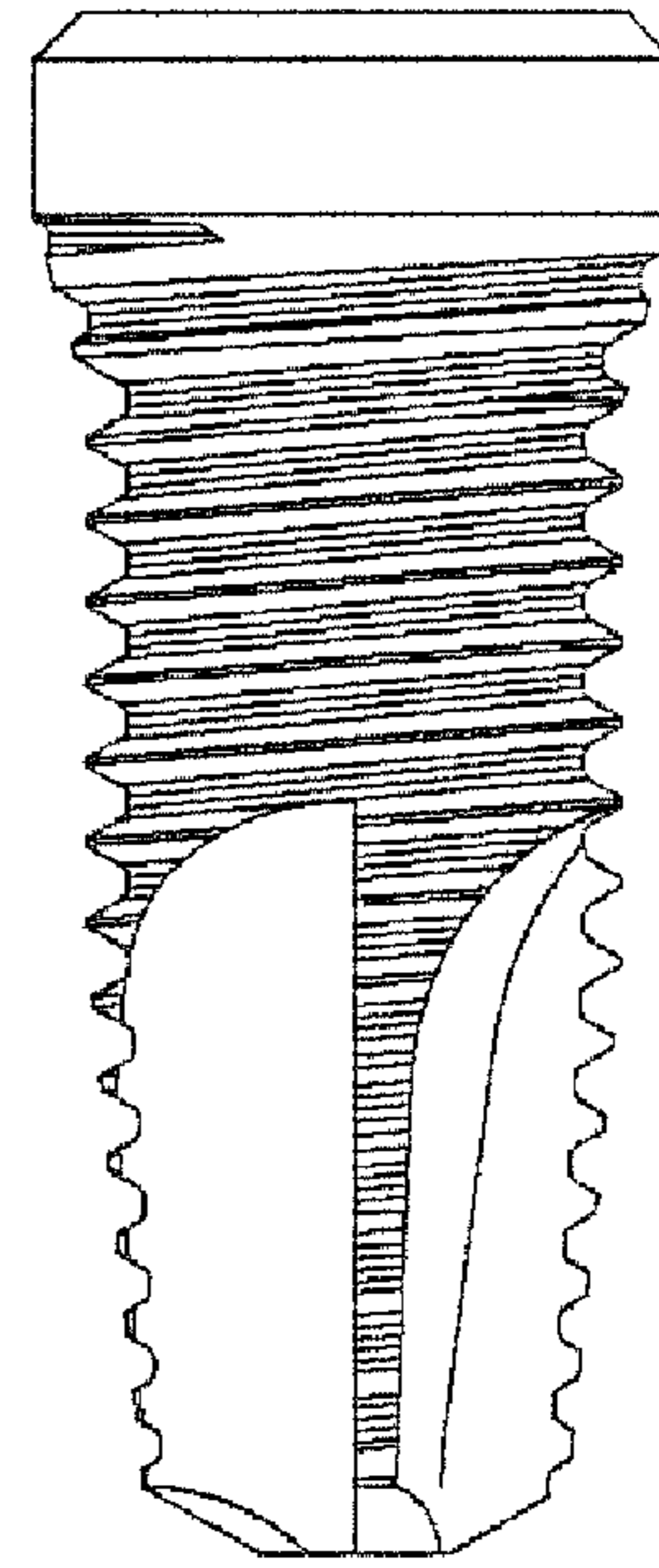


Fig. 2

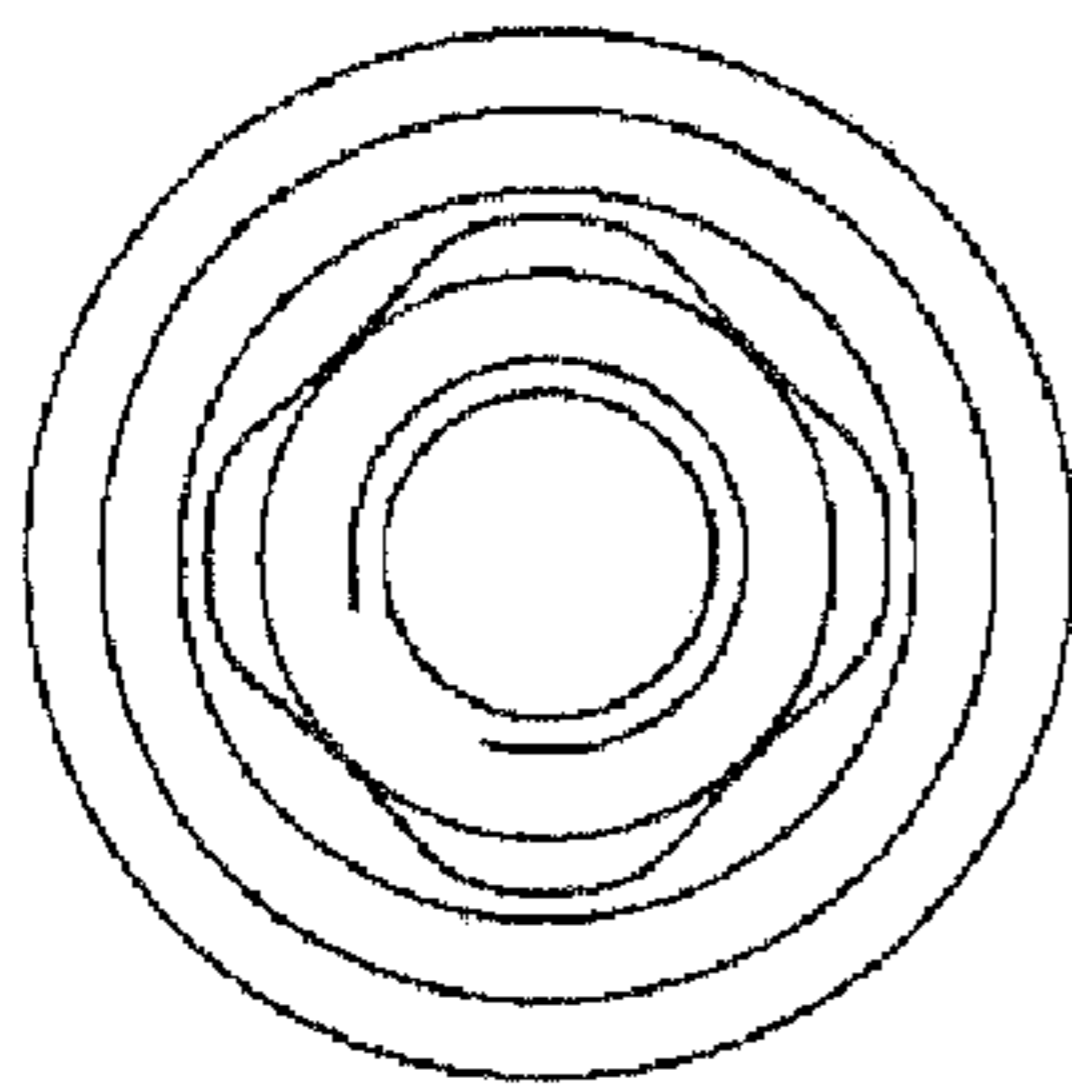


Fig. 3

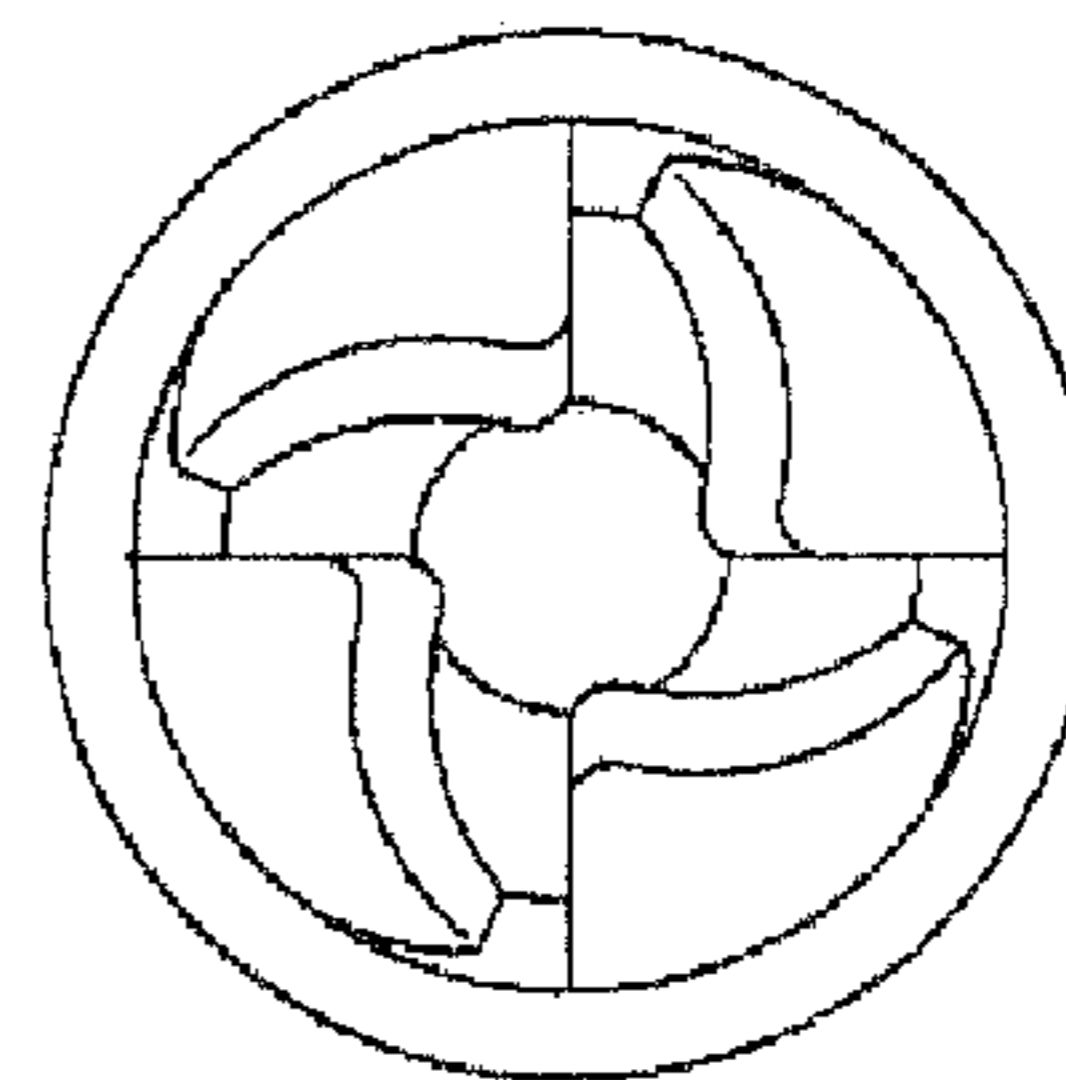


Fig. 4

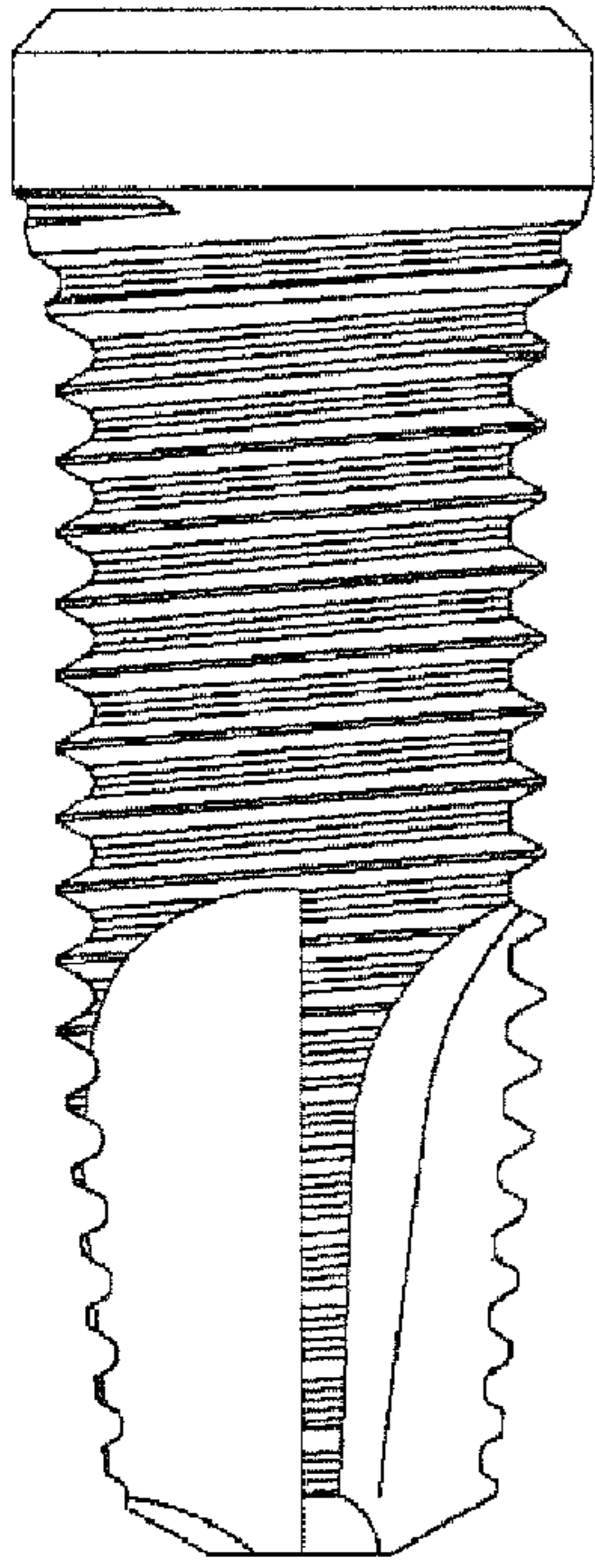


Fig. 6

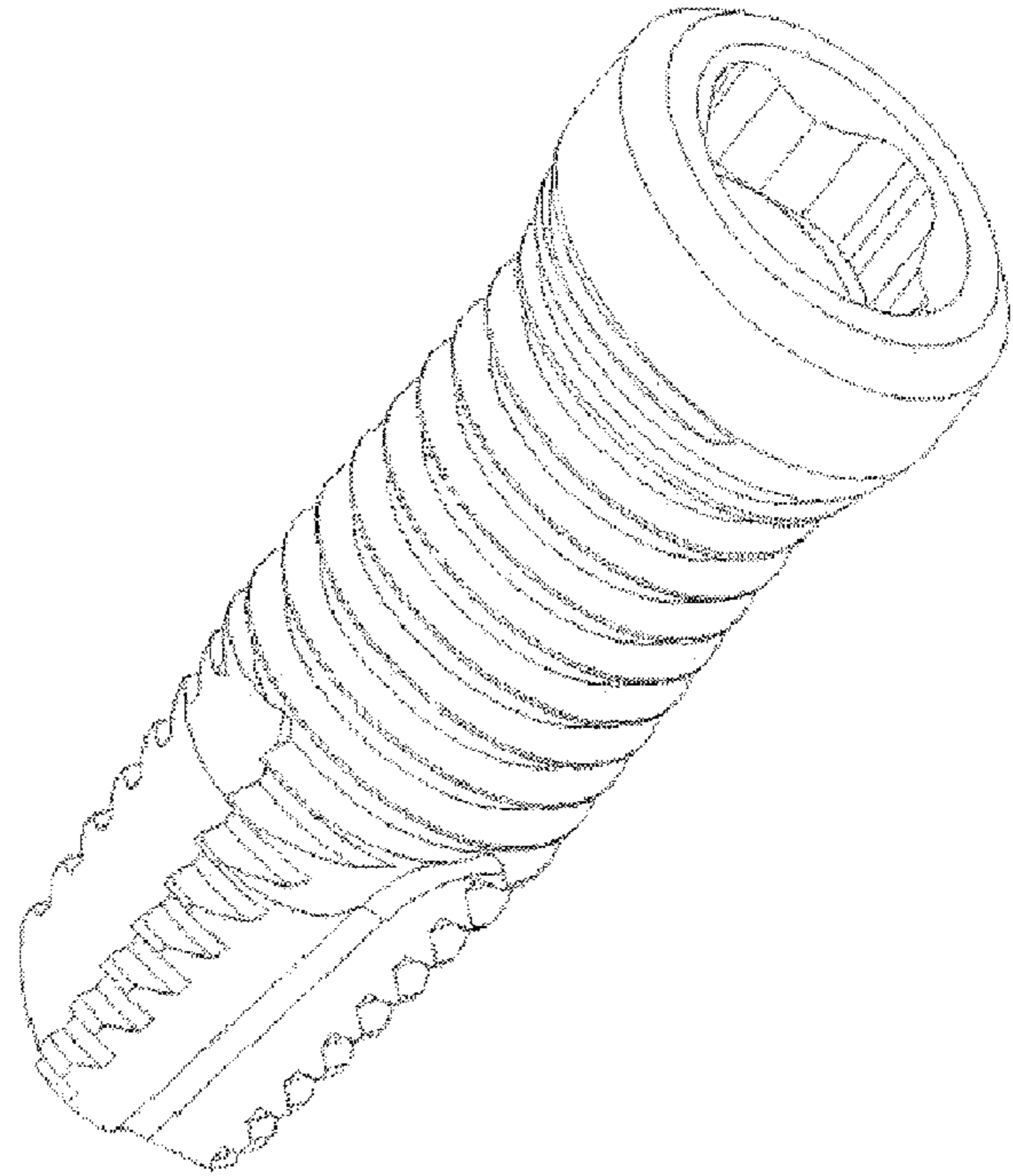


Fig. 5

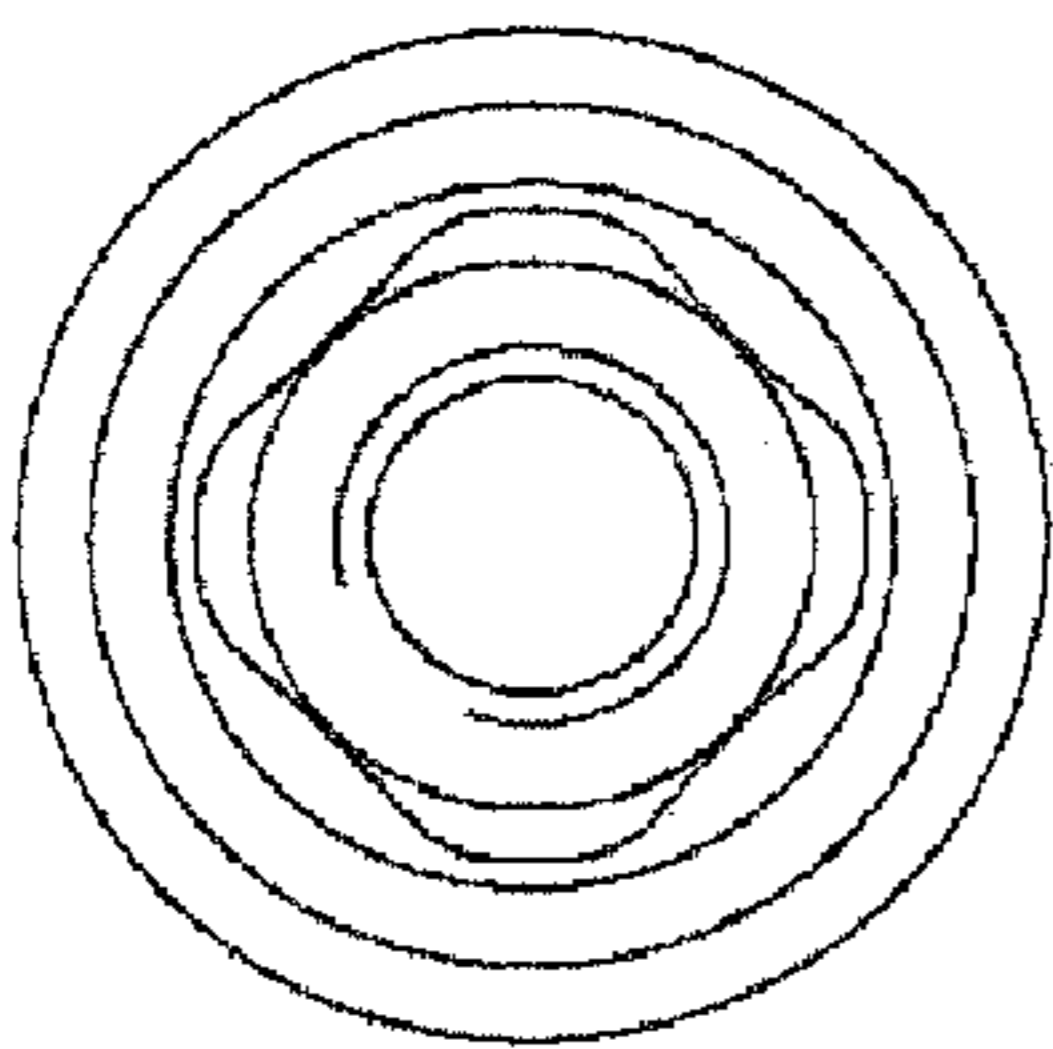


Fig. 7

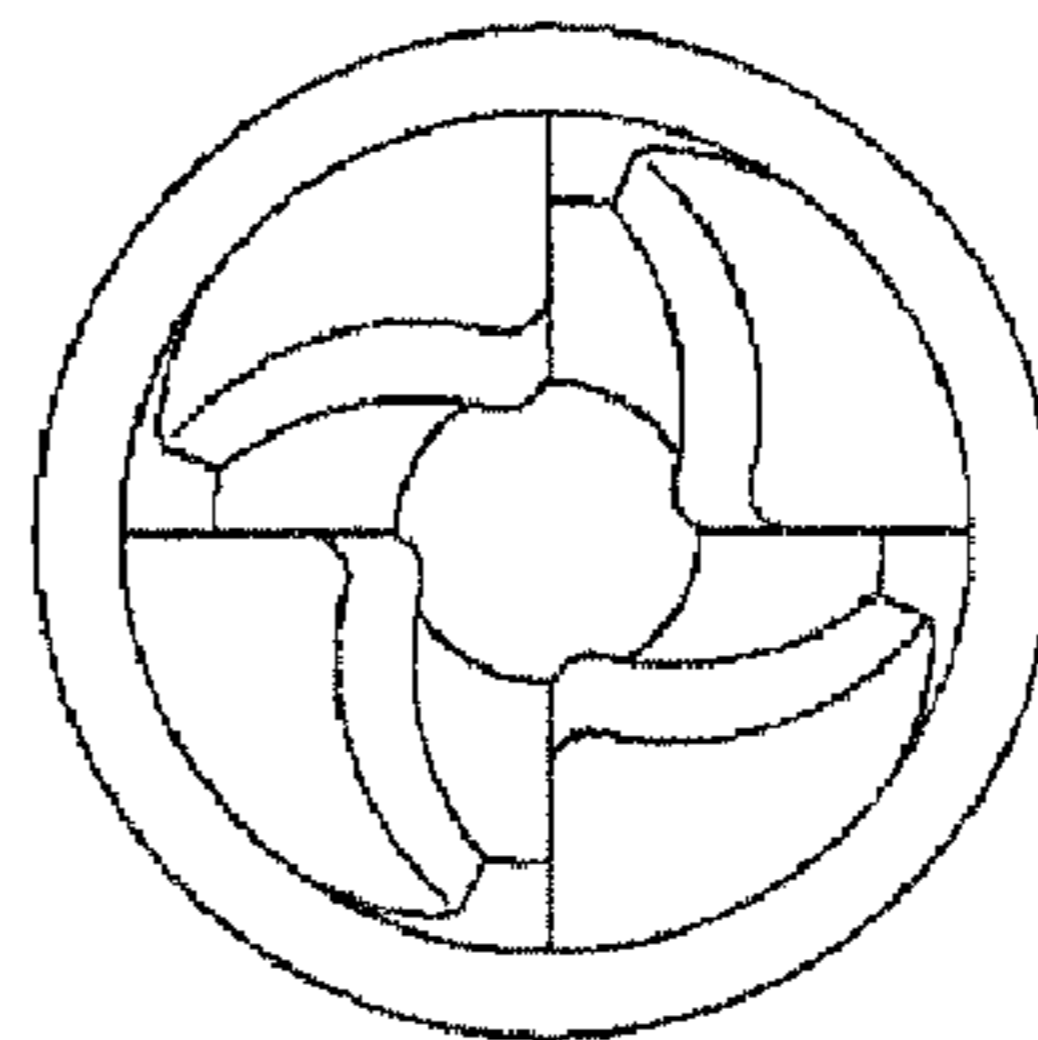


Fig. 8