

US00D565015S

(12) **United States Design Patent**
Kim et al.

(10) **Patent No.:** **US D565,015 S**
(45) **Date of Patent:** **** Mar. 25, 2008**

(54) **PORTABLE PHONE**

(75) Inventors: **Young-Sae Kim**, Palo Alto, CA (US);
Chi-Young Ahn, Seoul (KR);
Young-Ju Yeo, Seoul (KR);
Chang-Hwan Hwang, Goyang-si (KR)

(73) Assignee: **Samsung Electronics Co., Ltd.**,
Suwon-Si (KR)

(**) Term: **14 Years**

(21) Appl. No.: **29/272,250**

(22) Filed: **Feb. 5, 2007**

(30) **Foreign Application Priority Data**

Sep. 29, 2006 (KR) 30-2006-0040060

(51) **LOC (8) Cl.** **14-03**

(52) **U.S. Cl.** **D14/138**

(58) **Field of Classification Search** D14/137-138,
D14/147-148, 156, 218, 247-248, 341-347,
D14/496; D16/208; D21/329, 331, 333,
D21/517; 348/14.01-14.02; 361/814; 379/
433.01-433.13; 455/90.3, 556.1-556.2,
455/566, 575.1, 575.3, 575.4

See application file for complete search history.

(56) **References Cited**

U.S. PATENT DOCUMENTS

D496,642 S *	9/2004	Harries et al.	D14/138
D502,933 S *	3/2005	Munstermann	D14/138
D525,229 S *	7/2006	Friesen et al.	D14/138
D534,514 S *	1/2007	Hering	D14/138
D542,259 S *	5/2007	Cho et al.	D14/138
D542,260 S *	5/2007	Lee	D14/138
D543,186 S *	5/2007	Kim et al.	D14/138
D543,187 S *	5/2007	Lee et al.	D14/138

D543,530 S *	5/2007	Ahn et al.	D14/138
D547,744 S *	7/2007	Kim et al.	D14/138
D548,217 S *	8/2007	Choi et al.	D14/138
2004/0058720 A1 *	3/2004	Kubo et al.	455/575.1
2004/0180703 A1 *	9/2004	Kim et al.	455/575.1

OTHER PUBLICATIONS

Samsung C240, announced Jun. 2006, <URL:http://www.gsmarena.com/samsung_c240-1616.php>, retrieved from internet on Aug. 30, 2007.*

Nokia 9300i, announced Nov. 2005, <URL:http://www.gsmarena.com/nokia_9300i-1382.php>, retrieved from internet on Aug. 28, 2007.*

* cited by examiner

Primary Examiner—Ian Simmons

Assistant Examiner—Carla Jobe Wright

(74) *Attorney, Agent, or Firm*—Staas & Halsey LLP

(57) **CLAIM**

The ornamental design for a portable phone, as shown and described.

DESCRIPTION

FIG. 1 is a perspective view of a portable phone;

FIG. 2 is a front view of the portable phone of FIG. 1;

FIG. 3 is a rear view of the portable phone of FIG. 1;

FIG. 4 is a left-side view of the portable phone of FIG. 1;

FIG. 5 is a right-side view of the portable phone of FIG. 1;

FIG. 6 is a top plan view of the portable phone of FIG. 1;

FIG. 7 is a bottom plan view of the portable phone of FIG. 1; and,

FIG. 8 is a bottom view of the portable phone of FIG. 1 shown in an open position.

1 Claim, 5 Drawing Sheets

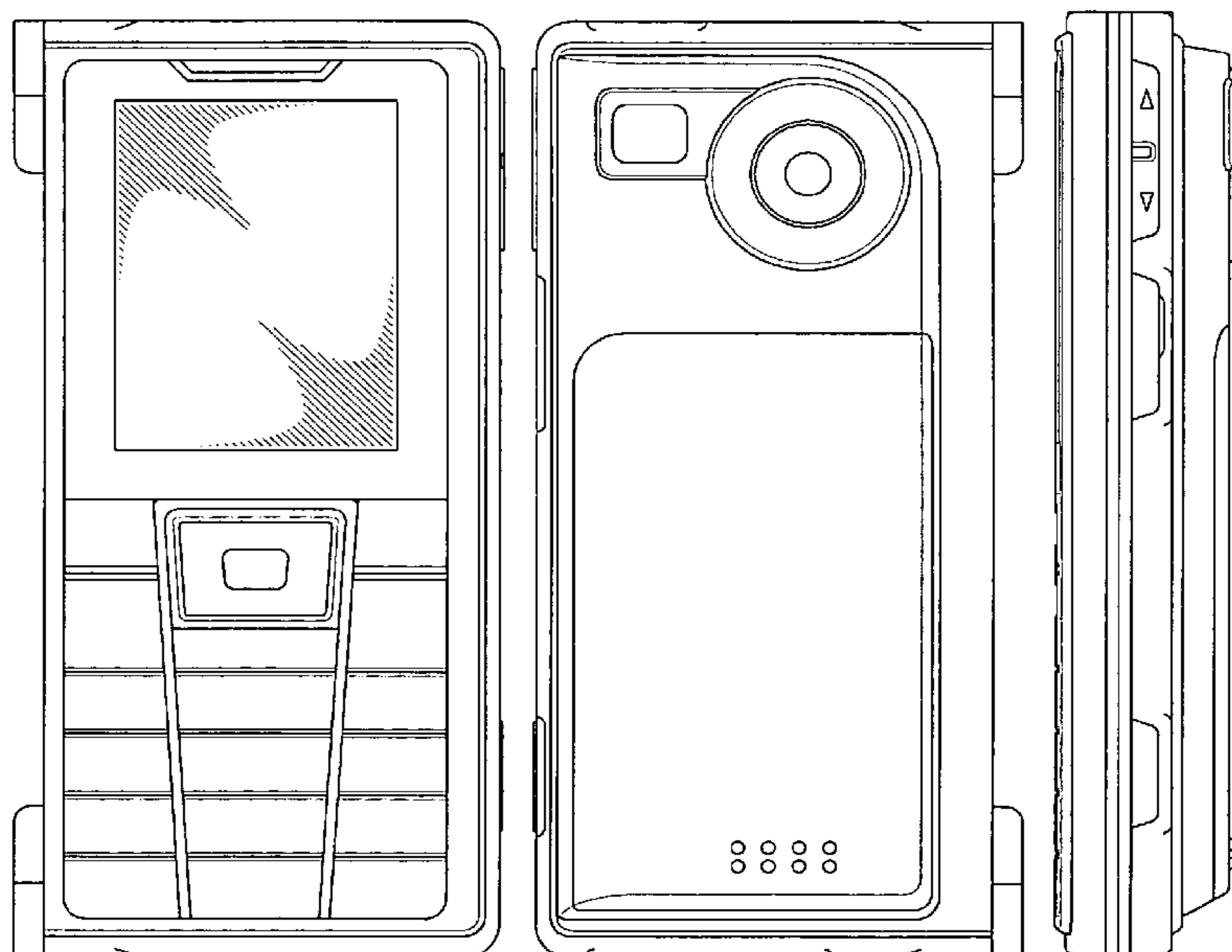


FIG. 1




FIG. 2

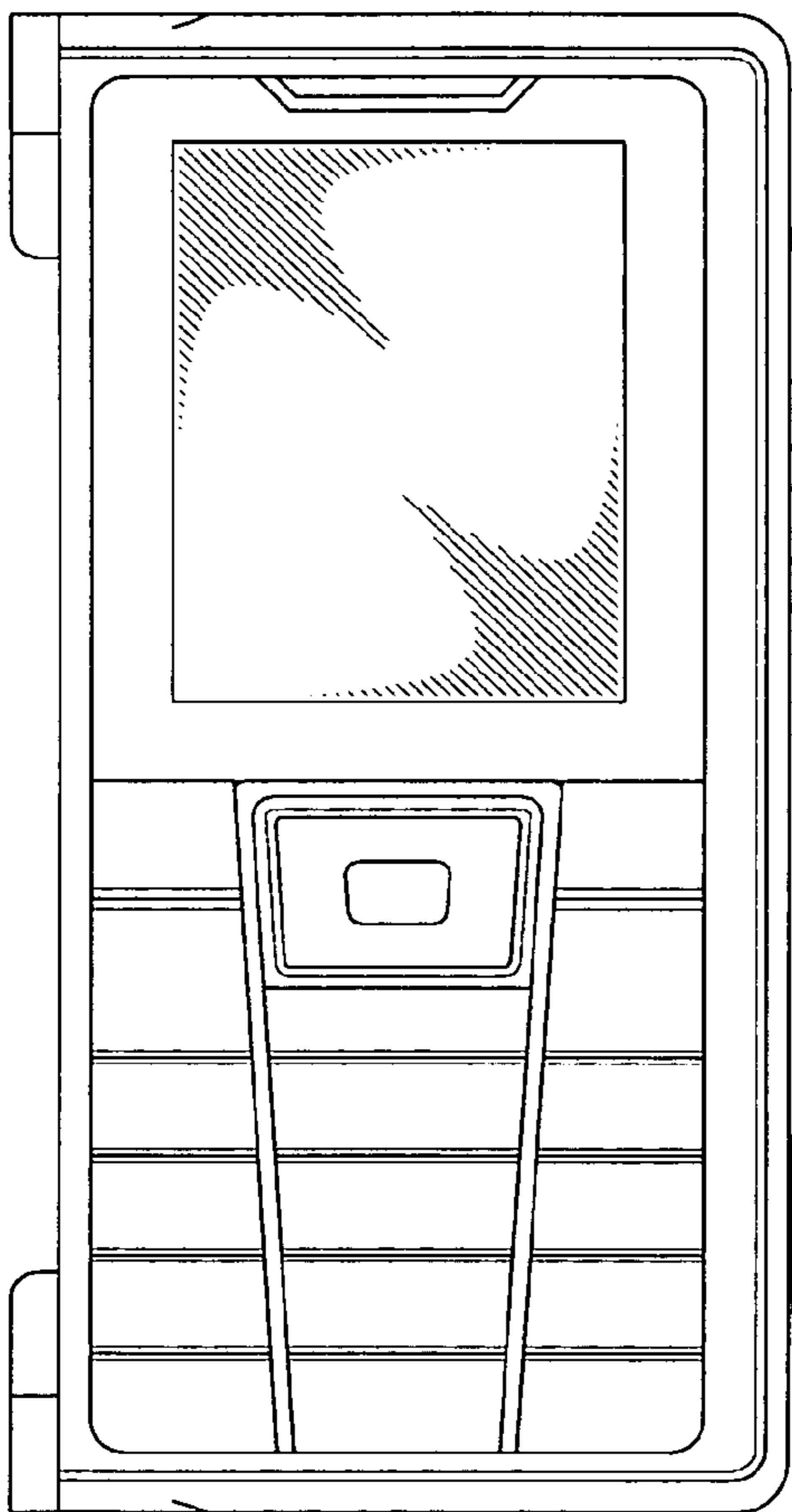


FIG. 3

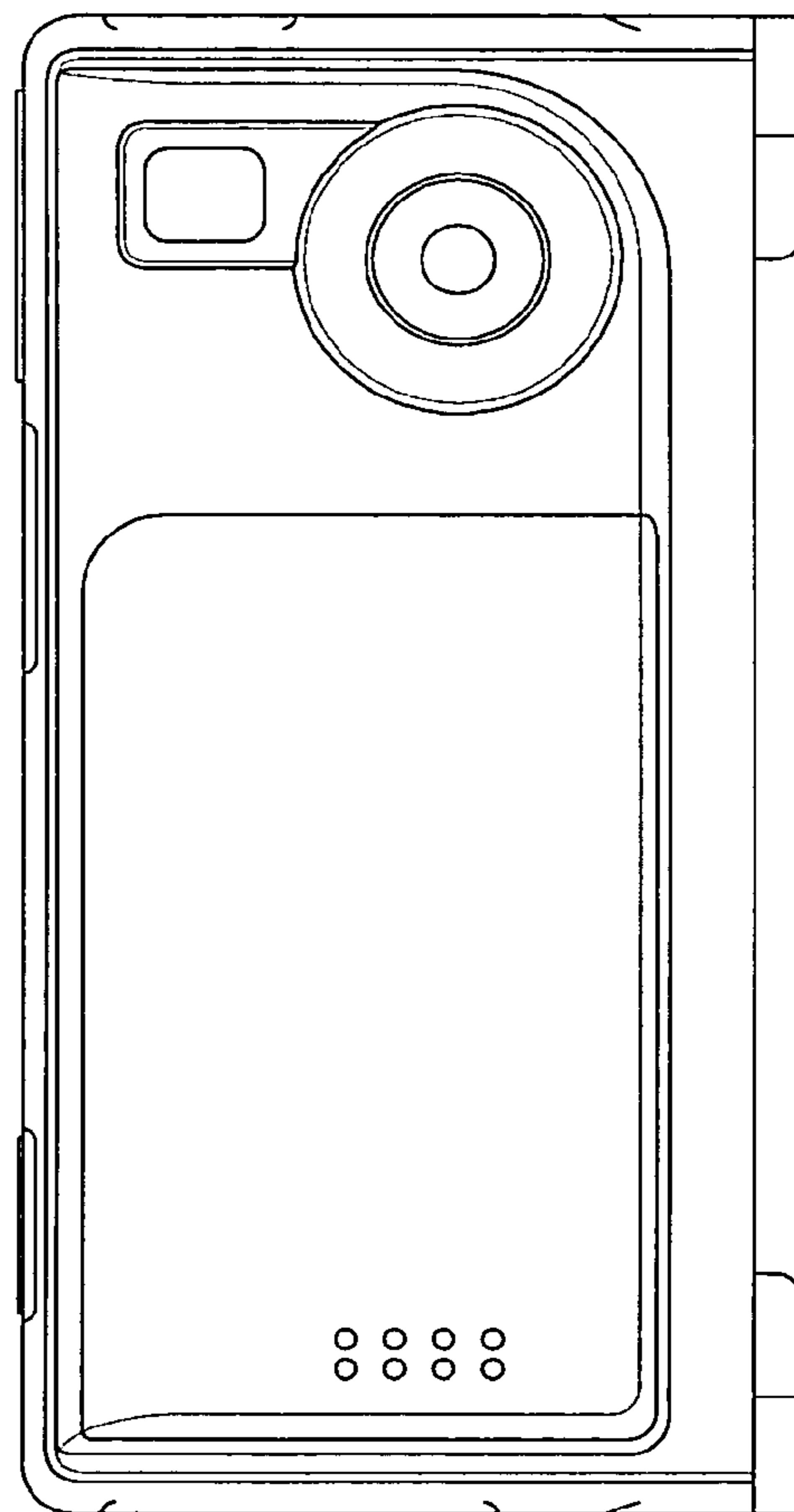


FIG. 4




FIG. 5

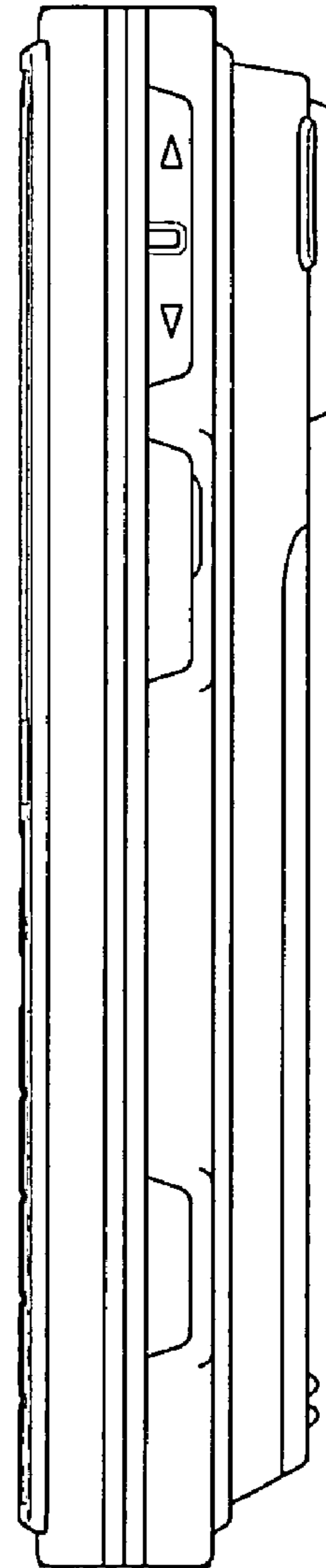


FIG. 6

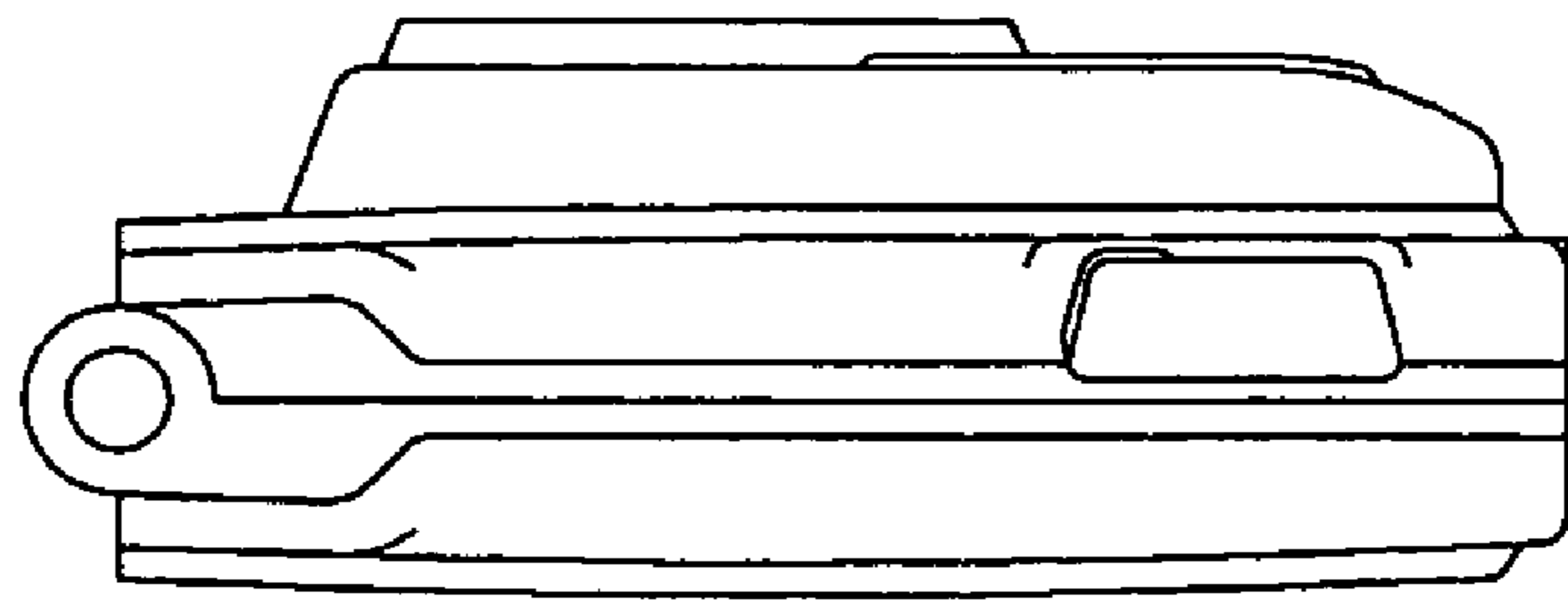


FIG. 7




FIG. 8

