



US00D564484S

(12) **United States Design Patent**
Russell et al.

(10) **Patent No.:** **US D564,484 S**
(45) **Date of Patent:** **** Mar. 18, 2008**

(54) **MOBILE HANDSET**

(75) Inventors: **Eva Russell**, Poway, CA (US); **Frank Tyneski**, Solana Beach, CA (US); **Russell Paik**, Poway, CA (US); **Richard Watson**, Norwell, MA (US); **Scott Stropkay**, Carlisle, MA (US); **Mark Nichols**, Newton, MA (US)

(73) Assignee: **Kyocera Wireless Corp.**, San Diego, CA (US)

(**) Term: **14 Years**

(21) Appl. No.: **29/249,577**

(22) Filed: **Oct. 12, 2006**

(51) **LOC (8) Cl.** **14-03**

(52) **U.S. Cl.** **D14/138**

(58) **Field of Classification Search** D14/137,
D14/138, 147, 218, 247-248, 341-347, 496;
455/90.3, 556.1, 556.2, 575.1, 575.3, 575.4;
379/433.01-433.13; 361/814; 348/14.02

See application file for complete search history.

(56) **References Cited**

U.S. PATENT DOCUMENTS

D369,164 S * 4/1996 Hsu D14/156
D376,114 S * 12/1996 Seki et al. D10/104

(Continued)

FOREIGN PATENT DOCUMENTS

WO DM/054944 * 1/2001

OTHER PUBLICATIONS

NEC e338, announced 3rd quarter 2004, [online], [retrieved on Jul. 6, 2007]. Retrieved from Internet ,<URL: <http://www.gsmarena.com>>.*

Samsung A500, announced 2002, [online], [retrieved on Jul. 5, 2007]. Retrieved from Internet ,<URL: <http://www.gsmarena.com>>.*

Primary Examiner—Jeffrey Asch
Assistant Examiner—Bridget L Eland

(57) **CLAIM**

The ornamental design for a mobile handset, as shown and described.

DESCRIPTION

FIG. 1 is a front view of a mobile handset in the closed configuration according to one embodiment of the design.

FIG. 2 is a top view of the mobile handset of FIG. 1 in the closed configuration according to one embodiment of the design.

FIG. 3 is a left side view of the mobile handset of FIG. 1 in the closed configuration according to one embodiment of the design.

FIG. 4 is a right side view of the mobile handset of FIG. 1 in the closed configuration according to one embodiment of the design.

FIG. 5 is a bottom view of the mobile handset of FIG. 1 in the closed configuration according to one embodiment of the design.

FIG. 6 is a back view of the mobile handset of FIG. 1 in the closed configuration according to one embodiment of the design.

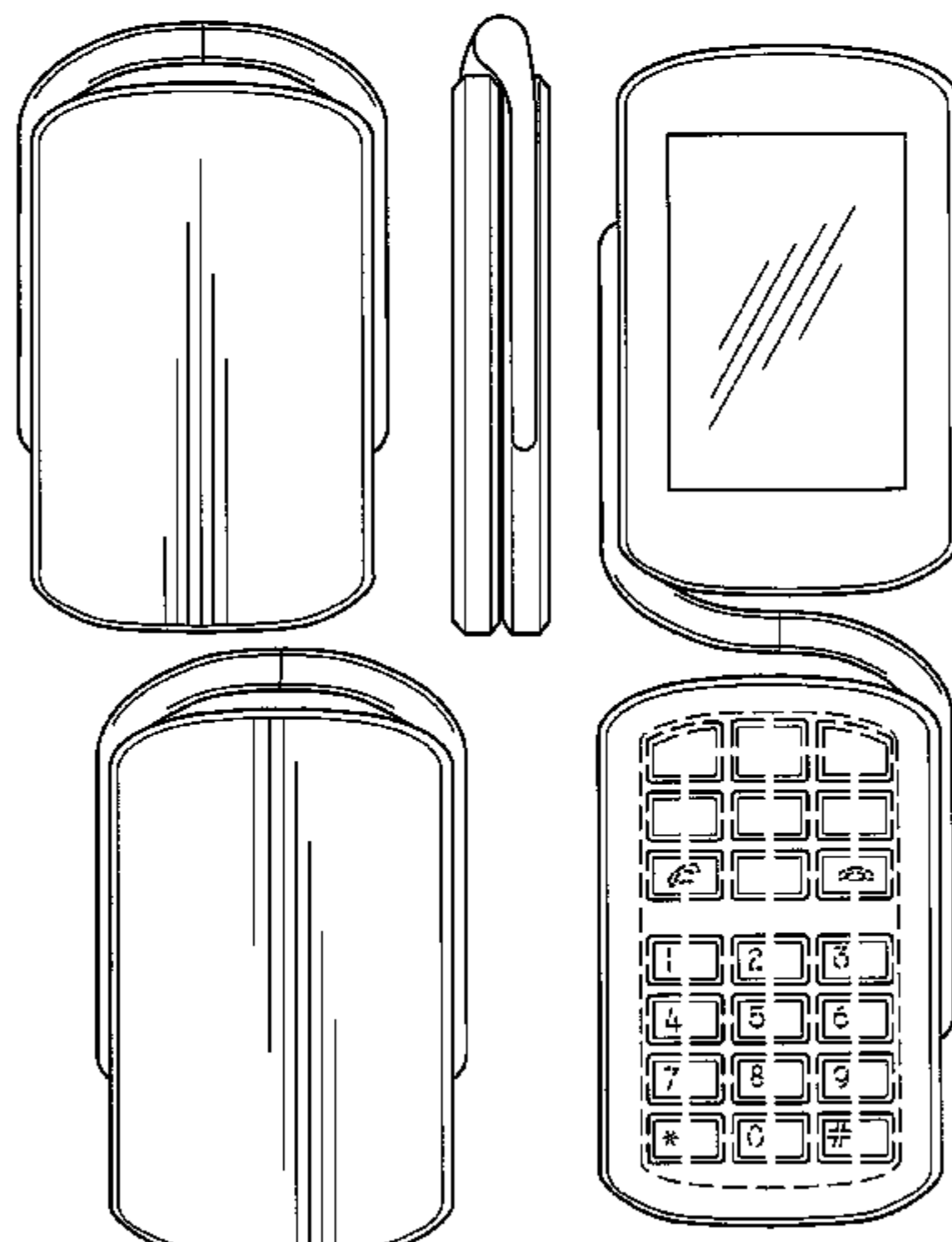
FIG. 7 is a side view of the mobile handset of FIG. 1 in the open configuration according to one embodiment of the design; and,

FIG. 8 is a front view of the mobile handset of FIG. 1 in the open configuration according to one embodiment of the design.

The broken line showings of the keypad including the indicia are for illustrative purposes only and form no part of the claimed design. The outermost broken line that is adjacent to the claimed surface forms the boundaries of the claimed design and forms no part of the claimed design.

In a second embodiment, the orientation of the hinge attachment is reversed, so that all views are a mirror image of what is shown in FIGS. 1-8.

1 Claim, 3 Drawing Sheets



US D564,484 S

Page 2

U.S. PATENT DOCUMENTS

D398,303 S *	9/1998	Greger	D14/137	D536,318 S *	2/2007	Kim et al.	D14/138
D398,305 S *	9/1998	Kasbekar et al.	D14/138	D539,772 S *	4/2007	Park et al.	D14/138
D427,991 S *	7/2000	Ho	D14/168	D539,812 S *	4/2007	Chuang	D14/496
6,356,443 B2 *	3/2002	Jenks et al.	361/686	D543,170 S *	5/2007	Kim et al.	D14/138
6,625,469 B1 *	9/2003	Hwang et al.	455/550.1	2002/0187818 A1 *	12/2002	Kang	455/575
D497,893 S *	11/2004	Hwang et al.	D14/138	2004/0219956 A1 *	11/2004	Iwai et al.	455/575.3
D501,658 S *	2/2005	Park et al.	D14/138	2004/0253999 A1 *	12/2004	Castaneda	455/575.2
D502,457 S *	3/2005	Eigenstetter et al.	D14/138	2005/0075082 A1 *	4/2005	Iwai et al.	455/90.3
D512,398 S *	12/2005	Chen et al.	D14/138	2005/0132536 A1	6/2005	Hashizume		
D512,975 S *	12/2005	Tsai et al.	D14/138	2006/0142053 A1 *	6/2006	Garcia et al.	455/556.1
D518,012 S *	3/2006	Fuxen	D14/138	2006/0293080 A1 *	12/2006	Cho	455/556.1
D519,972 S *	5/2006	Chung et al.	D14/138	2007/0032275 A1 *	2/2007	Suzuki et al.	455/575.3
D525,620 S *	7/2006	Esslinger et al.	D14/346					

* cited by examiner

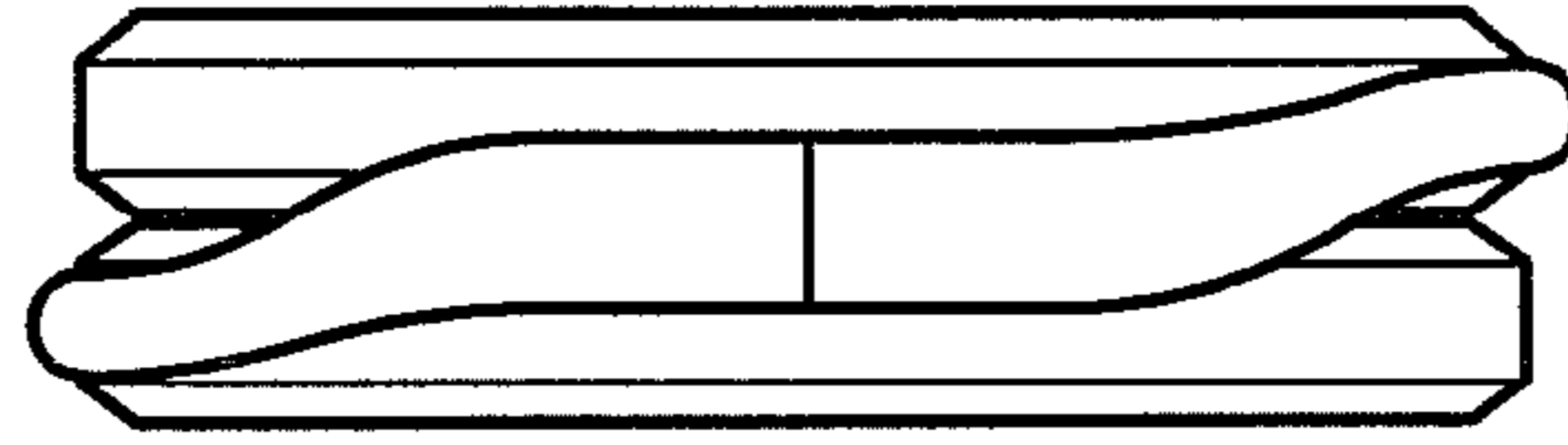


FIG. 2



FIG. 3

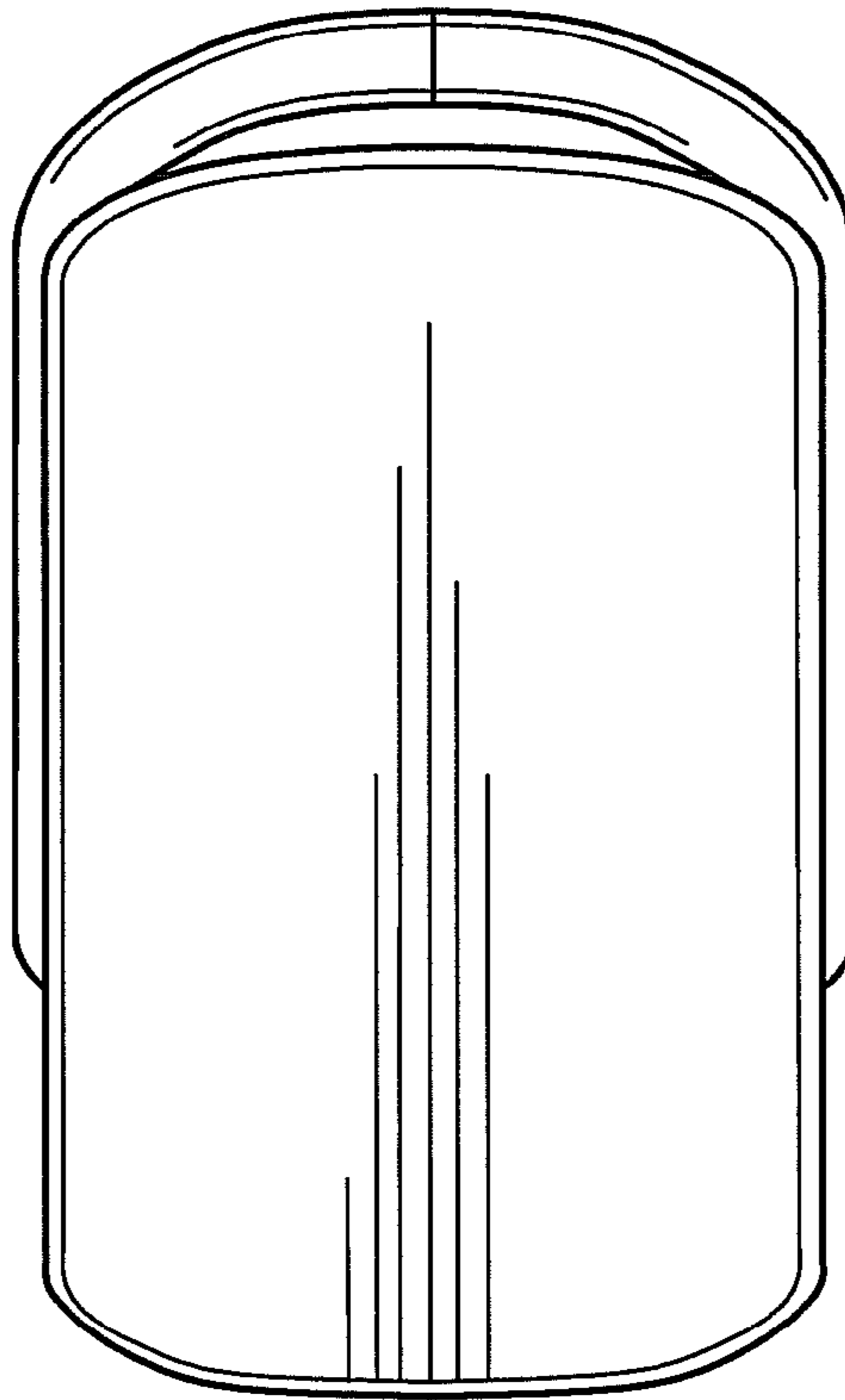


FIG. 1




FIG. 4




FIG. 5

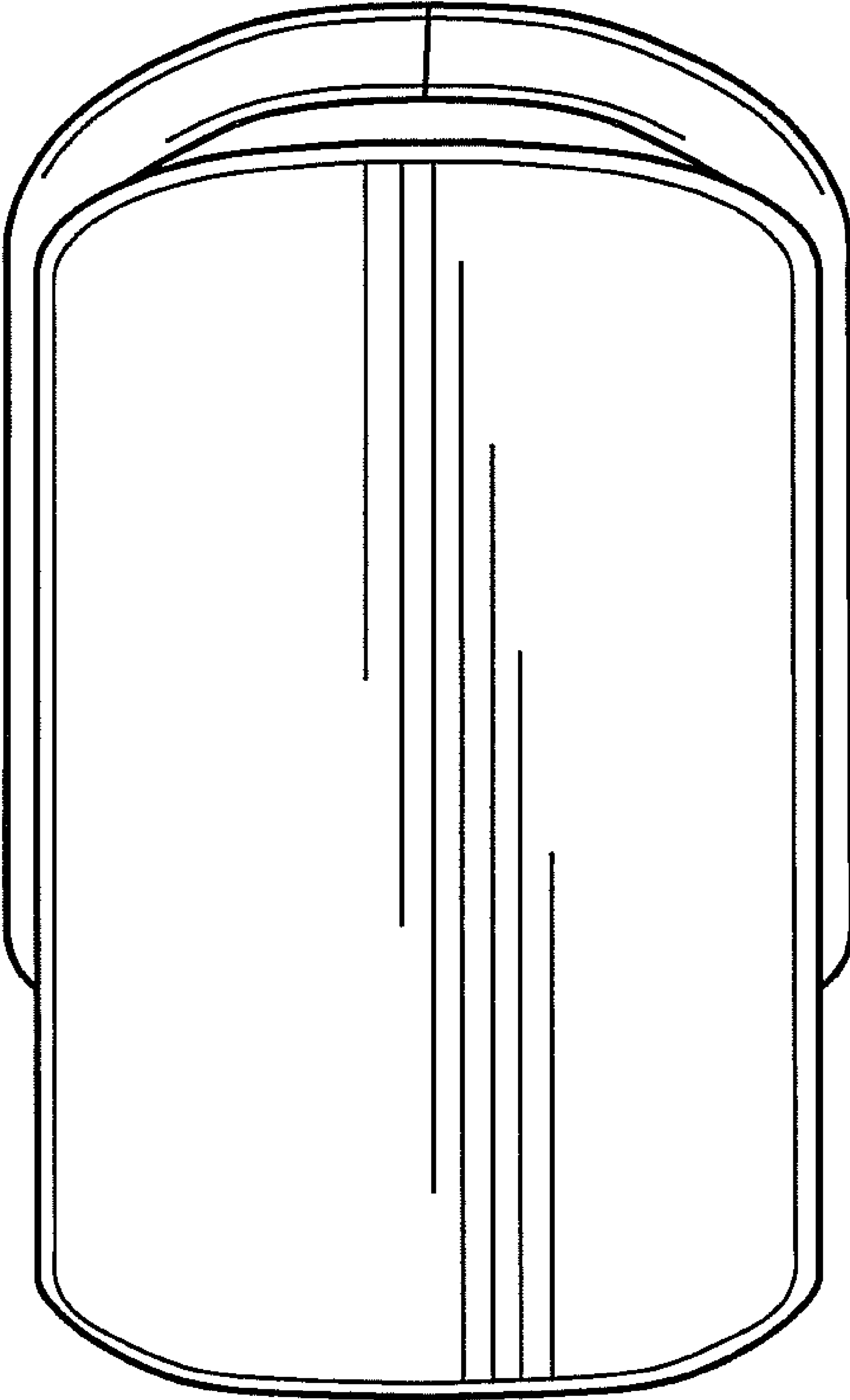


FIG. 6

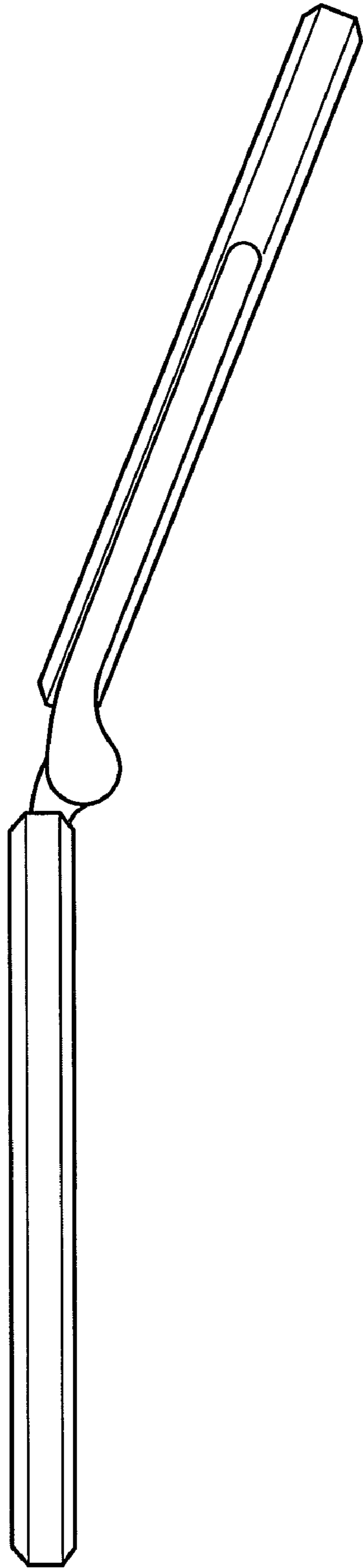


FIG. 7

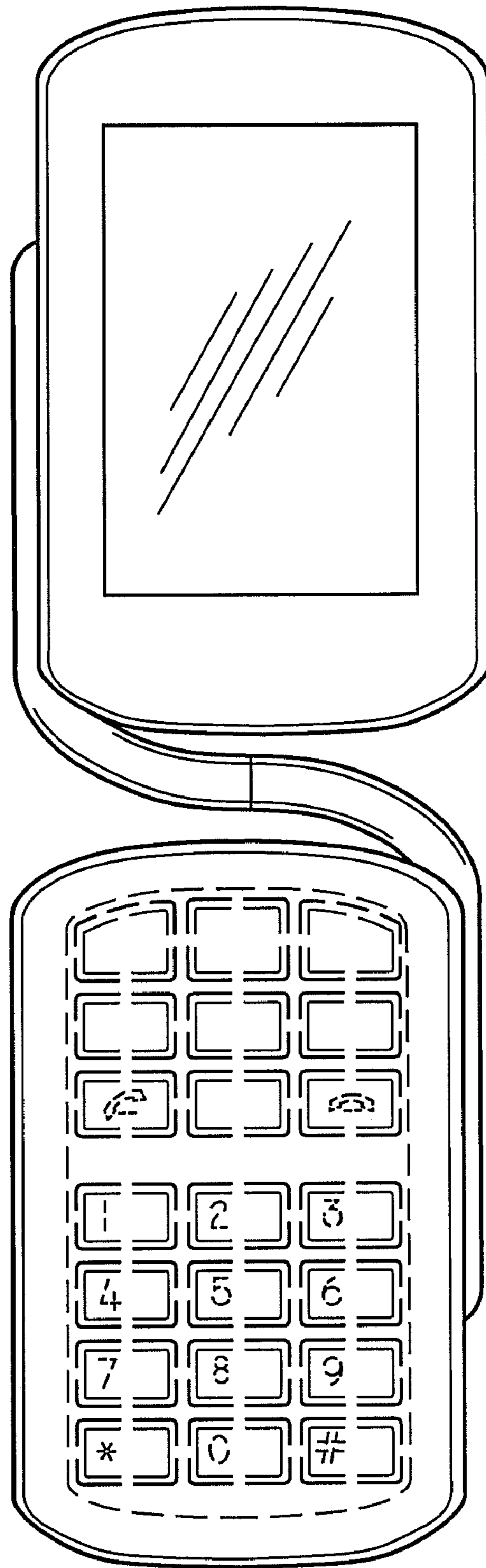


FIG. 8