



US00D563471S

(12) **United States Design Patent**
Qiu et al.

(10) **Patent No.:** **US D563,471 S**

(45) **Date of Patent:** **** Mar. 4, 2008**

(54) **PEN**
(75) Inventors: **Zhiming Qiu**, Ningbo (CN); **Yu Zhou**, Ningbo (CN)
(73) Assignee: **Beifa Group Co., Ltd.**, Ningbo (CN)
(**) Term: **14 Years**

Primary Examiner—Elizabeth A. Albert
(74) *Attorney, Agent, or Firm*—Christensen O'Connor Johnson Kindness PLLC

(21) Appl. No.: **29/275,048**

(57) **CLAIM**

The ornamental design for a pen, as shown and described.

(22) Filed: **Dec. 11, 2006**

DESCRIPTION

(30) **Foreign Application Priority Data**

Jun. 24, 2006 (CN) 2006 3 0122418

(51) **LOC (8) Cl.** **19-06**

(52) **U.S. Cl.** **D19/49**

(58) **Field of Classification Search** D19/35,
D19/36, 41-51, 53-57; 24/11 R, 11 F, 11 P;
401/52, 99, 100, 104, 105, 106, 107, 108,
401/109, 192, 195, 196

See application file for complete search history.

FIG. 1 is a front left perspective view of a pen showing our new design;

FIG. 2 is a right side elevation view of the pen shown in FIG. 1 with the pen cap removed and placed on the opposite end of the pen;

FIG. 3 is an exploded front right perspective view of the pen shown in FIG. 1;

FIG. 4 is left side elevation view of the pen shown in FIG. 1;

FIG. 5 is a front elevation view thereof;

FIG. 6 is a right side elevation view thereof;

FIG. 7 is a rear elevation view thereof;

FIG. 8 is a bottom plan view thereof;

FIG. 9 is a top plan view thereof;

FIG. 10 is a right side elevation view of the pen shown without the cap for convenience of illustration;

FIG. 11 is a front elevation view thereof;

FIG. 12 is a left side elevation view thereof;

FIG. 13 is a rear elevation view thereof;

FIG. 14 is a bottom plan view thereof; and,

FIG. 15 is a top plan view thereof.

(56) **References Cited**

U.S. PATENT DOCUMENTS

3,071,112	A *	1/1963	Lovejoy et al.	401/106
3,288,114	A *	11/1966	Ritter	401/104
3,362,778	A *	1/1968	Pavese	401/107
D407,436	S	3/1999	Chevalier	
D427,238	S *	6/2000	Beneyto	D19/43
D451,545	S *	12/2001	Tsuchikura	D19/36
D454,588	S *	3/2002	Takanashi	D19/43
D455,174	S	4/2002	Traut	
D482,070	S *	11/2003	Kennedy	D19/54
D484,537	S *	12/2003	Arita et al.	D19/43
D497,950	S	11/2004	Takanashi	
D510,598	S *	10/2005	Qiu	D19/43
D540,383	S	4/2007	Nishida	
D540,384	S	4/2007	Qiu	

* cited by examiner

1 Claim, 4 Drawing Sheets

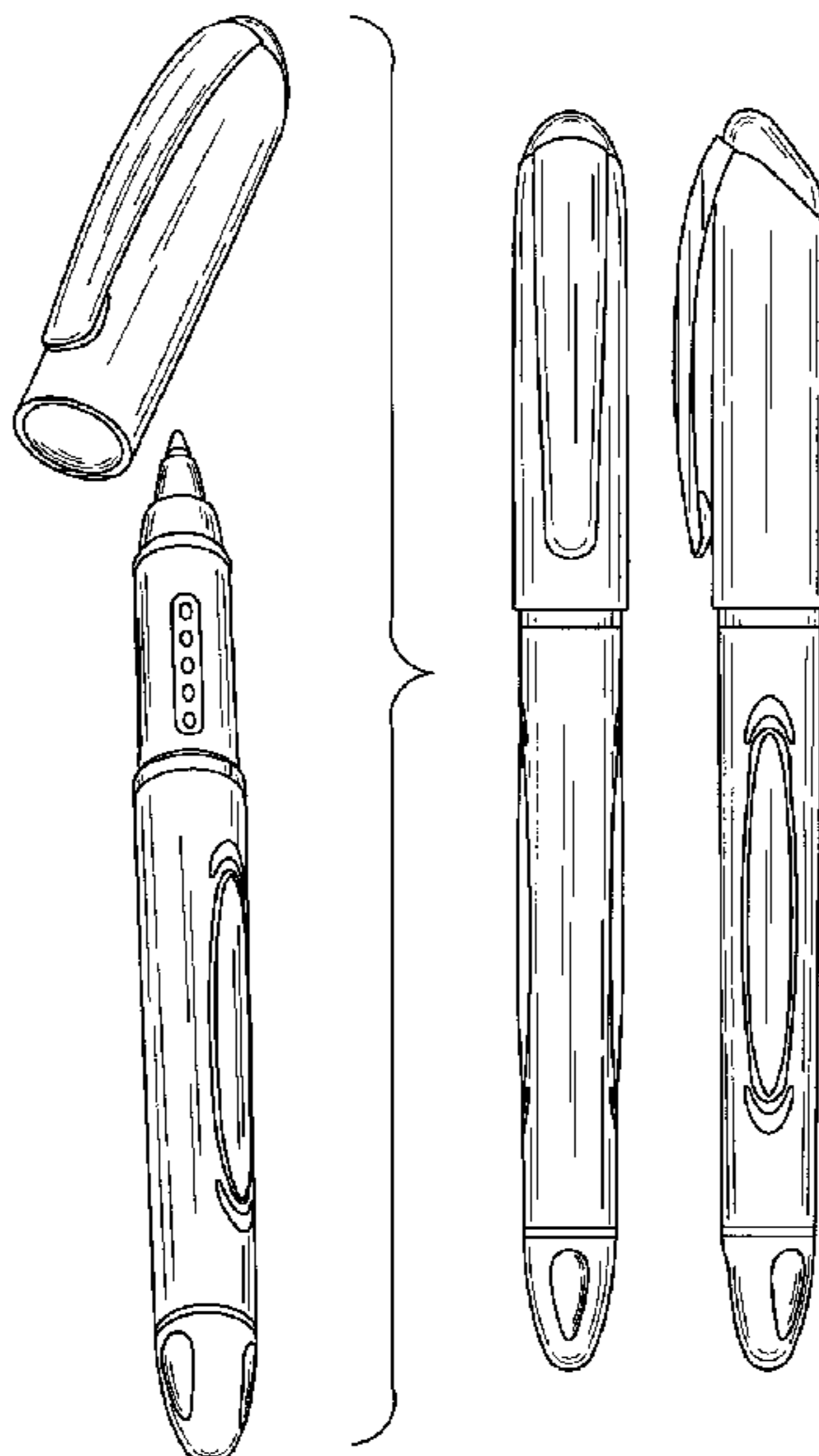




Fig. 1.




Fig. 2.

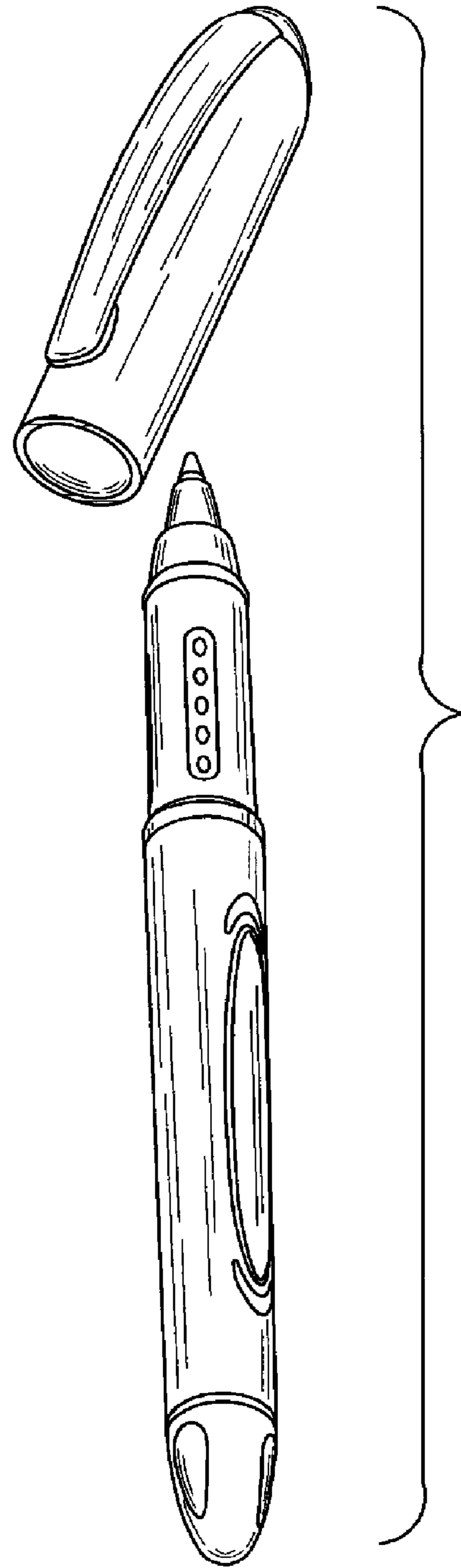


Fig. 3.

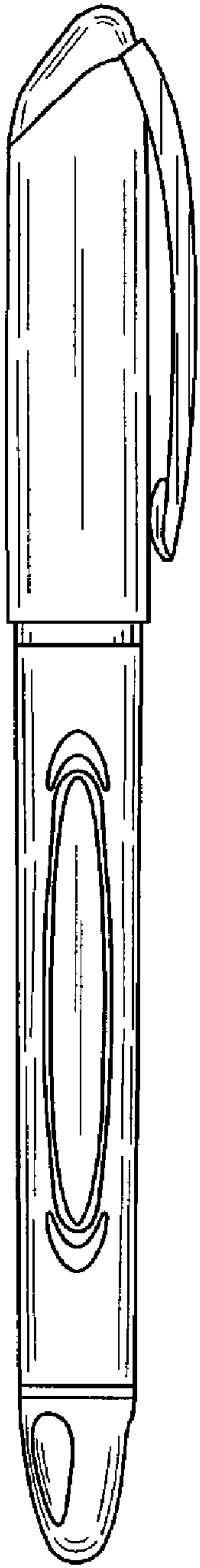


Fig. 4.



Fig. 5.



Fig. 6.



Fig. 7.

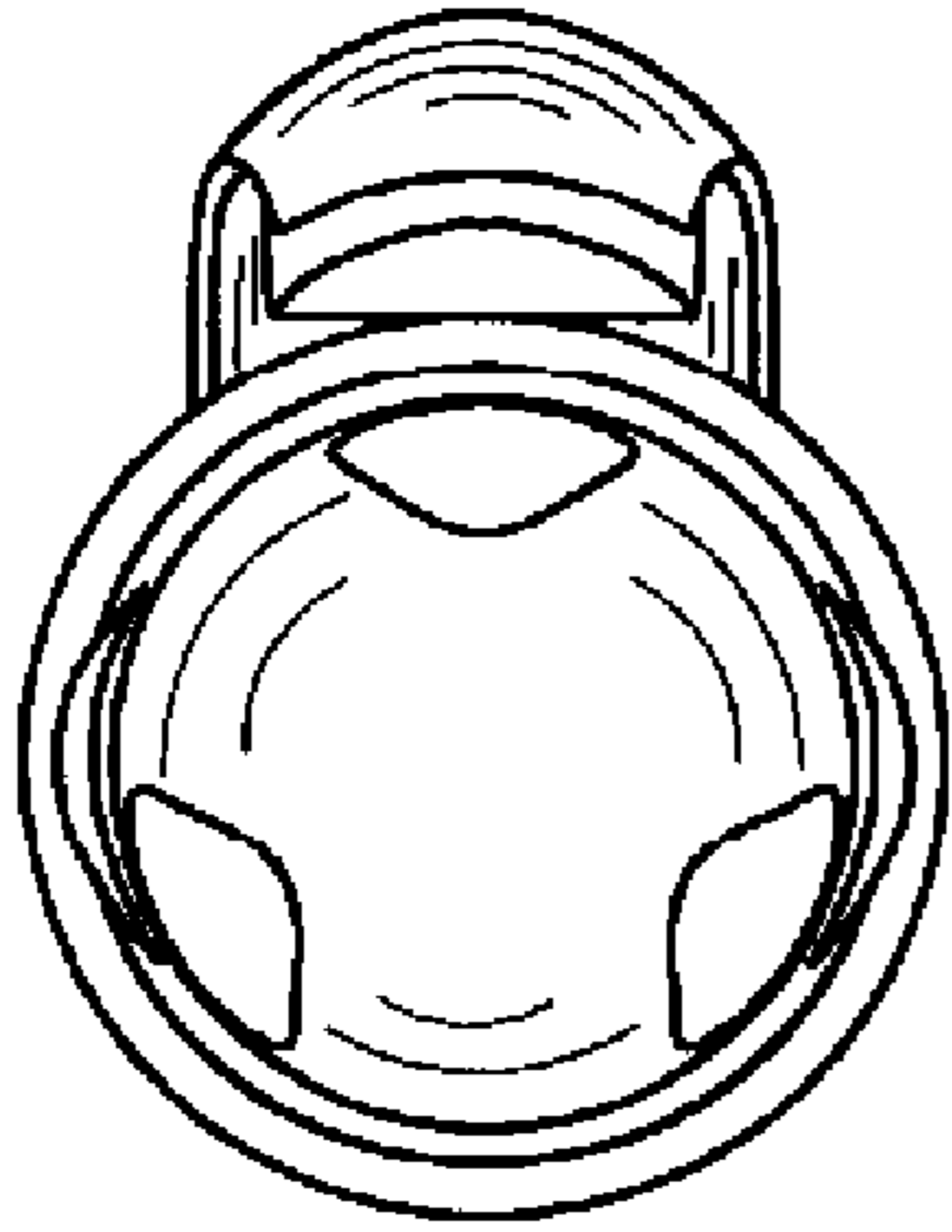


Fig. 8.

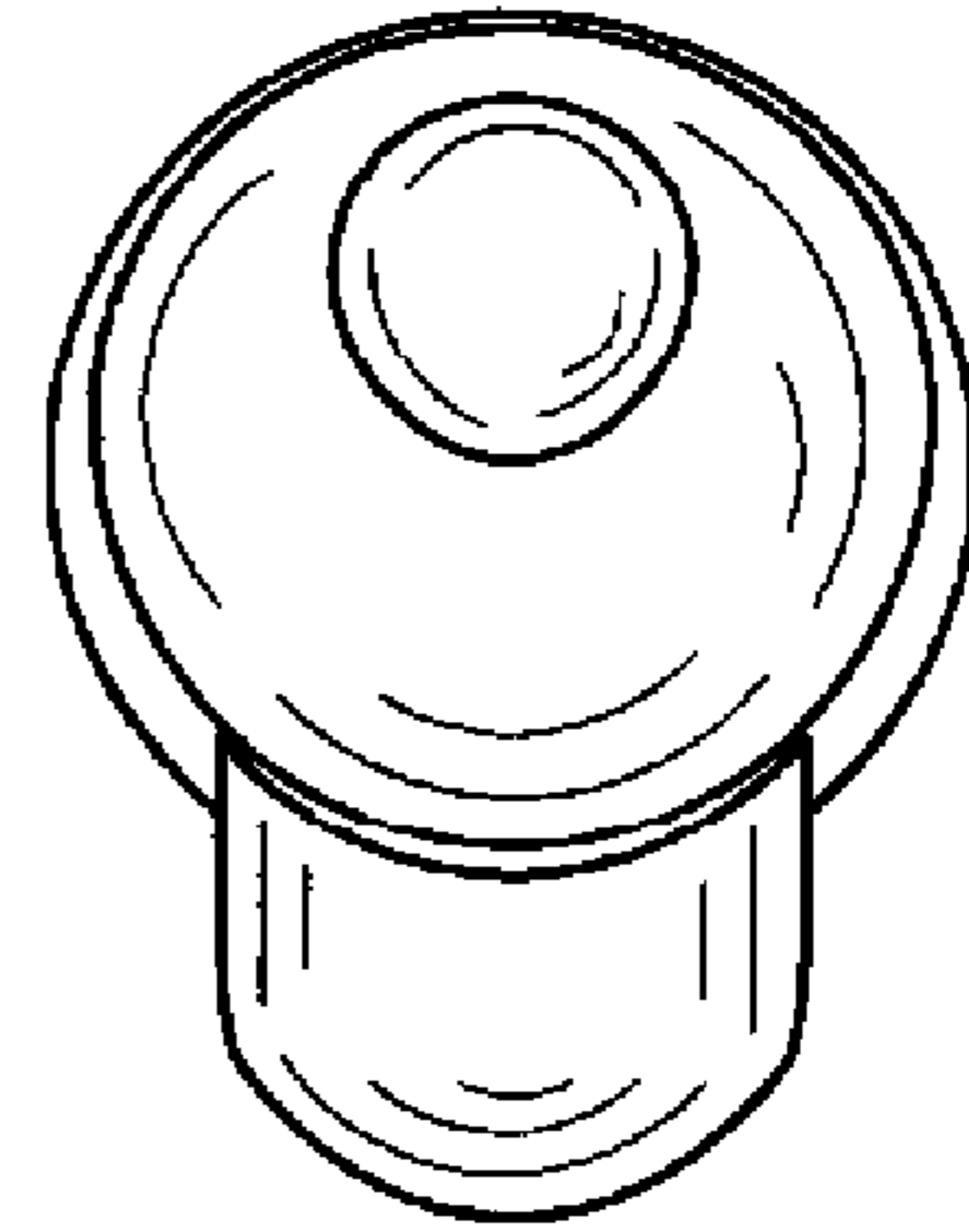


Fig. 9.

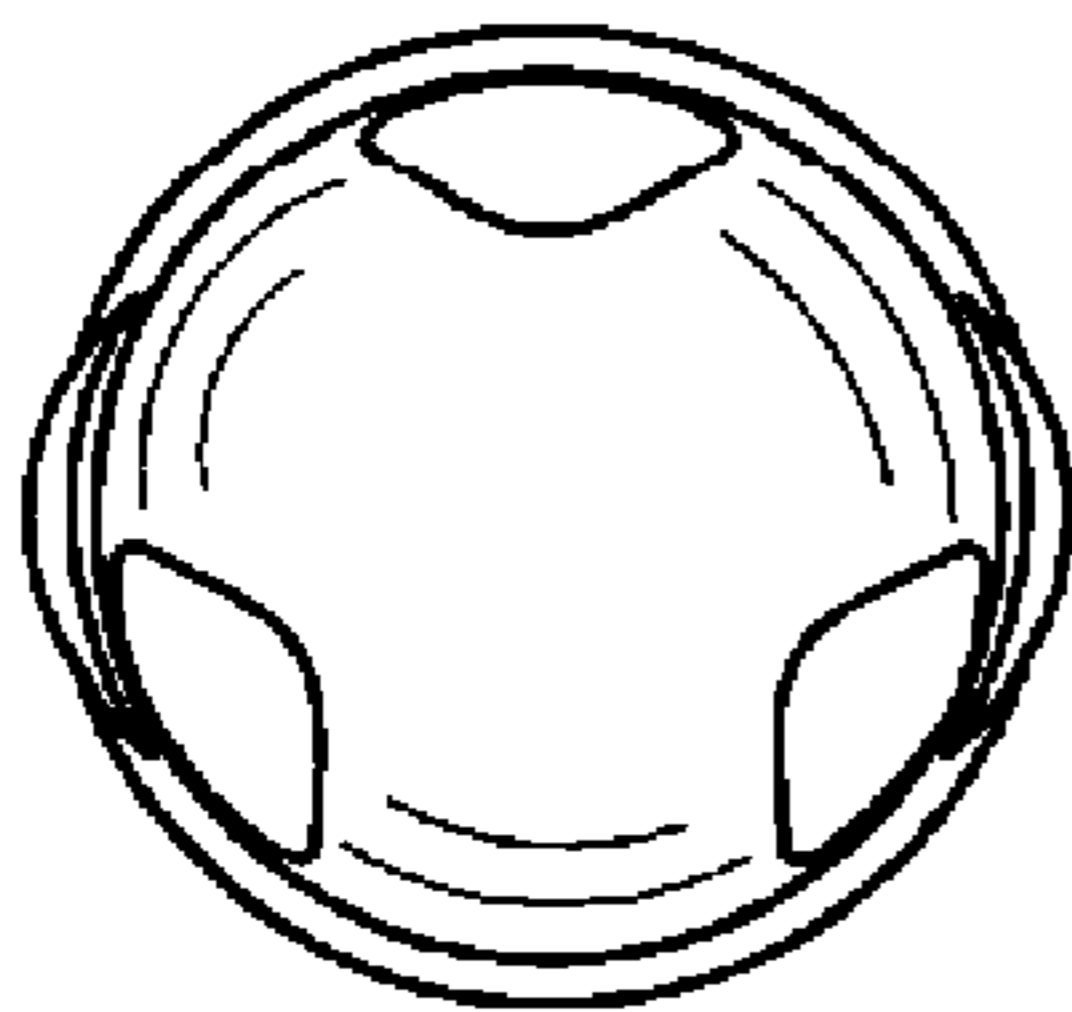


Fig. 14.

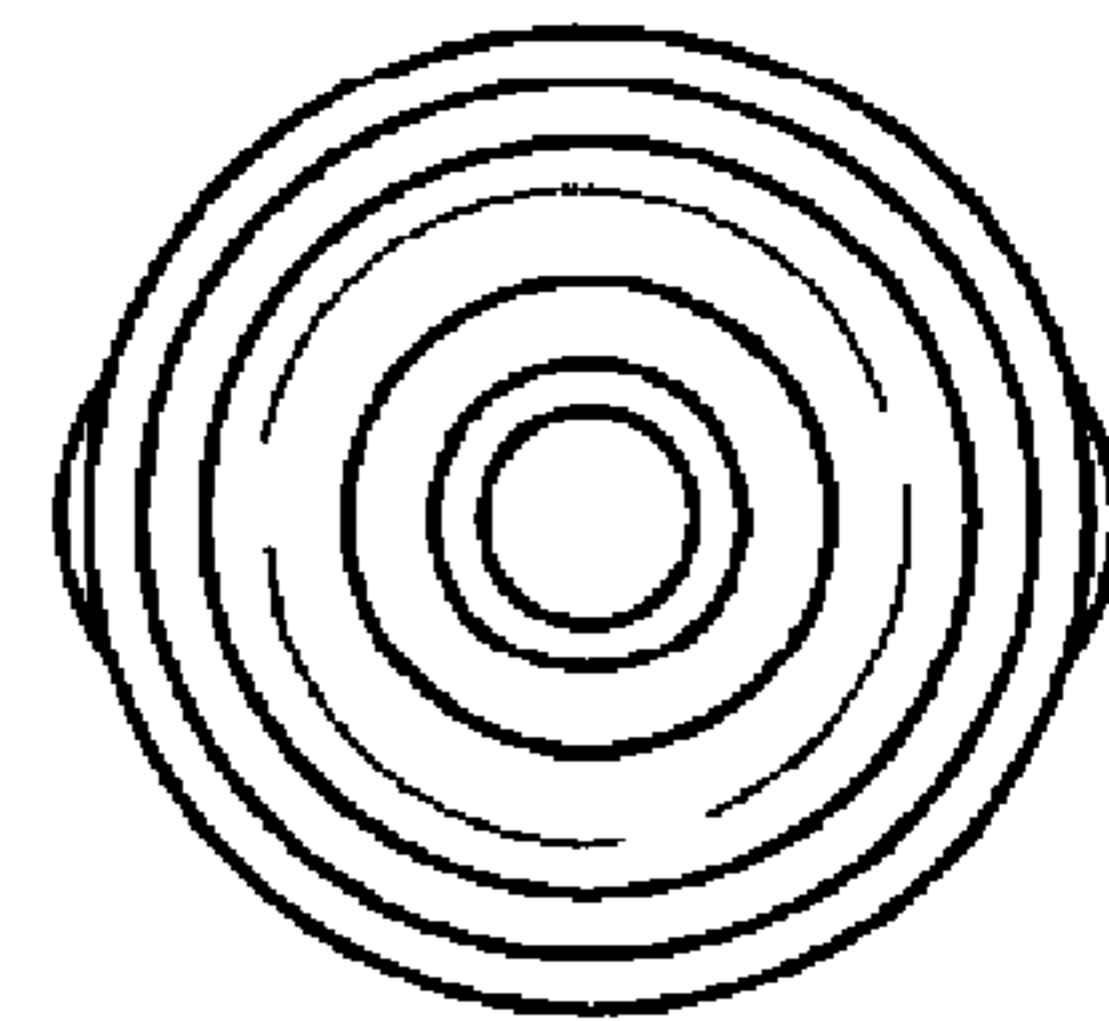


Fig. 15.

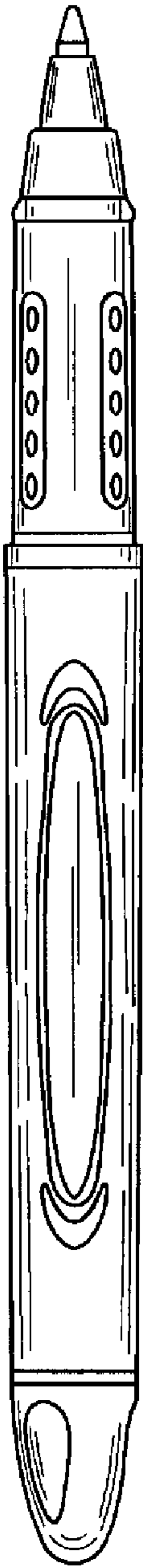


Fig. 10.



Fig. 11.

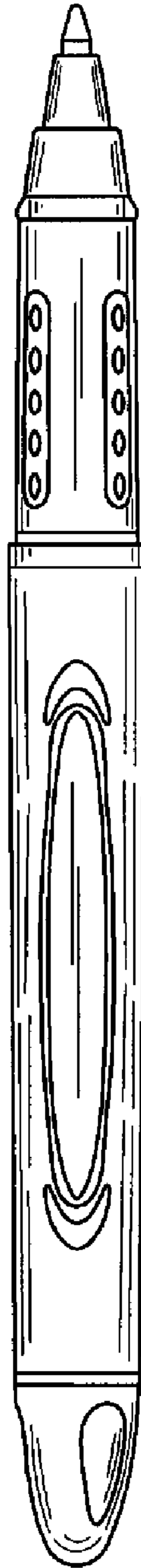


Fig. 12.



Fig. 13.

UNITED STATES PATENT AND TRADEMARK OFFICE
CERTIFICATE OF CORRECTION

PATENT NO. : Des. 563,471 S
APPLICATION NO. : 29/275048
DATED : March 4, 2008
INVENTOR(S) : Z. Qiu et al.

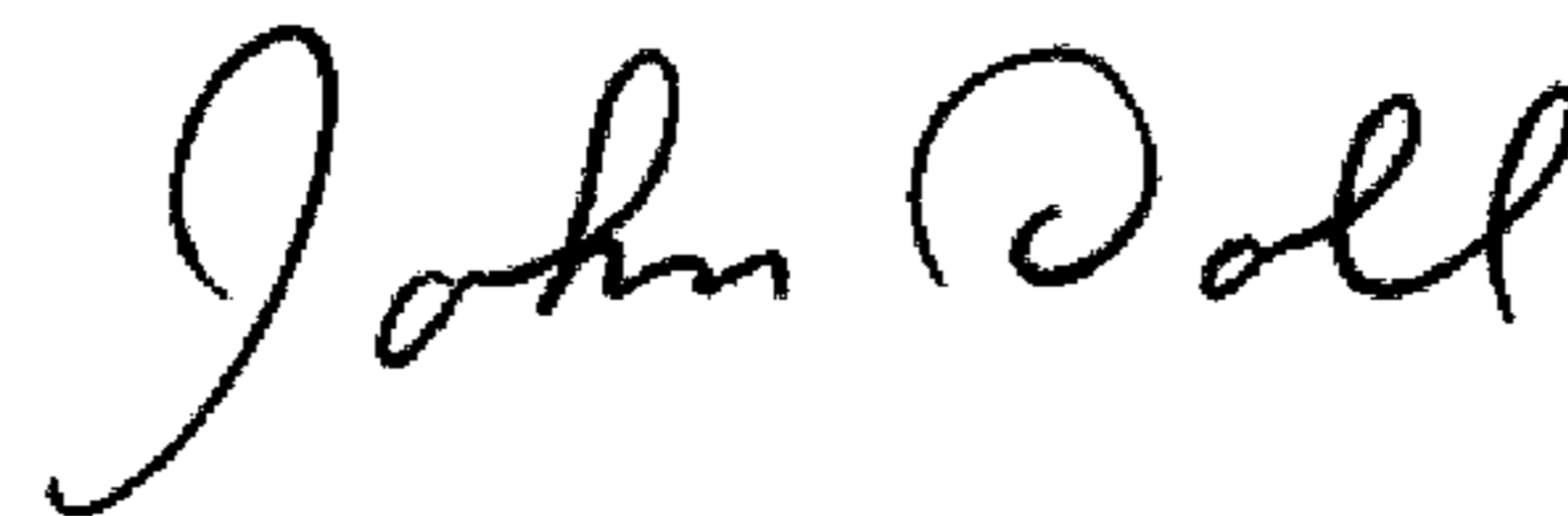
Page 1 of 1

It is certified that error appears in the above-identified patent and that said Letters Patent is hereby corrected as shown below:

<u>COLUMN</u>	<u>LINE</u>	<u>ERROR</u>
Title Page (30) Pg. 1, col. 1	Foreign Appl. Priority Data	“2006 3 0122418” should read --2006 3 0122418.6--

Signed and Sealed this

Thirty-first Day of March, 2009



JOHN DOLL
Acting Director of the United States Patent and Trademark Office