



US00D557081S

(12) **United States Design Patent**
Hadj-Chikh et al.

(10) **Patent No.:** **US D557,081 S**

(45) **Date of Patent:** **** Dec. 11, 2007**

(54) **KNIFE**

(75) Inventors: **Sharon Hadj-Chikh**, Buffalo, NY (US); **Andrew Kelley**, Buffalo, NY (US); **Daniel Joseph D'Arcy**, Lancaster, NY (US)

(73) Assignee: **Robinson Home Products Inc.**, Buffalo, NY (US)

(**) Term: **14 Years**

(21) Appl. No.: **29/250,160**

(22) Filed: **Nov. 3, 2006**

(51) **LOC (8) Cl.** **07-03**

(52) **U.S. Cl.** **D7/649**

(58) **Field of Classification Search** D4/138;
D7/393, 395, 401.2, 642-646, 649-653, 662-664,
D7/688, 695-696; D8/10, 36, 75, 80, 83,
D8/87, 95-99, 102, 107, 300, 303; D22/118;
D29/119; 30/120.1, 123.5-123.7, 124-125,
30/128, 142-143, 147-149, 169, 304, 316,
30/329, 340, 342-346, 353, 355, 394
See application file for complete search history.

(56) **References Cited**

U.S. PATENT DOCUMENTS

2,492,096	A *	12/1949	Juengst	30/344
D162,794	S *	4/1951	Derr	D8/95
D216,180	S *	11/1969	Kobayashi	D7/649
3,488,845	A *	1/1970	Tausendfreundt	30/355
5,081,770	A *	1/1992	Fierthaler	30/355
D407,267	S	3/1999	Juhlin et al.		
D407,268	S	3/1999	Juhlin et al.		
D421,875	S	3/2000	Sundberg		
D448,253	S *	9/2001	Staib et al.	D7/649
D455,937	S *	4/2002	Huebner	D7/649
D458,510	S *	6/2002	Haataja	D7/395
6,564,685	B1 *	5/2003	Beaton	83/609

6,625,890	B2 *	9/2003	Hufnagel et al.	30/344
D524,121	S *	7/2006	Loeb	D7/649
D539,082	S *	3/2007	Molayem	D7/393
D539,616	S *	4/2007	Taylor et al.	D7/649

OTHER PUBLICATIONS

One page advertisement featuring Knives From J.A. Henckles, Culinary Institute of America, Victorinox, Furi, Kyocera, and Sagetra; Kitchenware News and Housewares Review, Oct. 2006.
One page advertisement featuring Bodum Knife, publication and date unknown.

* cited by examiner

Primary Examiner—Janice E. Seeger

Assistant Examiner—Ricky Pham

(74) *Attorney, Agent, or Firm*—Harter Secrest & Emery, LLP; Michael J. Didas, Esq.; Brian B. Shaw, Esq.

(57) **CLAIM**

We claim the ornamental design for the knife, as shown and described.

DESCRIPTION

FIG. 1 is a perspective view of a knife showing the present design;

FIG. 2 is a right elevational view of the knife of FIG. 1, wherein the left side elevational view is a mirror image thereof;

FIG. 3 is a top plan view of the knife of FIG. 1;

FIG. 4 is a bottom plan view of the knife of FIG. 1;

FIG. 5 is an enlarged front elevational view of the knife of FIG. 1; and,

FIG. 6 is an enlarged rear elevational view of the knife of FIG. 1.

The broken lines shown in the drawings are for illustrative purposes only and form no part of the claimed design.

1 Claim, 5 Drawing Sheets

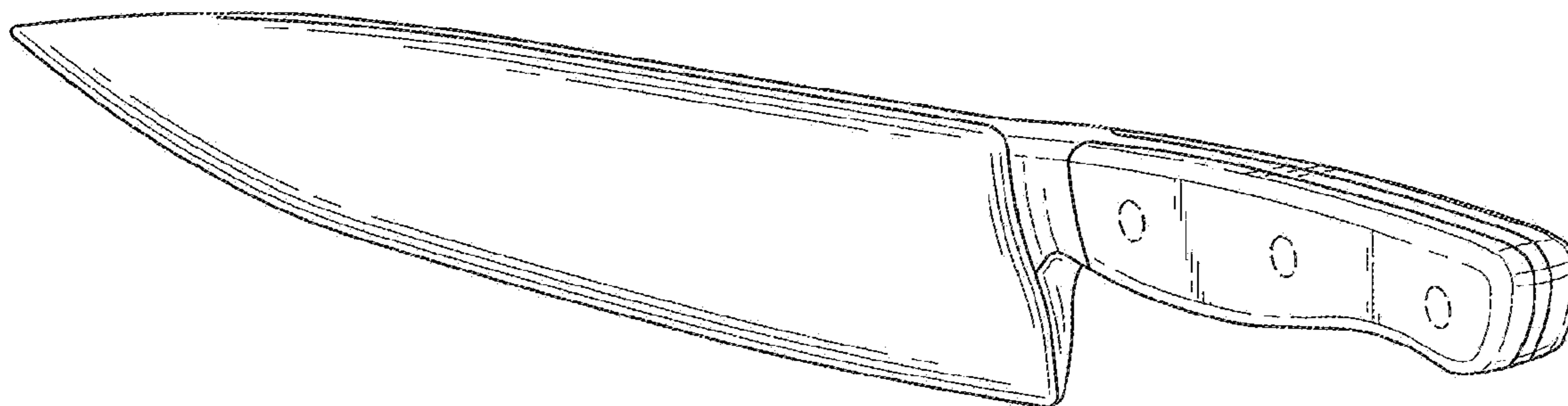


FIG. 1

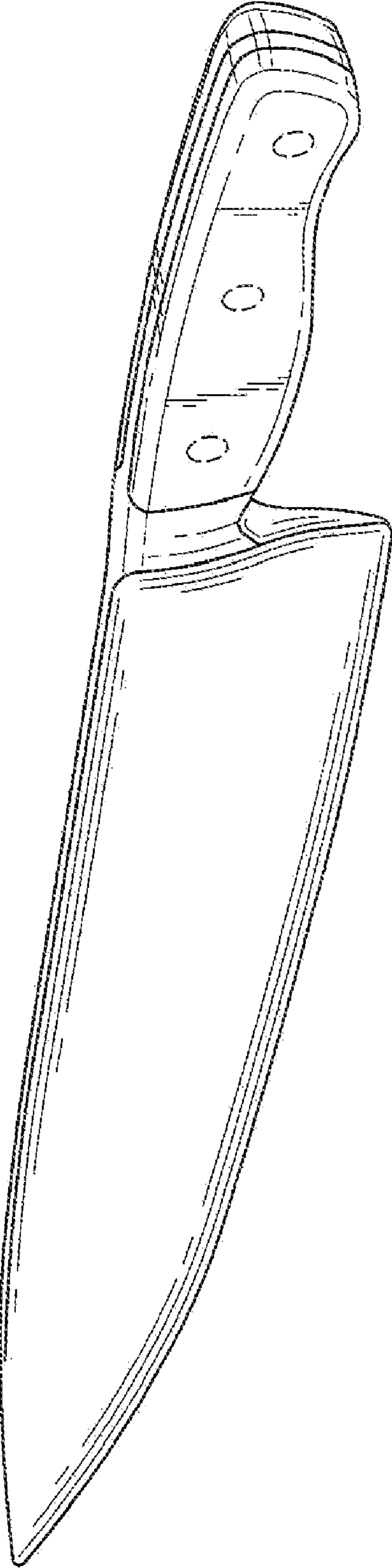


FIG. 2

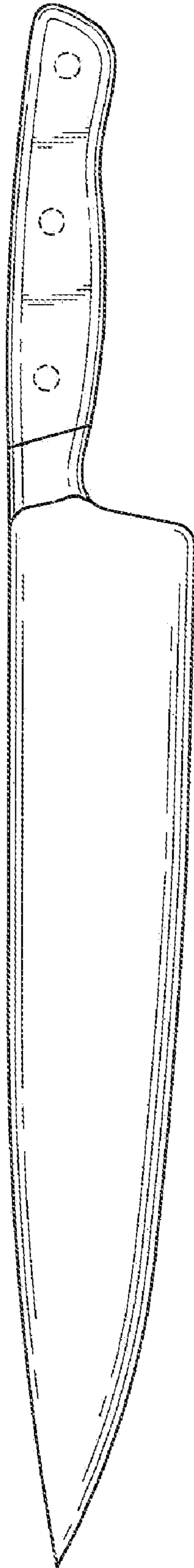


FIG. 3

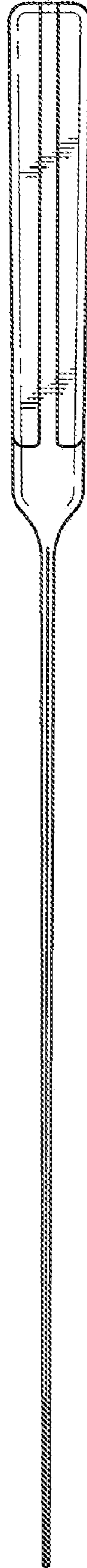
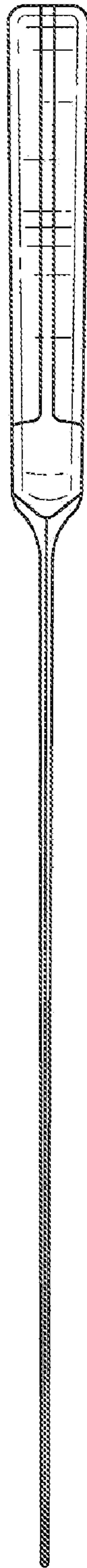


FIG. 4



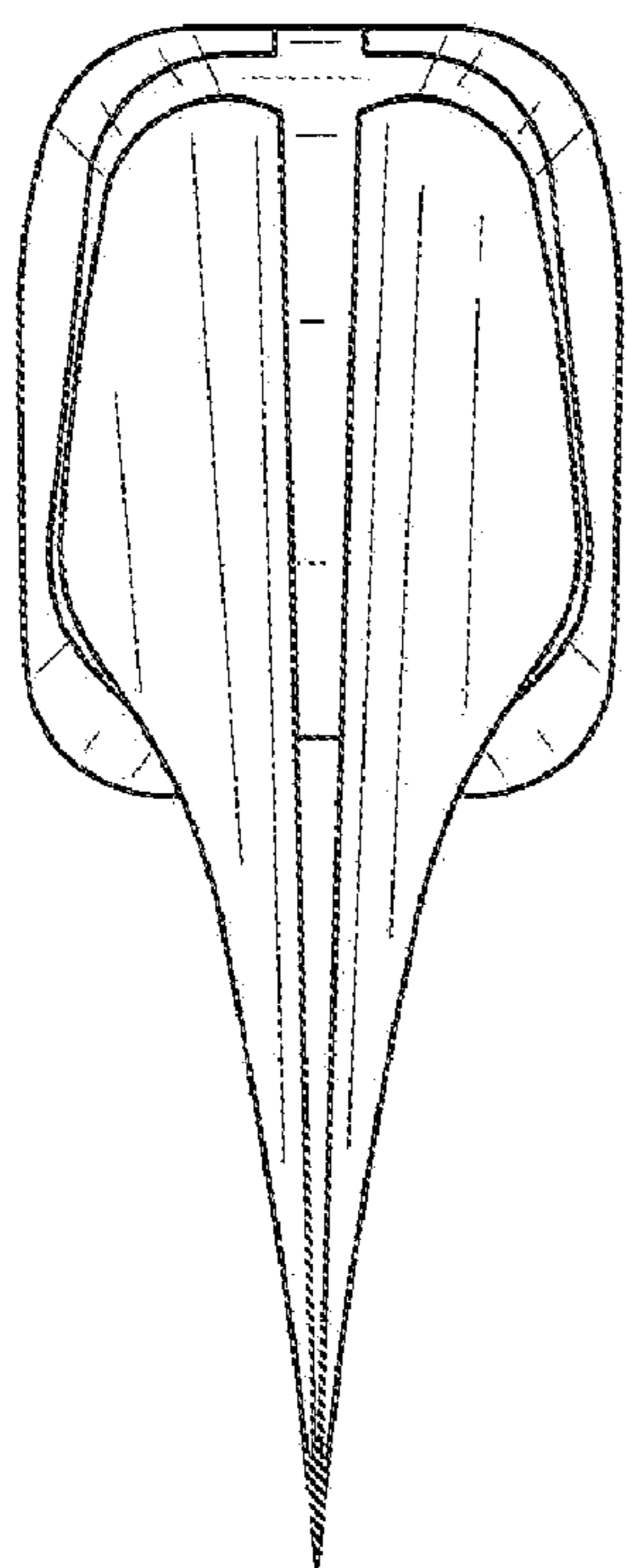


FIG. 5

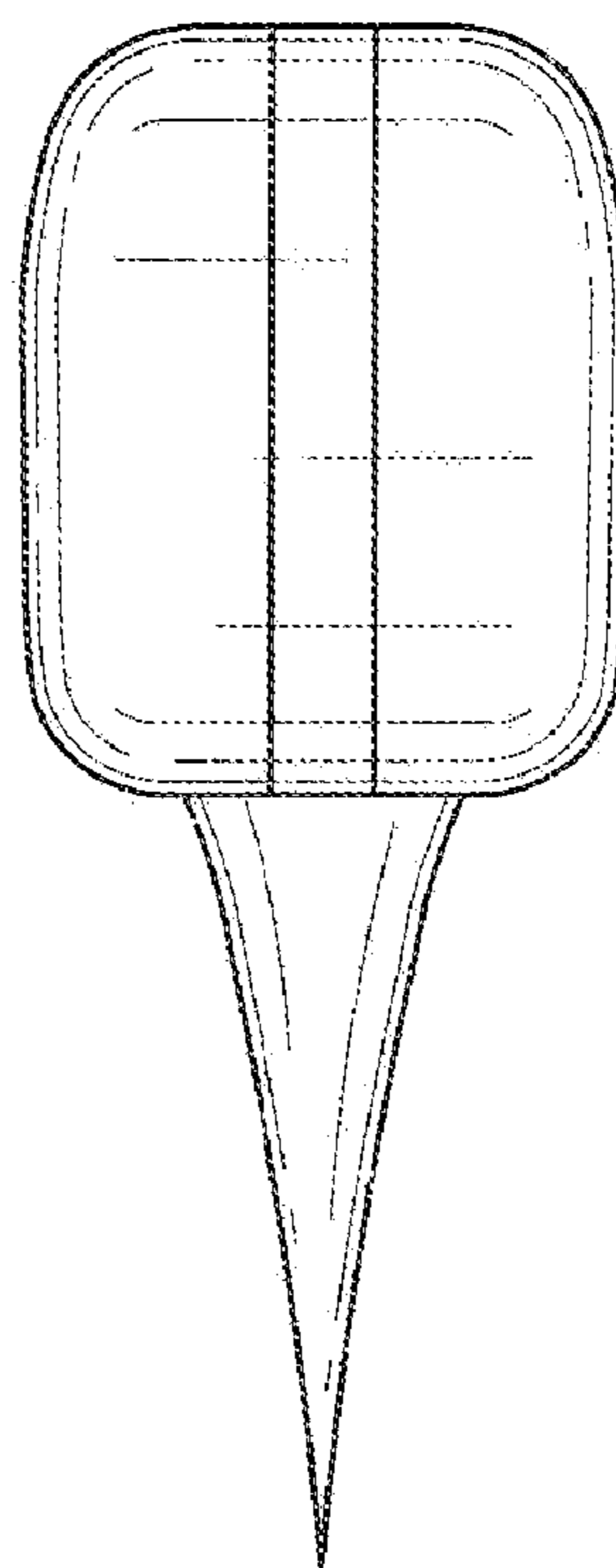


FIG. 6