



US00D553191S

(12) **United States Design Patent**
Qiu

(10) **Patent No.:** **US D553,191 S**

(45) **Date of Patent:** **** Oct. 16, 2007**

(54) **PEN**

D526,683 S * 8/2006 Qiu D19/57
D534,586 S * 1/2007 Togawa D19/50

(75) Inventor: **Zhiming Qiu**, Ningbo (CN)

OTHER PUBLICATIONS

(73) Assignee: **Beifa Group Co., Ltd.**, Ningbo (CN)

Qiu, Z., et al., U.S. Appl. No. 29/249,770, filed Oct. 20, 2006.
Qiu, Z., et al., U.S. Appl. No. 29/249,935, filed Oct. 26, 2006.
Qiu, Z., et al., U.S. Appl. No. 29/249,936, filed Oct. 26, 2006.
Qiu, Z., et al., U.S. Appl. No. 29/255,363, filed Mar. 7, 2006.
Qiu, Z., U.S. Appl. No. 29/256,626, filed Mar. 22, 2006.
Qiu, Z., et al., U.S. Appl. No. 29/275,048, filed Dec. 11, 2006.

(**) **Term:** **14 Years**

* cited by examiner

(21) Appl. No.: **29/256,629**

(22) Filed: **Mar. 22, 2006**

Primary Examiner—Elizabeth A. Albert

(30) **Foreign Application Priority Data**

Sep. 22, 2005 (CN) 2005 3 0129672

(74) *Attorney, Agent, or Firm*—Christensen O'Connor Johnson Kindness PLLC

(51) **LOC (8) Cl.** **19-06**

(52) **U.S. Cl.** **D19/50**

(58) **Field of Classification Search** D19/35,
D19/36, 41–51; 24/11 R, 11 F, 11 P; 401/52,
401/99, 100, 104, 105, 106, 107, 108, 109,
401/192, 195, 196

(57) **CLAIM**

See application file for complete search history.

The ornamental design for a pen, as shown and described.

DESCRIPTION

(56) **References Cited**

U.S. PATENT DOCUMENTS

D254,912 S	5/1980	Ito	
D321,009 S	10/1991	Yubisui	
D358,844 S	5/1995	Ito	
D426,572 S	6/2000	Salemme	
D459,393 S	6/2002	Verhaeghe	
D463,491 S *	9/2002	Hwang	D19/48
D472,271 S	3/2003	Middleton et al.	
D482,724 S *	11/2003	Nishida	D19/43
D483,066 S	12/2003	Takanashi	
D484,537 S	12/2003	Arita et al.	
D487,772 S *	3/2004	Lin	D19/47
D496,399 S	9/2004	Hoffmann	
D501,881 S *	2/2005	Shimizu	D19/43
D507,299 S *	7/2005	Qiu	D19/43
D510,598 S	10/2005	Qiu	
D510,599 S *	10/2005	Shibata	D19/57

FIG. 1 is a front left perspective view of a pen showing my new design;

FIG. 2 is a left side elevational view thereof;

FIG. 3 is a bottom plan view thereof;

FIG. 4 is a front elevational view thereof;

FIG. 5 is a right side elevational view thereof;

FIG. 6 is a top plan view thereof;

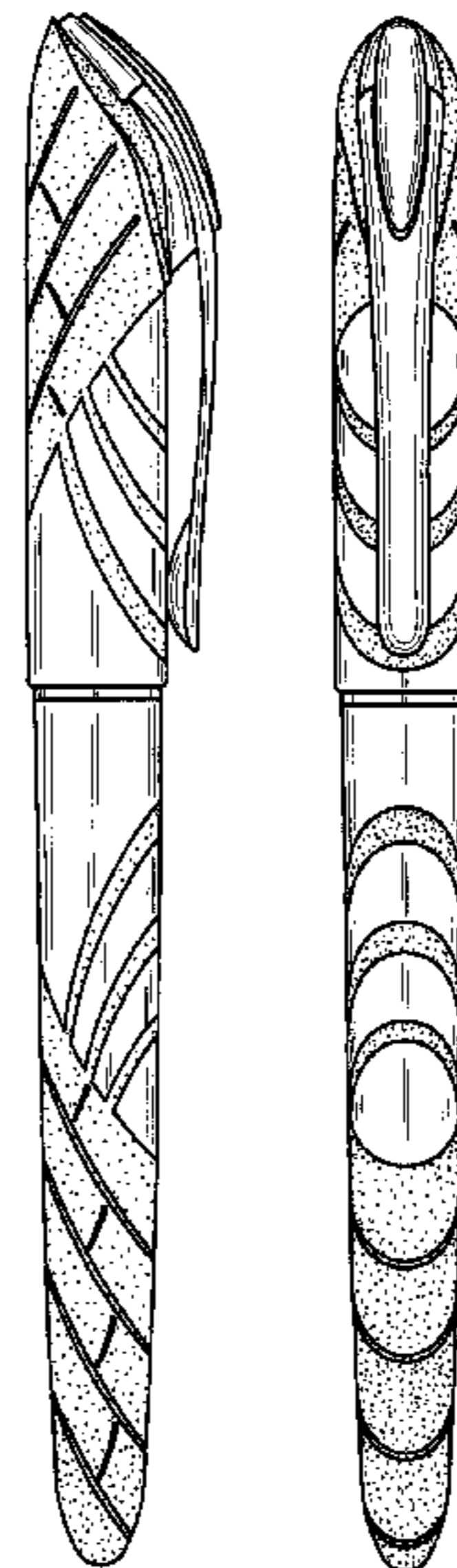
FIG. 7 is a rear elevational view thereof;

FIG. 8 is an exploded rear right perspective view of the pen shown in FIG. 1; and,

FIG. 9 is a right side elevational view of the pen shown in FIG. 1, with the pen cap removed and placed on the opposite end of the pen.

The stippled shading represents a texture on the surface of the pen.

1 Claim, 4 Drawing Sheets



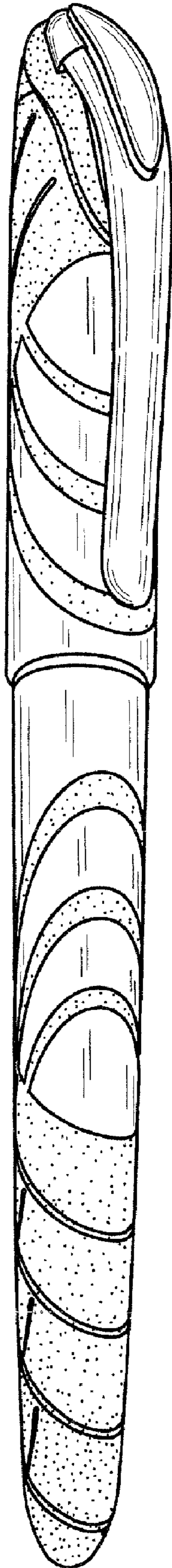


Fig. 1.

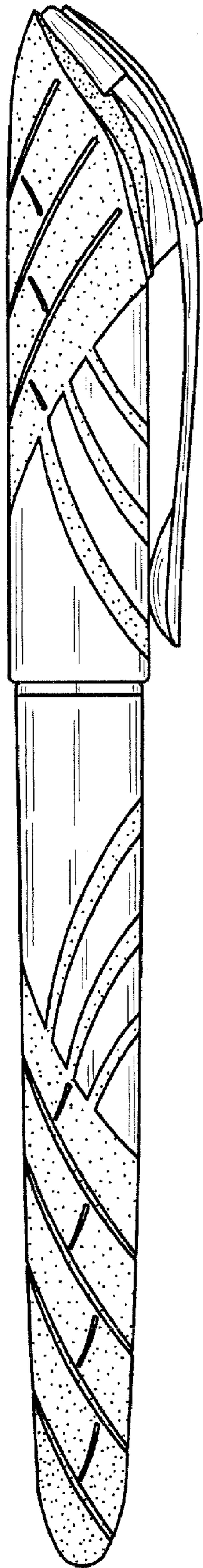


Fig. 2.

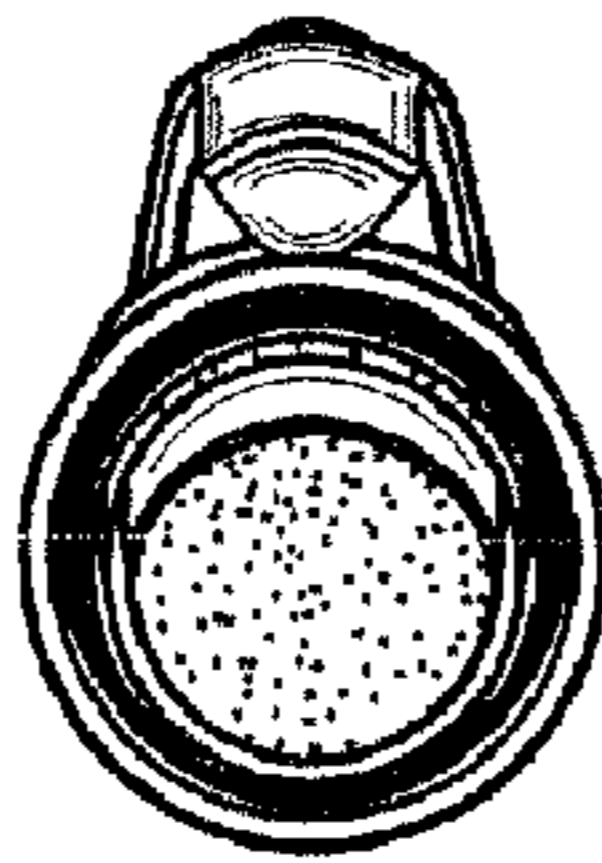


Fig. 3.

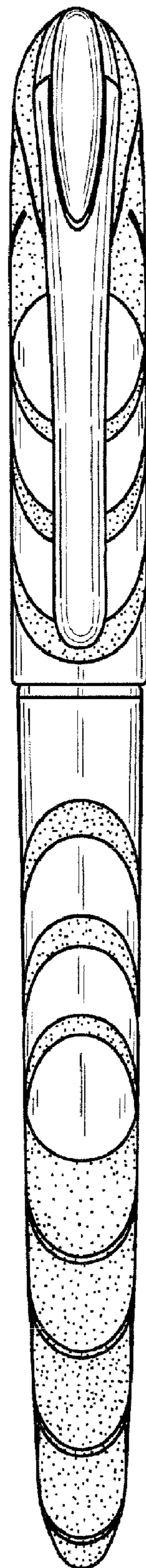


Fig. 4.

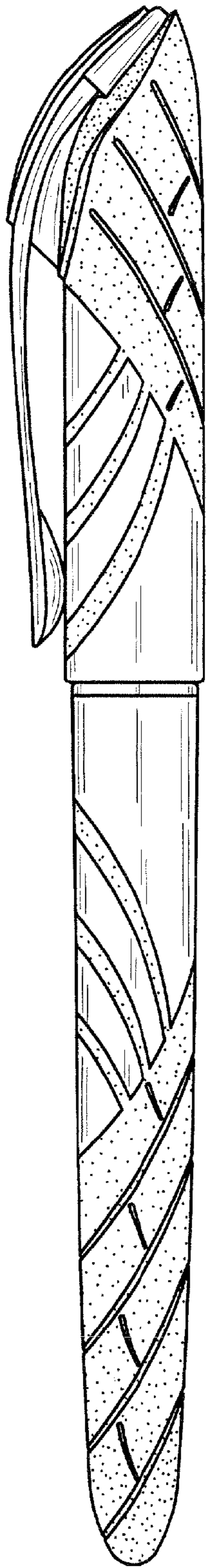


Fig. 5.

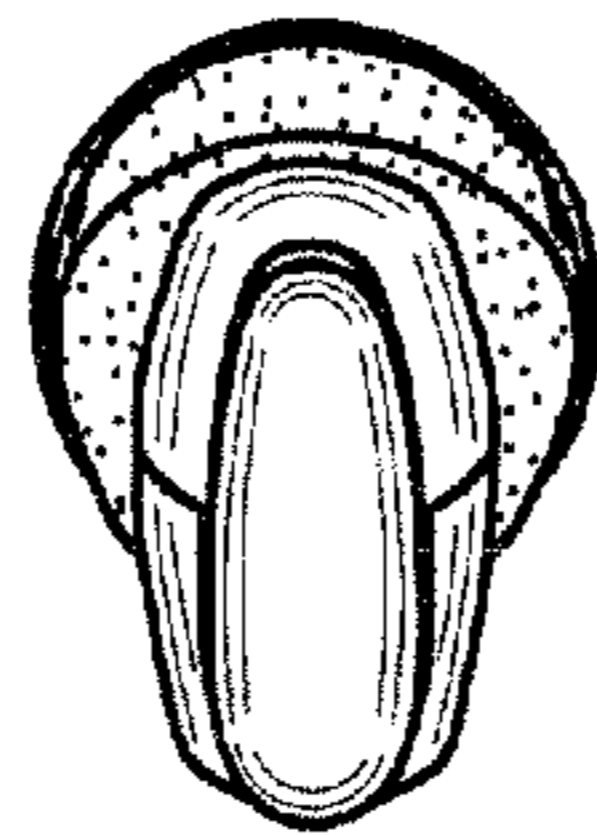


Fig. 6.

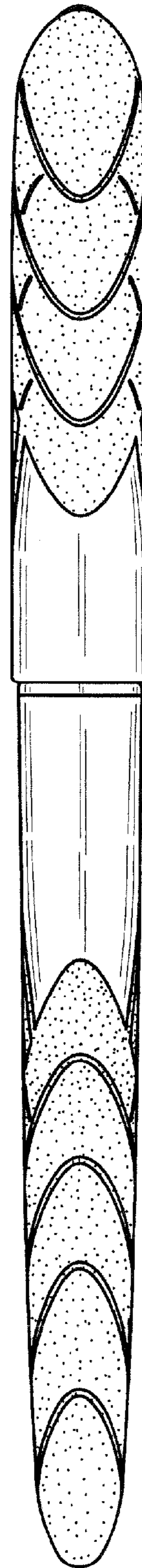


Fig. 7.

Fig. 8.

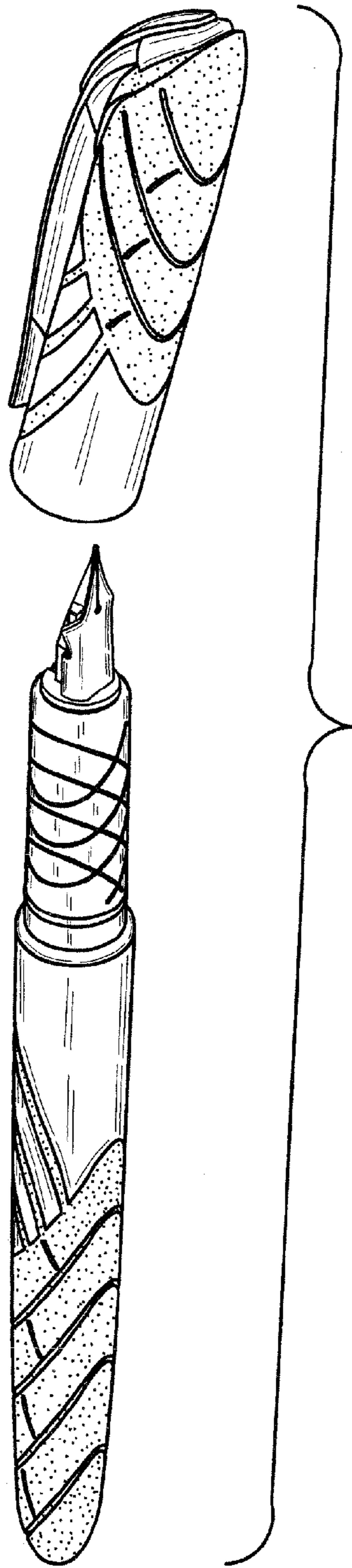
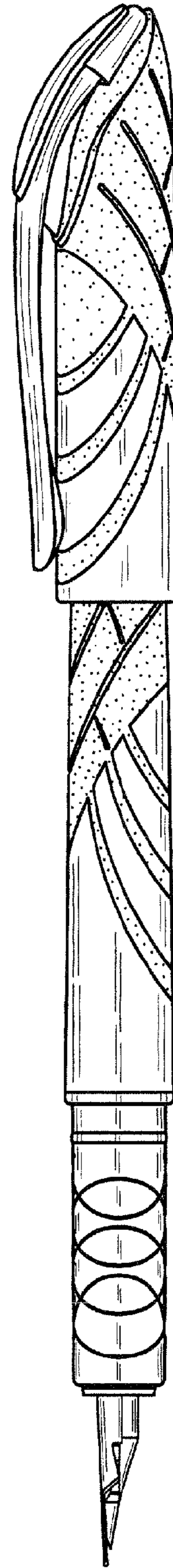


Fig. 9.



UNITED STATES PATENT AND TRADEMARK OFFICE
CERTIFICATE OF CORRECTION

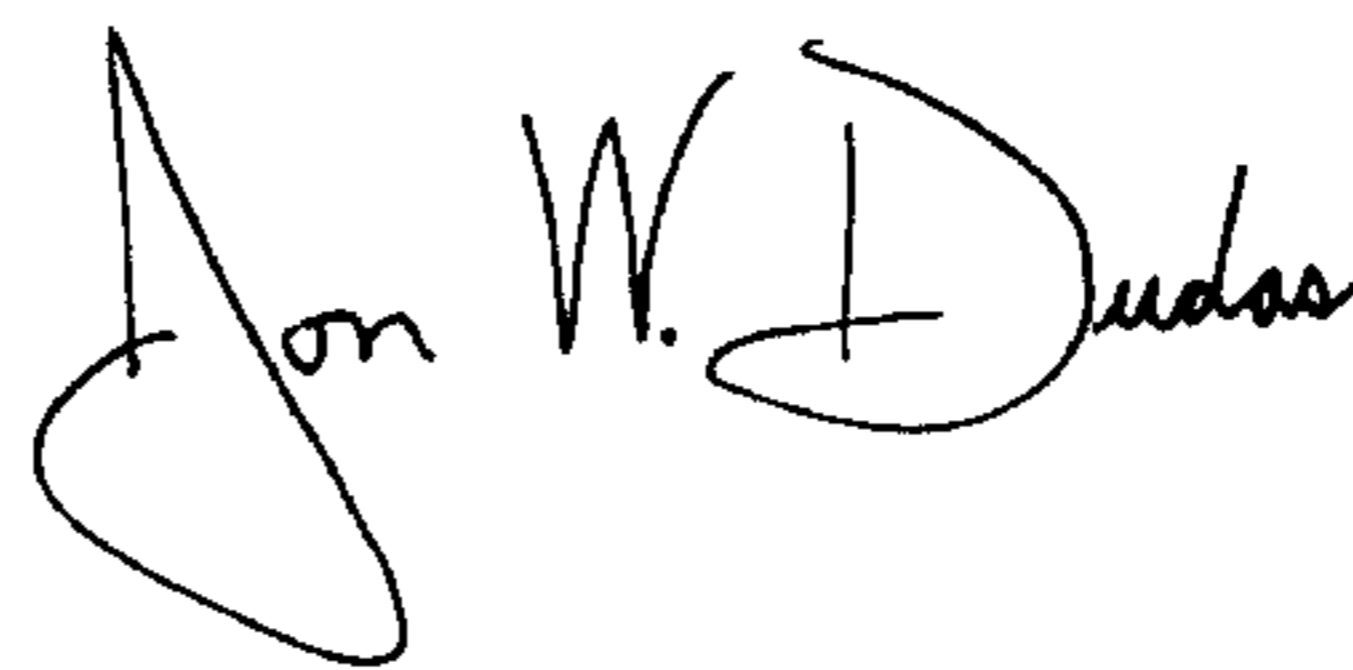
PATENT NO. : Des. 553,191 S
APPLICATION NO. : 29/256629
DATED : October 16, 2007
INVENTOR(S) : Z. Qiu

Page 1 of 1

It is certified that error appears in the above-identified patent and that said Letters Patent is hereby corrected as shown below:

<u>COLUMN</u>	<u>LINE</u>	<u>ERROR</u>
Item (30) Pg. 1, col. 1	Foreign Appln. Priority Data	“2005 3 0129672” should read --200530129672.4--

Signed and Sealed this
Fifteenth Day of July, 2008



JON W. DUDAS
Director of the United States Patent and Trademark Office