



US00D552437S

(12) **United States Design Patent**
Hsieh

(10) **Patent No.:** **US D552,437 S**

(45) **Date of Patent:** **** Oct. 9, 2007**

(54) **SPANNER**

2001/0027705 A1* 10/2001 Hsieh 81/119

* cited by examiner

(76) Inventor: **Chih-Ching Hsieh**, 235 Chung-Ho Box
8-24, Taipei (TW)

Primary Examiner—Raphael Barkai
Assistant Examiner—Randall H. Gholson

(**) Term: **14 Years**

(57) **CLAIM**

(21) Appl. No.: **29/262,055**

The ornamental design for a spanner, as shown and described.

(22) Filed: **Jun. 27, 2006**

(51) **LOC (8) Cl.** **08-05**

(52) **U.S. Cl.** **D8/27**

(58) **Field of Classification Search** D8/21-30;
81/60, 177.1, 177.85, 119, 121.1, 186, 124.3,
81/165-170, 110.1, 176.2, 124.6, 176.1, 176.15,
81/177.2; 219/75, 227, 229, 121.16, 121.18;
16/110.1

See application file for complete search history.

DESCRIPTION

FIG. 1 is a perspective view of a spanner showing my new design;

FIG. 2 is a front elevational view thereof;

FIG. 3 is a rear elevational view thereof;

FIG. 4 is a left side view thereof;

FIG. 5 is a right side view thereof;

FIG. 6 is a top plan view thereof; and

FIG. 7 is a bottom plan view thereof; and,

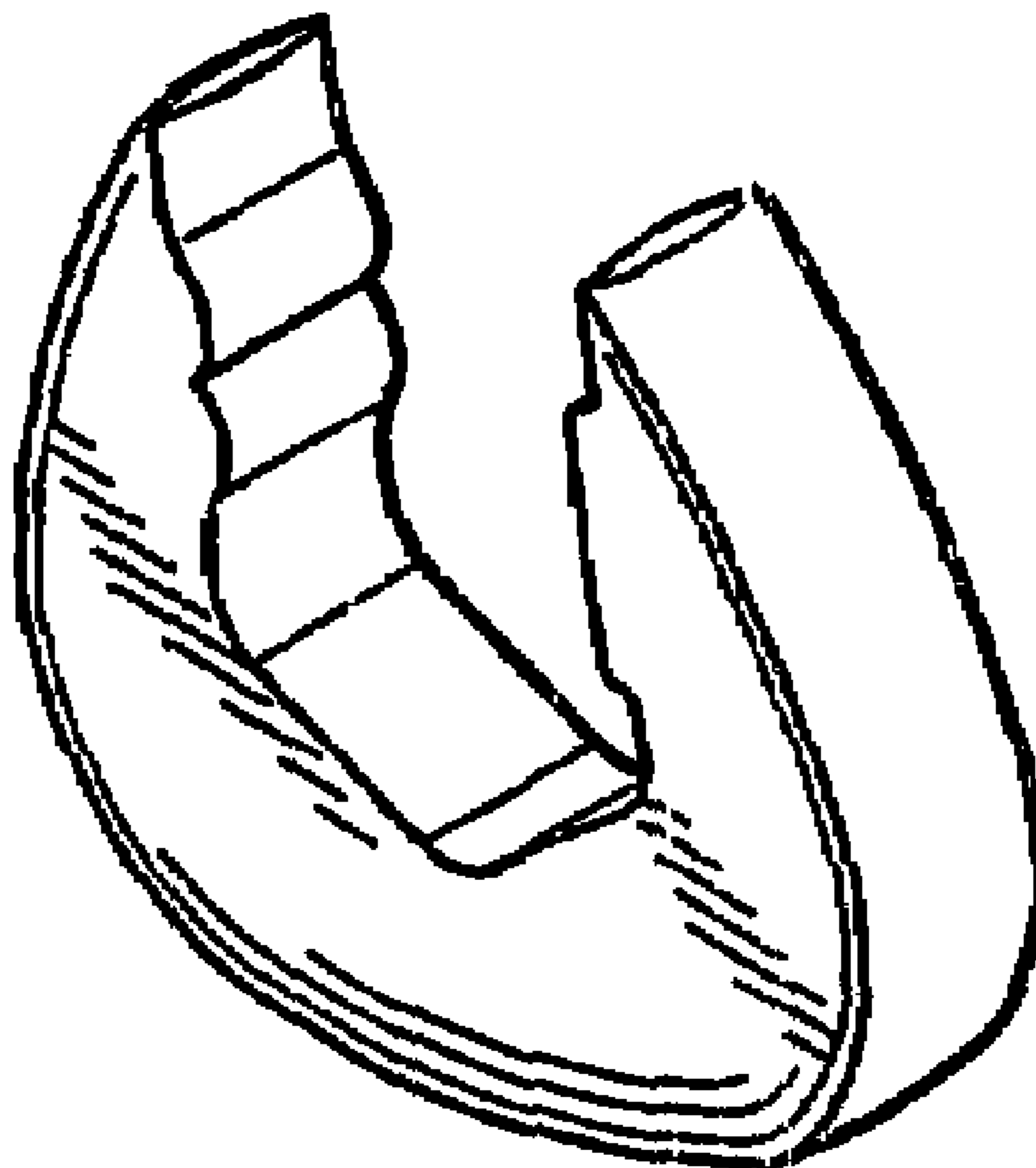
FIG. 8 shows one application of the present invention, the broken lines are for illustrative purposes and form no part of the claimed design.

(56) **References Cited**

U.S. PATENT DOCUMENTS

3,620,107	A *	11/1971	Evans	D8/28
5,953,968	A *	9/1999	Macor	81/119
D427,866	S *	7/2000	Chabot	D8/28
6,082,228	A *	7/2000	Macor	81/119
6,158,309	A *	12/2000	Baker	81/119

1 Claim, 5 Drawing Sheets



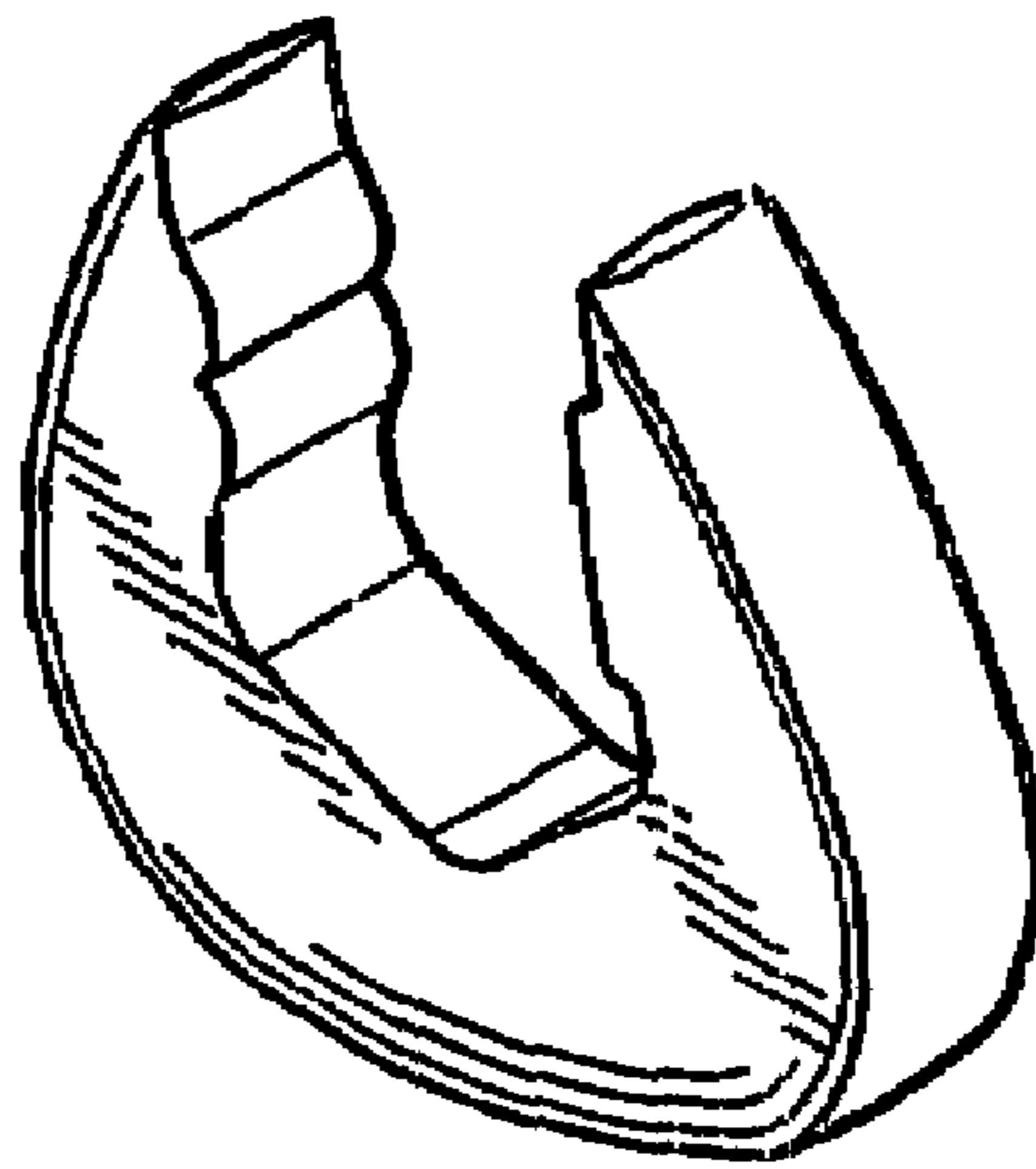


FIG. 1




FIG. 2




FIG. 3



FIG. 4



FIG. 5



FIG. 6




FIG. 7




FIG. 8